LEGISLATIVE COUNCIL MEETING April 21, 2022 – 9:00am

Hyatt Regency Aurora-Denver Conference Center 13200 East 14th Place Aurora, CO 80011

AGENDA

* * * * * * * * * *

ROLL CALL

1.0* APPROVAL OF MINUTES

1.1 Approval of Legislative Council Minutes of May 5, 2021

2.0 <u>REPORTS</u>

- 2.1 President's Update (Luke DeWolfe)
 - a. Meeting Orientation
- 2.2 Commissioner's Update (Rhonda Blanford-Green)
- 2.3 Legal Update
- **2.4** Treasurer's Update(Rhonda Blanford-Green)

(Alex Halpern)

(Sarah Vernon-Brunner)

- a.* Preliminary Budget Report
- 3.0* <u>ACTION ITEMS</u> Proposed Amendments to the Constitution and Bylaws
 - 3.1 <u>Constitutional Proposals:</u> (requires 2/3 vote for approval)

CON 1 – Two Legislative Council Meetings	(Board of Directors)
CON 2 – Two Meetings of the Legislative Council	(4A/5A Jeffco League, Mile High)
CON 3 – Rural Alliance/Legislative Council Member	(LPAA, YWKC, North Central)
CON 4 – Rural Alliance/Board of Directors Position	(LPAA, YWKC, North Central)
CON 5 – Rural Alliance/Advisory Member	(LPAA, YWKC, North Central)
CON 6 – CHSCA Committee Members	(Board of Directors)

3.2 <u>Administrative Proposals:</u> (requires majority vote for approval unless otherwise noted)

ADM 1 – Senior Students Enrollment in College Courses	(Board of Directors)
ADM 2 – Coach/Sponsor Registration	(Board of Directors)
ADM 3 – Fall Regain Dates	(Board of Directors)

4.0

5.0*

		ADM 4 – Winter & Spring Regain Dates	(CSML South)
		ADM 5 – Transfer/50% of Sport Season	(Denver, Foothills)
		ADM 6 – Transfer/Athletic Motivated/Burden of Proof	(Board of Directors)
		ADM 7 – Sport Specific Specialized Training	(Board of Directors)
		ADM 8 – Name, Image & Likeness	(Board of Directors)
		ADM 9 – Sunday Contact	(4A/5A Jeffco League)
	3.3	Athletic Proposals: (requires majority vote for approval unless otherwise no	oted)
		ATH 1 – Basketball Rosters	(Board of Directors)
		ATH 2 – Skiing	(Board of Directors)
		ATH 3 – Spirit Season	(Board of Directors)
		ATH 4 – Tennis	(Pikes Peak)
		ATH 5 – Boys' Volleyball	(Board of Directors)
	3.4	Activity Proposals: (requires majority vote for approval, unless otherwise n	loted)
		ACT 1 – Esports	(Board of Directors)
		ACT 2 – Student Leadership	(Board of Directors)
	3.5	Policy Proposals:	
		None at this time	
	REC	OGNITION/AWARDS	
÷	<u>ACT</u>	I <u>ON ITEMS</u> – Committee Reports	
	5.1	Administrative Committee Reports: (requires majority vote for approv	val)
		CR 1 – Budget Report CR 2 – CLOC (amendments require 2/3 vote) CR 3 – Coaching Education Registration Advisory (CERAC) CR 4 – Equity CR 5 – Esports CR 6 - Officials' Fees CR 7 – Sportsmanship CR 8 – Sports Medicine Advisory Committee (SMAC) CR 9 – Tournament & Playoff Finance	(Curt Wilson) (Clay Abla) (Jesse Shawcroft) (Derek Cheney) (Shawn Collins) (Mike Book) (Harrison Chisom) (Kevin Clark) (David Walck)

5.2 <u>Activity Committee Reports:</u> (requires majority vote for approval)

		CR 10 – Music	(Kevin Beaber)
		CR 11 – Speech	(Ashley McCulloch)
		CR 12 – Student Leadership	(Alice Stoneback)
	5.3	Athletic Committee Reports: (requires majority vote for approval)	
		CR 13 – Baseball	(Aaron Riessen)
		CR 14 – Basketball	(Sean O'Donnell)
		CR a – Amend Report – Remove 6A Classification	(Jeffco)
		CR 15 – Cross Country	(Richie Madrid)
		CR 16 – Field Hockey	(Lance McCorkle)
		CR 17 – Football	(Chris Noll)
		CR 18 – Golf	(Chad Eisentrager)
		CR 19 – Gymnastics	(Lisa Sparrow)
		CR 20 – Ice Hockey	(Larry Bull)
		CR 21 – Boys' Lacrosse	(Mike Jacobsma)
		CR 22 – Girls' Lacrosse	(Richard Judd)
		CR 23 – Skiing	(Luke DeWolfe)
		CR 24 – Soccer	(Dan Knab)
		CR 25 – Softball	(Steve Longwell)
		CR 26 – Spirit	(Chris Stine)
		CR 27 – Swimming and Diving	(Scott Cohen)
		CR 28 – Tennis	(Kris Roberts)
		CR 29 – Track & Field	(Christina Miner)
		CR 30 – Unified Bowling	(Chris Enzminger)
		CR 31 – Volleyball	(Matt Heckel)
		CR 32 – Wrestling	(Travis Stinar)
		0	
6.0	BOA	RD OF DIRECTORS	
	6.1	Outgoing Board Members	
		Don Steiner (District 8)	
		Caleb Coats (District 5)	
	6.2*	Nomination and Approval of New Board Members Elizabeth Jameson, Principal, Aguilar High School (District 8) Abrams Ziemer, Athletic Director, Faith Christian (District 5)	(Luke DeWolfe)

7.0* <u>ADJOURNMENT</u>

(Luke DeWolfe)

LEGISLATIVE COUNCIL MEETING Virtual Zoom Meeting May 5, 2021

MINUTES

* * * * * * * * * *

ROLL CALL

Associate Commissioner Tom Robinson called roll. Absent Paul Pitton and John Haefeli.

1.0 APPROVAL OF MINUTES

1.1 Approval of Legislative Council Minutes of May 29, 2020

Motion was made by Greg Jones, seconded by Mike Prusinowski. Motion passed.

2.0 <u>REPORTS</u>

2.1 President's Update

President Troy Baker welcomed all and shared his thoughts on the past 14 months. He spoke about the challenges everyone faced and asked everyone to live their purpose.

2.2 Commissioner's Update

Commissioner Blanford Green thanked Brad Cochi for his hard work creating polls and disseminating information to the membership for this meeting. She shared her thoughts and take-aways from the past year. She thanked the Board of Directors, CHSAA staff, administrators from across the state, officials, volunteers, which allowed us to reach our goal of resuming activities and athletics for kids across the state.

2.3 Legal Update

Alex Halpern, CHSAA Legal Counsel, updated the membership on the Harris legal case.

- 2.4 Treasurer's Update
 - a. Preliminary Budget Report

Commissioner Blanford Green spoke about the challenges of COVID-19, with Executive and public health orders that limited capacity with spectators and ticket sales. The 2021-2022 has been designated as the Financial Recovery Rebound Year to adjust net financial impacts, revenue losses, increases and adjustments. Sarah Vernon-Brunner shared the proposed budget for the 2021-2022 fiscal year.

Motion made by President Troy Baker, seconded by LeRoy Lopez. Motion passed to approve the proposed budget for 2021-2022 with final approval by the Board in August.

b. rSchool Today Digital Platform

Assistant Commissioner Bethany Brookens updated the membership on the rSchool platform. She answered questions that the membership had regarding upcoming launch dates.

3.0 <u>ACTION ITEMS</u> – Proposed Amendments to the Constitution and Bylaws

Parliamentarian Bert Borgmann explained the processes, voting procedures and directions of the Legislative Council.

3.1 <u>Constitutional Proposals</u>

CON 1 - Board of Director Membership

The motion seconded by Robert Bentley. No discussion. 70 people voted, 62 in favor and 8 opposed. Motion passed.

CON 2 - Board of Directors Presidency Succession

The motion seconded by Gregg Hawkins. No discussion. 70 people voted, 87% in favor, 11% opposed and 1% abstained. Motion passed.

CON 3 - Board of Directors Communication

The motion seconded by Scott Manchester. 70 people voted, 99% in favor, 1% opposed. Motion passed.

3.2 Administrative Proposals

ADM 1 - Restricted Varsity Eligibility

The motion seconded by LeRoy Lopez. No discussion. 71 people voted, 96% in favor, 4% opposed. Motion passed.

ADM 2 - Officials' Pay During Scrimmages

The motion seconded by Jason Wilkins. Michael Hawkes offered clarification of the amendment. Officials may be paid but not required, giving schools the choice. Larry Bull spoke about equity issues as some schools can afford to pay while others may not, which may have officials taking jobs which they will get paid for over jobs not receiving payment. Paul Cain shared that the TP & F report states that Officials "shall be paid". Michael Hawkes clarified that the TP & F report will be updated with the word "may" instead of "shall"

70 people voted, 97% in favor, 3% opposed. Motion passed.

ADM 3 Additional Foundation Game

The motion seconded by Michael Dischner. Steve Shelton spoke about creating flexibility in this area as Boulder schools are not allowed to participate in Foundation Games due to equity and Title IX issues. He feels that the verbiage (adding "scrimmage") should be changed to allow flexibility. Parliamentarian Borgmann clarified that the proposal must be voted upon in the manner in which it was written. Commissioner Blanford Green spoke on equity and flexibility within leagues and school districts and the foundation games can be distributed across all sports.

72 people voted, 74% in favor, 25% opposed and 1% abstained. Motion passed.

3.3 Athletic Proposals

None at this time

3.4 Activity Proposals

ACT 1 - Sanctioning of Esports

Motion seconded by Robert Bentley. No discussion. 72 people voted, 97% in favor, 3% opposed. Motion passed.

ACT 2 Speech & Debate Clarification

Motion seconded by Craig Bailey. No discussion. 100% in favor. Motion passed.

3.5 Policy Proposals

None at this time

4.0 <u>ACTION ITEMS</u> – Committee Reports

4.1 Administrative Committee Reports

CR1-Budget Report

Committee Chair Jim Thyfault presented the committee's report and the major changes. Seconded by Gregg Jones. No discussion. 73 people voted, 96% in favor, 4% opposed. Motion passed and report approved.

CR 2 – CLOC

Committee Chair Randy Holmen thanked the Committee for their hard work. He reviewed that the CLOC based their decisions on the enrollment numbers from 2019 and the process that the CLOC uses for classification and major changes. He welcomed the new schools: STEM Highlands Ranch, Vanguard Classical and Windsor Charter. He provided clarification on the addition of the speech classifications that were missed in the original report for three classifications of speech. He recognized the retiring committee members.

Motion seconded by Robert Framel. Discussion began by Ernie Derrera regarding Amendment 2f Longs Peak regarding removing the 8th classification of football from the committee report and remaining status quo. A "yes" vote would move the classification forward as written. Parliamentarian Borgmann clarified Mr. Derrera's request to vote upon Amendment 2f first as the result of this vote may make the other amendments null and void. Mr. Derrera made the motion, seconded by LeRoy Lopez. Jim Flanigan asked for further clarification.

The vote was taken on Amendment 2f with 7l people voting, 6l% in favor, 39% opposed. The football classification remains the same, seven classifications, and nullifies Amendments 2a, 2b, 2d and 2g.

Paul Cain was recognized from the floor and would like to make an amendment by removing Amendment 2c and seconded by LeRoy Lopez. Parliamentarian Borgmann clarified that as

this amendment came from the floor it will need a 2/3 majority vote to pass. He clarified that if this amendment passes we will remain at a five classification basketball system. Paul Cain requested a roll call vote. Commissioner Blanford Green shared that the Commissioners have the information on cut off points for classification and will send out if this amendment is passed, based upon 2019 enrollment numbers. Legislative Council had further discussions.

A virtual roll call vote was taken. The motion is to strike the 6th classification of basketball in Amendment 2c, remaining with five classifications of basketball. A "Yes" vote means that we remain at five classifications of basketball.

Kelly Presser – No	Shawn Palmer – No	Ryan Wehrman – No
Gary Page – No	Rodney Padilla – No	Travis Stinar – No
Shawn Graves – Yes	Daryl Abeyta - No	Nick Baker – No
Nathan Trice – No	Steve Shelton – Yes	Brandon Monson – Yes
Matt Heckel – Yes	Carey Christenson – Yes	Andy Parks – Yes
Craig Bailey – No	Marty Tonjes -Yes	Chris Murray – Yes
Lori Espinoza - Yes	Aaron Riesen – Yes	Mark Lowther – Yes
Will Temby – No	Mike Reigan – Yes	Elly Naill – Yes
Diane Chrisman – Yes	Mike Miller – No	Gregg Jones – No
Chris Fielder – Yes	Marcie Ham – Yes	Dave Curtis – Yes
Robert Framel – No	Mike Santarelli – Yes	Paul Cain – Yes
Larry Bull – Yes	Autumn Sereno – Yes	Chris Medina – No
Pat McCabe – Yes	Mike Hughes – Yes	Mike Prusinowski - Yes
Jason Wilkins – Yes	Joe Brown – Yes	Jeremy Kerns – No
Jim Roedel – No	Harry Waterman – Yes	Kyle Graff – Yes
Bob Bentley – No	Harrison Chisum – Yes	Klark Kindler – Yes
Scott Manchester – Yes	Michael Dischner – Yes	Jeremy McCormick – Yes
Kurt Slaughter – No	Jenny Smock – Yes	Greg Hawkins – Yes
Jamelle Austin – No	John Hill – No	Cori Kassib – Yes
Tom Brieske – Yes	Vicky Schleining – No	Bonnie Wallin-Kuntz – No
Jill Schrader – Yes	Steve Latuda – No	LeRoy Lopez - Yes
Jim Flanigan – Yes	Cameron Wright – Yes	Craig Denny – Yes
Karen Higel – Yes	Steve McCracken – No	
Larry Gile – Yes	Chad Eisentrager – No	
Ann Rice – Yes	Ben Peterson – Yes	
John Sullivan – No	Eric Johnson – No	

Vote result: 62% (45) Yes, 38% (28) No. The six classifications of basketball will remain in letter "*C*" of the Committee Report. It would have needed 49 "yes" to pass.

CR 2c - St. Mary's - 3A Classification - Girls' Basketball

Andy Parks seconded the motion. No discussion. Randy Holmen, CLOC Chair, stated that St. Mary's did not follow the appropriate procedure in asking for the Appeal during CLOC Appeals Committee meeting. Parliamentarian Bert Borgmann stated that since they did not go through the correct procedures, this amendment would need a 2/3 vote to pass.

No further discussion. Vote taken: 73 voted. 52 No, 8 Yes and 13 Abstained. Motion failed.

CR 2e - Highlands Ranch - Basketball Classification

Mike Hughes seconded. Randy Holmen clarified that Highlands Ranch did come to the

CLOC Appeal Committee meeting. No discussion.

Derek Chaney recognized Darren Withey, Principal of Highlands Ranch. Mr. Withey spoke about geographical location and issues that Highlands Ranch High School is addressing.

Vote taken: 73 voted: 86% No, 1% Yes and 12% abstained. Amendment failed.

Parliamentarian Bert Borgmann clarified what it means to approve an amended CLOC Committee report. The CLOC Committee report is submitted as recommendations to the Membership as a whole. The amendments that have come in and have been approved are now a part of that particular CLOC Committee Report. There is only one amendment approved, and that was the removal of 6A Football Classification from the report. He summarized that the final vote will be taken with the approved amendments, excluding the 6A football classification which was removed from the report.

Commissioner Blanford Green shared insights and conversations regarding 6A basketball and rural schools. It is important through Committee work that we continue to address geographical differences, transportation, reduction of enrollments and access to resources.

The vote to approve the CLOC Committee Report as amended was taken with 51 Yes, 21 No 1 abstained. Motion passed.

CR 3 - Coaching Education Registration Advisory (CERAC)

Chair Jesse Shawcroft thanked the committee and Assistant Commissioner Adam Bright for their work and moved to adopt the committee report as there were no major changes. LeRoy Lopez seconded. No discussion. Vote taken, with 72 people voting. 100% in favor. Motion passed.

CR 4 – Equity

Chair Derek Cheney thanked Assistant Commissioner Bethany Brookens for her leadership and the committee for their work. No major changes this year and moved to adopt the Equity report as submitted. Motion was seconded by a legislative council member but wasn't noted out loud. No discussion and the vote was taken with 72 people voting. 100% in favor. Motion passed.

CR 5 - Officials' Fees

Chair Mike Book thanked everyone and Associate Commissioner Tom Robinson for their hard work. He shared that there were no major changes and made the motion to adopt the Officials' Fees report as submitted. Gary Page seconded the motion. No discussion. Vote taken. 73 voted with 99% in favor, 1% opposed. Motion passed.

CR 6 – Sportsmanship

Chair Harrison Chisum thanked the committee for their work. No major changes made. He moved for the adoption of the Sportsmanship Committee Report and was seconded by Cori Kassib. No discussion. Vote taken with 73 voting. 100% in favor. Motion passed.

CR 7 - Sports Medicine Advisory Committee (SMAC)

Chair Larry Bull thanked the committee members, doctors that volunteered their time and Assistant Commissioner Jenn Roberts Uhlig and her assistant Lane Ververs for their work. No major changes but stressed the importance of having AED's available at all locations. Seconded by Legislative Council member. Vote taken, 72 people with 99% in favor, 1% opposed. Motion passed.

CR 8 – Tournament & Playoff Finance

David Walck, TP & F Committee Chair, thanked the committee, Sarah Vernon-Brunner, Assistant Commissioner Adam Bright and Sam Rogers. Reviewed major changes. He moved to adopt the report, seconded by Jim Roedel. Vote taken with 72 people voting. 100% in favor. Motion passed.

4.2 Activity Committee Reports

CR 9 - Music

Assistant Commissioner Bethany Brookens presented the Music Committee report. No major changes. She made the motion to adopt the Music Committee report and was seconded by Greg Hawkins. No discussion. Vote taken with 69 people voting. 100% in favor. Motion passed.

CR 10 – Speech

Chairman Christine Jones thanked the committee, Assistant Commissioner Bethany Brookens and Sandra Williamson. She reviewed the major changes and made the motion to adopt the Speech Committee Report. It was seconded by Greg Hawkins. No discussion. Vote taken with 71 people voting. 100% in favor. Motion passed.

CR 11 - Student Leadership

Assistant Commissioner Justin Saylor shared the Student Leadership Committee report. He thanked the committee, chair Rashaan Davis and his assistant Whitney Cave. No major changes. He moved for the adoption of the committee report. Seconded by Chris Medina. Vote taken with 70 people voting. 100% in favor. Motion passed.

4.3 Athletic Committee Reports

CR 12 – Baseball

David Schuessler thanked the committee for their work and Bert Borgmann for his many years of service. No major changes. He made the motion to adopt the Baseball Committee Report, seconded by Cori Kassib. No discussion. The vote taken with 67 people voting. 100% in favor. Motion passed.

CR 13 – Basketball

Bert Borgmann presented the report for the Basketball Committee. He thanked the committee and Chair Sean O'Donnell. He made the motion to adopt the Basketball Committee Report, seconded by Will Temby. Discussion followed regarding seating criteria and MaxPreps. The vote was taken with 71 people voting. 100% in favor. Motion passed.

CR 14 - Cross Country

Richie Madrid thanked the committee, Assistant Commissioner Jenn Roberts-Uhlig and Lane Ververs. No major changes. He moved for the adoption of the Cross Country Report, seconded by Mike Prusinowski. No discussion. Vote was taken with 68 people voting. 100% in favor. Motion passed.

CR 15 - Field Hockey

Assistant Commissioner Justin Saylor presented the Field Hockey Report. No major changes. He moved to adopt the report as submitted, seconded by Cori Kassib. Vote taken with 71 people voting. 97% in favor and 3% abstained. Motion passed.

CR 16 – Football

Chris Noll thanked Assistant Commissioner Adam Bright, Sam Rogers and the committee. He reviewed the major changes. He thanked Friends of Football.

He moved to adopt the Football Committee Report with a second from Greg Jones. Parliamentarian Bert Borgmann spoke that the 24-teams qualifying format was an increase from previous years, and per bylaw, needed approval by the Board of Directors prior to being forwarded to the Legislative Council. The Board of Directors approved to bring to the Legislative Council body.

CR 16a – Football – Longs Peak

Ernie Derrera was recognized to speak on Amendment 16a. He confirmed with the Parliamentarian that item *C* in the major changes had been removed from the Football Report during the CLOC report. He presented the Longs Peak amendment, striking item D from the Football Committee Report, thus eliminating the 24 team brackets for football playoffs, returning to 16 team brackets. The amendment was seconded by Jeremy McCormack. Chris Noll clarified the reasoning behind item D in the report.

President Baker recognized Jason Wilkins. Jason asked for clarification regarding number and when this would be put in place. It was confirmed that it would begin in 2022-2023. Jason spoke about his concerns that most 5A schools would not approve of the changes in D. Jim Flanigan was recognized and asked about not having 6A football and if this change (D) is still needed as 6A football wasn't passed. Ernie Derrera explained the reasoning behind this and that it is still pertinent even with 6A being voted down.

Chris Noll explained that because they were shrinking the classes in the proposal it made sense to reduce the number of the brackets. Larry Bull was recognized and spoke about the possibility of this being voted upon by classification. Can this be amended to leave 5A as is, thus striking D from the Football Committee Report. Bert Borgmann reminded the Council that the Amendment needed to be voted upon or pulled from the Committee Report.

Mike Hughes spoke to clarify that the amendment is targeted for 1A-3A where travel may be a component. Mike Miller, High Plains League, 6-Man Association President. This amendment is looked at differently by each classification. If this

Legislative Council Minutes May 5, 2021 Page 8

fails, could this be re-looked at by the Football Committee by classification and still be put in place for the 2022-2023. This was confirmed.

Steve McCracken spoke about 6-man and the 24-team bracket. He moved to amend the Amendment by striking 6-man from the 24-team playoff bracket. This will require a 2/3 vote as this came from the floor. Jason Wilkins seconded. Further discussion on what will be amended and the procedure involved. Mike Hughes asked Longs Peak to pull this amendment which then can be reviewed by the football committee in December. Joe Brown spoke about the purpose of the Amendment and that it was to only affect 6-man, 8-man, 1A-3A.

Steve McCracken withdrew the motion to amend the amendment and encouraged the Football Committee to review the number of playoff teams for the next cycle. Jason Wilkins removed his second. As Jeremy McCormack seconded the original Amendment, he then withdrew his second.

Additional clarification about the Amendment and next steps. Ernie Derrera asked for a caucus to review the Amendment with his league.

Commissioner Blanford Green recommended that Assistant Commissioner Adam Bright and Committee Chair Chris Noll, revise the report with league changes for approval by the Legislative Council for the 2022-2024 cycle.

Ernie shared that the Longs Peak will pull this amendment and let the Football Committee review.

Greg Hawkins was recognized and the Western Slope League proposed deleting items D, E, F & G from the Football Committee report. This was seconded by Larry Bull. Vote was taken, with 68 people voting, 91% in favor, 9% opposed. Motion passed. Items D, E, F & G have been removed from the Committee Report.

Assistant Commissioner Adam Bright reviewed Summer Camp criteria/update after the pandemic year.

The vote to approve the Football Committee report as amended was taken, with 67 people voting. 100% in favor. Motion passed.

CR 17 - Golf

Chad Eisentrager thanked the Committee and highlighted the major changes. He made the motion to adopt the Golf Committee Report and it was seconded by Cori Kassib. No discussion. Vote taken, with 66 people voting. 100% in favor. Motion passed.

CR 18 - Gymnastics

Lisa Sparrow thanked the Gymnastics Committee and CHSAA staff for their work. She made the motion to adopt the Gymnastics Committee report, seconded by Craig Denney. No discussion. Vote taken, with 62 people voting. 100% in favor. Motion passed.

CR 19 – Ice Hockey

Larry Bull thanked the committee for their work. He moved for the adoption of the Ice Hockey report, seconded by Craig Denney. No discussion. Vote taken, with 67 people voting. 97% in favor and 3% abstained. Motion passed.

CR 20 - Boys' Lacrosse

Mike Jacobsma thanked the committee for their work. He made the motion to adopt the Boys' Lacrosse Report, seconded by Cori Kassib. No discussion. Vote taken, with 64 people voting. 100% in favor. Motion passed.

CR 21 - Girls' Lacrosse

Richard Judd thanked the Committee for their work and made the motion to adopt the Girls' Lacrosse Report. Craig Denney seconded the motion. Vote taken with 67 people voting. 100% in favor, motion passed.

CR 22 – Skiing

Luke DeWolfe thanked the committee and Assistant Commissioner Bethany Brookens for their work. He made the motion to adopt the Skiing Committee Report, seconded by Gary Page. No discussion. Vote was taken, with 68 people voting. 96% in favor and 4% abstained. Motion passed.

CR 23 - Soccer

Dan Knab thanked the Soccer Committee and Assistant Commissioner Justin Saylor and his assistant Whitney Cave. He made the motion to adopt the Soccer Committee Report, seconded by Cori Kassib. No discussion. The vote was taken, with 66 people voting. 100% in favor. Motion passed.

CR 24 – Softball

Bert Borgmann presented the Softball Committee Report. He thanked Laikyn Cooper for her hard work with the committee. He reviewed the major changes and made the motion to adopt the Softball Committee Report. Seconded by Andy Parks. No discussion. Vote was taken, with 60 people voting. 100% in favor, motion passed.

CR 25 - Spirit

Assistant Commissioner Jenn Roberts-Uhlig presented the Spirit report and shared concerns of lower participation in certain genres or divisions of Spirit. The Committee will be collecting data this year to better understand participation. She made the motion to adopt the Spirit Committee Report, seconded by Gary Page. No discussion. The vote was taken, with 65 people voting. 100% in favor, motion passed.

CR 26 - Swimming and Diving

Assistant Commissioner Justin Saylor presented the Swimming and Diving Report. He thanked the committee for their work. He made the motion to adopt the Swimming and Diving Report, seconded by Gary Page. No discussion. Vote taken, with 67 people voting. 98% in favor, 2% abstained. Motion passed.

CR 27 - Tennis

Kris Roberts presented the Tennis report with no major changes. He made the motion to adopt the Tennis Committee Report, seconded by Cori Kassib. The vote was taken with 69 people voting. 99% in favor, 1% abstained. Motion passed.

CR 28 - Track & Field

Christina Miner thanked the committee for their work and shared that the State event will be held June 24-26, at the Jefferson County Stadium She made the motion to adopt the Track and Field Committee Report, seconded by Craig Bailey. No discussion. The vote was taken, with 66 people voting. 100% in favor. Motion passed.

CR 29 – Unified Bowling

Chris Enzminger shared that this is the first Unified Bowling Report and thanked the committee, Assistant Commissioner Jenn Roberts-Uhlig and Lane Ververs for their work. Wanted to especially thank Chaka Sutton with the Colorado Special Olympics for helping launch this sport. He made the motion to adopt the Unified Bowling Report, seconded by Gary Page. Vote was taken, with 70 people voting. 100% in favor and motion passed.

CR 30 – Volleyball

Chair Matt Heckel thanked Assistant Commissioner Bethany Brookens and the committee for their work. He reviewed the two major changes in the report. Item A to utilize multiple factors for playoff selection and item B which reduces the number of teams advancing to Regionals due to a decrease in schools offering programs. He moved to adopt the Volleyball report, seconded by Craig Denney.

Paul Cain was recognized and asked to amend the report by striking "A" to align with other sports' post season selection process. Seconded by Greg Jones. Assistant Commissioner Bethany Brookens explained that the current change submitted in the report goes against Board policy and encouraged the Legislative Council to amend this report. The vote was taken to strike A from the committee report with 70 people voting, 93% in favor and 7% opposed. Motion passes and report has been amended. The vote to approve the committee report as amended was taken with 68 people voting, 100% in favor. Motion passed.

CR 31 – Wrestling

Travis Stinar thanked Sam Rogers, Assistant Commissioner Adam Bright and the committee and reviewed the major changes. He made the motion to adopt the Wrestling Committee Report as submitted by the Wrestling Committee. Seconded by Rodney Padilla. No further discussion, vote taken with 67 people voting. 98% were in favor and 2% abstained. Motion passed. Legislative Council Minutes May 5, 2021 Page 11

5.0 BOARD OF DIRECTORS

5.1 Outgoing Board Members

President Troy Baker recognized Board members going off the Board. Michael Hawkes, District 6, Terita Walker, At-Large (7, 8 & 9), Jeff Durbin, CASE Representative, Nate Smith, District 4 and Richard Hargrove from District 9. He thanked them for their service and friendship during this time.

5.2 Nomination and Approval of New Board Members

Commissioner Blanford Green reviewed the nomination process per bylaw. She recognized Michael Hawkes (District 6) who announced his replacement nominee, Jim Flanigan, Athletic Director from Mountain Vista High School. Mr. Flanigan will be representing the following leagues: Continental, 5280, Front Range and Mile High. Vote taken from District 6 representatives. Motion passed.

She recognized Nate Smith who announced his replacement nominee as Nick Kosovich, Athletic Director from Northglenn High School for District 4 representing the Colorado, Jeffco & East Metro leagues. Vote was taken with 12 voting. 75% in favor, 25% abstained. Motion passed.

She recognized Richard Hargrove who announced his replacement nominee as Alfie Lotrich, Superintendent from Fowler School District. District 9 represents the following leagues: Arkansas, Santa Fe and South Central. Vote taken with 90% in favor and 10% abstained. Motion passed.

Commissioner Blanford Green shared that Steve Longwell will now be representing District 10 and that she has reached out to District 3 for a nominee. Mike Miller nominated Sara Crawford, Athletic Director from Kit Carson High School, representing the North Central, High Plains and Lower Platte leagues. 83% in favor and 17% abstained. Motion passed.

The Commissioner thanked Terita Walker, At-Large Region 3 member and announced that Dr. Emma Martinez, Superintendent from the South Conejos School District will be her replacement.

CASE will announce their CHSAA representative replacement in mid-May.

The Commissioner thanked everyone for their leadership through this challenging year.

President Troy Baker thanked the entire CHSAA staff, Committee Members and Legislative Council members, Administrators and Coaches state-wide. He congratulated Bert Borgmann on his retirement.

6.0 INTRODUCTION OF NEW BOARD PRESIDENT

6.1 President Troy Baker introduced Luke DeWolfe, Athletic Director at Steamboat Springs High School as the new CHSAA Board President.

Luke DeWolfe thanked Troy for his leadership through this pandemic year, the CHSAA Board and CHSAA staff for their work. He thanked the membership for all they do for student athletes around the State.

Legislative Council Minutes May 5, 2021 Page 12

He stated that he is very confident that things will continue to improve during the new year. Please take time this summer to unwind, decompress and re-energize.

7.0 <u>ADJOURNMENT</u>

President Luke DeWolfe adjourned the meeting at 1:58 pm

BUDGET WORKSHEET 2022-2023	Updated:	3/16/2022
PAGE 1		

PROPOSED BUDGET VARIANCE AUDIT INCOME 2022-2023 2021-2022 FY21-FY22 FY21-FV22 FY21-FY22			ADOPTED		BUDGET						
INCOME Income Income MEMBERSHIP FEES \$ 935,041 \$ 912,500 \$ 12,500 \$ 12,500 \$ 12,500 \$ 12,600 <td< td=""><td></td><td>PROPOSED</td><td></td><td></td><td></td><td colspan="2"></td><td colspan="2">AUDIT</td><td colspan="2">AUDIT</td></td<>		PROPOSED						AUDIT		AUDIT	
NEMBERSHIP FEES 9 925,041 \$ 912,500 \$ 12,241 \$ 80.005 \$ 755,425 MENDLE SCHOOL / JUNIOR HIGH FEES \$ 942,200 \$ 334,864 \$ 7,380 \$ 342,449 \$ 322,833 MIDDLE SCHOOL / JUNIOR HIGH FEES \$ 7,500 \$ 120,000 \$ 220 \$ 250 \$ 500 \$ 13,335 \$ 248,600 \$ 344,800 \$ 344,800 \$ 103,305 \$ 103,305 \$ 103,305 \$ 103,305 \$ 103,305 \$ 103,305 \$ 103,305 \$ 103,005 \$ 1,500 \$ 1,500 \$ 1,500 \$ 1,500 \$ 1,500 \$ 1,500 \$ 1,500 \$ 1,500 \$ 1,500 \$ 1,500 \$ 1,500 \$ 1,500 \$ 1,500 \$ 1,500 \$ 1,500 \$ 1,5000 \$	INCOME	2022-2023	20	21-2022	FY	21-FY22	FY:	21 (COVID)		FY19	
PARTOPATION FEES § 925,041 \$ 912,500 \$ 12,247 \$ 80,808 \$ 75,600 \$ 322,463 MEDBER SERVICE FEES \$ 926,041 \$ 912,500 \$ 7,500 \$ 324,440 \$ 322,663 MIDDLE SCHOOL / JUNOR HIGH FEES \$ 75,600 \$ 15,000 \$ 7,500 \$ 500 \$ 16,540 LATE FEES \$ 900 \$ 28,256 \$ (3,660) \$ 38,146 \$ 34,383 COACHING REGISTRATION \$ 75,000 \$ 40,825 \$ 3,775 \$ 12,010 \$ 10,700 \$ 13,211 FOUNDATION GAMES \$ 5,000 \$ 44,825 \$ 3,775 \$ 16,210 \$ 13,201 \$ 13,201 \$ 13,200 \$ 12,000 \$ 7,780 \$ 13,211 \$ 13,200 \$ 13,200 \$ 13,200 \$ 13,200 \$ 14,277 \$ 45,870 \$ 0,000 \$ 6,700 \$ 13,200 \$ 14,267 \$ 15,900 \$ 14,267 \$ 45,870 \$ 5,000 \$ 15,900 \$ 15,900 \$ 15,900 \$ 15,900 \$ 15,900 \$ 15,900 \$ 12,200 \$ 15,900 \$ 12,200 \$ 15,900 \$ 12,200 \$ 15,900 \$ 10,900 \$ 22,215 \$ 13,211 <td< td=""><td></td><td></td><td></td><td></td><td></td><td></td><td></td><td></td><td></td><td></td></td<>											
NEMBER SERVICE FEES 942,297 S 334,894 S 7,386 S 324,491 S 2202 MIDDLE SCHOOL / JUNIOR HIGH FEES 5 7,500 S 15,000 S 16,840 LATE FEES 5 500 S 12,000 S 26,000 S 344,845 S 344,845 S 344,845 S 344,845 S 343,833 CACHING REDISTRATION 5 7,500 S 10,2960 S (3,656) S 10,305 S 12,845 S 13,333 CACHING REDISTRATION 5 5,000 S 47,000 S 47,000 S 47,000 S 16,200 S 13,500 S - S 16,200 S 13,500 S - S 16,200 S - S 42,030 S - S 42,030 S - S 42,030 S - S 10,001 S 13,020 <td< td=""><td></td><td>\$ 925.041</td><td>\$</td><td>912.500</td><td>s</td><td>12.541</td><td>\$</td><td>880.985</td><td>s</td><td>785.425</td></td<>		\$ 925.041	\$	912.500	s	12.541	\$	880.985	s	785.425	
NIDDLESCHOOL / JUNIOR HIGH FEES \$ 7.500 \$ 15.000 \$ 7.500 \$ 15.000 \$ 7.500 \$ 15.000 \$ 7.500 \$ 15.000 \$ 7.500 \$ 15.000 \$ 25.00 \$ 25.00 \$ 25.00 \$ 10.250 \$ 25.00 \$ 13.211 CMAAMOW \$ \$ 24.600 \$ 28.256 \$ (3.650) \$ 36.45 \$ 34.383 COACHING REGISTRATION \$ \$ 16.210 \$ 13.211 5 13.211 FOUNDATION GAMES \$ 16.700 \$ 16.800 \$ - \$ 13.500 SPORTSMANSHP \$ 10.000 \$ 10.000 \$ 10.800 \$ - \$ 14.207 CHSA PUBLICATIONS \$ \$ 250 \$ 1.000 \$ 1.000 \$ 2.22.01 \$ 7 7.878 PROGRAM SAL											
LATE FEES S 250 S 250 S 500 S - PROGRAMS/OFFICIALS CHSAANOV S 75,000 S 102,980 S (36,860) S 36,445 S 34,333 COCCHING REGISTRATION S 75,000 S 4,8625 S 3,175 S 2,815 S 13,235 S 13,235 S 13,235 S 13,235 S 13,235 S 13,230 S 13,200 S 7,500 S 10,000 S 6,077 S 45,000 S 16,000 S 6,077 S 45,000 S - S 10,000 S 6,077 S 46,000 S 10,000 S 10,000 S 10,000 S 10,000 S - S 42,000 S - S 42,000 S 11,000 S 2,22,00 S 10,001 S 12,2010 S 11,000											
PEOGRAMS/OFFICIALS CHSAANOW \$ 24,600 \$ 28,258 \$ (3656) \$ 36,145 \$ 34,935 COACHING REGISTRATION \$ 75,000 \$ 102,980 \$ (367,800) \$ 103,215 \$ 298,850 ELECTRONIC PLATFORMS \$ 50,000 \$ 44,825 \$ 17,75 \$ 2,815 \$ 13,211 FOUNDATION GAMES \$ 16,750 \$ 10,000 \$ 8,750 \$ - \$ \$ 15,210 OFFICIALS PREDISTRATIONS \$ 14,700 \$ 38,000 \$ 9,000 \$ 66,777 \$ 45,870 OFFICIALS PREDISTRATIONS \$ 18,500 \$ - \$ \$ 10,000 \$ 70,000 \$ 10,810 \$ 13,500 SPORTSMANSHIP \$ 10,000 \$ 7.5 \$ 10,000 \$ 7.5 \$ 4,203 PUBLICATIONS/SALES \$ 50,000 \$ 1,500 \$ (1,200) \$ - \$ \$ 4,203 PUBLICATIONS/SALES \$ 30,000 \$ 40,000 \$ (10,000) \$ 22,221 \$ 4,310 PUBLICATIONS/SALES \$ 30,000 \$ 115,000 \$ 10,000 \$ 79,776 209,882 CORPORATE AND PROMOTIONS \$ 420,000 \$ (10,000) \$ -\$ \$ 2,000 \$ 79,776 <t< td=""><td></td><td></td><td></td><td></td><td></td><td></td><td></td><td></td><td></td><td></td></t<>											
EHRAMOW \$ 28,266 \$ 3,640 \$ 34,333 COACHING REGISTRATION \$ 75,000 \$ 10,305 \$ 23,860 \$ (39,100) \$ 10,335 \$ 23,860 \$ (39,100) \$ 10,335 \$ 23,815 \$ 13,211 FOUNDATION GAMES \$ 5,000 \$ 1,2000 \$ 7,700 \$ 13,211 FOUNDATION GAMES \$ 1,6000 \$ 7,700 \$ 16,210 \$ 13,211 FOUNDATION GAMES \$ 1,1000 \$ 7,700 \$ 16,200 \$ 13,211 FORGAMISALS \$ 1,1000 \$ 7,700 \$ 1,200 \$ 1,200 \$ 1,200 \$ 1,200 \$ 1,200 \$ 1,200 \$ 1,200 \$ 1,200 \$ 1,200 \$ 1,200 \$ 1,200 \$ 1,200 \$ 1,200 \$ 1,200 <td></td>											
COACHING REGISTRATION \$ 75000 \$ 10,280 \$ 3,775 \$ 238,650 ELECTRONIC PLATFORMS \$ 50000 \$ 12,000 \$ 7,7000 \$ - \$ 3,775 \$ 10,230 \$ 7,7000 \$ - \$ 3,775 \$ 10,230 \$ 7,7000 \$ - \$ 3,775 \$ 4,8700 \$ 3,8700 \$ 9,7000 \$ 6,7700 \$ 3,775 \$ 4,8700 \$ 3,8000 \$ 9,000 \$ 6,6177 \$ 4,8700 \$ 3,8000 \$ 9,000 \$ 6,6177 \$ 4,8700 \$ 3,8000 \$ 9,000 \$ 6,6177 \$ 4,8700 \$ 3,6000 \$ 10,000 \$ 2,221 \$ 4,319 \$ 19,500 PUBLICATIONSALES \$ 10,000 \$ 1,5000 \$ 1,0000 \$ 2,22,500 \$ 10,000 \$ 2,22,500 \$ 10,001 \$ 2,2500 \$ 10,001 \$ 2,2,500 \$ 10,001 \$ 12,000 MULE BOCK SALES \$ 30,000 \$ 4,0000 \$ 10,000 \$ 2,2,500 \$ 10,000 \$ 2,2,500 \$ 10,001 \$ 12,000 NULE BOCK SALES \$ 30,000 \$ 1,5000 \$ 10,000 \$ 2,2,500 \$ 10,001 \$ 10,001 \$ 10,001 \$ 10,001 \$ 10,001	PROGRAMS/OFFICIALS										
ELECTRONIC PLATFORMS \$ 30,000 \$ 4,822 \$ 3,175 \$ 2,615 \$ 13,211 FOUNDATION GAMES \$ 5,000 \$ 12,000 \$ 6,700 \$ 7,70 \$ 13,211 FOUNDATION GAMES \$ 16,270 \$ 10,000 \$ 6,750 \$ - \$ \$ 16,210 OFFICULS PREDISTRATIONS \$ 47,000 \$ 8,750 \$ - \$ \$ 16,210 \$ 18,800 \$ - \$ \$ 16,200 PUBLICATIONSALES \$ 18,800 \$ 1,800 \$ - \$ \$ 10,000 \$ 17,200 \$ - \$ \$ 66,177 \$ 4,423 PROGRAM SALES \$ 10,000 \$ 1,500 \$ - \$ \$ 10,000 \$ - \$ \$ 4,203 \$ 5,75,970 PROGRAM SALES \$ 30,000 \$ 40,000 \$ 2,200 \$ 2,200 \$ 2,200 \$ 10,000 \$ - \$ \$ 2,000 \$ 10,000 \$ - \$ \$ 2,000 \$ 10,000 \$ - \$ \$ 2,000 \$ 10,000 \$ - \$ \$ 2,000 \$ 10,000 \$ - \$ \$ 2,000 \$ 10,000 \$ - \$ \$ 2,000 \$ 1,420,07 \$ 44,203 PROGRAM SALES \$ 30,000 \$ 11,000 \$ 9,2000 \$ 10,000 \$ - \$ \$ 2,000 \$ 10,000 \$ - \$ \$ 2,000 \$ 10,000 \$ - \$ \$ 2,0008 \$ 10,000 \$ - \$	CHSAANOW	\$ 24,600	\$	28,256	\$	(3,656)	\$	36,145	\$	34,393	
FOUNDATION CAMES \$ 5000 \$ 7.7000 \$ \$ 1975 HALL OF FAME \$ 10,000 \$ 0,700 \$ \$ 1975 OFFICULS PARTNERS FEES \$ 16,600 \$ 18,800 \$ 0,000 \$ 661,777 \$ 48,870 OFFICULS PARTNERS FEES \$ 16,600 \$ - \$ 10,000 \$ \$ 42,030 PUBLICATIONSCALES \$ 1,000 \$ (1,000) \$ 2,2,000 \$ \$ 42,0,000 TUE BOCK SALES \$ 3,0000 \$ (1,000) \$ 2,2,000 \$ 101,041 \$ 12,0,000 MISCELLANEOUS \$ \$ 30,000 \$ (1,000) \$ 2,000 \$ 1,0,000 \$ 7,448 \$ 3,0,000 \$ 1,0,000 \$ 1,2,2,734 \$ 5,7,468 \$ 3,0,000 \$ 1,2,				102,980		(39, 180)	\$		\$	298,650	
HALL OF FAME \$ 18,700 \$ 8 7.000 \$ 8 7.000 \$ 8 7.000 \$ 16,100 \$ 16,100 \$ 16,100 \$ 16,100 \$ 16,100 \$ 16,100 \$ 16,100 \$ 16,100 \$ 16,100 \$ 10,001 \$ 12,201 \$ 1,220								2,615			
OFFICIALS REGISTRATIONS \$ 47,000 \$ 38,000 \$ 9,000 \$ 66,177 \$ 48,870 OFFICIALS PARTNERS FEES \$ 19,500 \$ - 5 \$ 10,000 \$ - 5 \$ 10,000 \$ 10,000 PUBLICATIONS/SALES \$ 10,000 \$ - 5 \$ 10,000 \$ - 5 \$ 4203 PROGRAM SALES \$ 30,000 \$ 0,000 \$ (12,00) \$ 2,221 \$ 4,3519 T-SHIRT ROYALTIES \$ 115,000 \$ (12,000) \$ 22,200 \$ 101,041 \$ 126,000 MISCELLANEOUS \$ 115,000 \$ 411,000 \$ 9,000 \$ 469,230 \$ 57,570 NETWORK PARTNERSHIPS \$ 80,000 \$ 01,000 \$ 15,000 \$ 173,778 20,803 \$ 57,570 NETWORK PARTNERSHIPS \$ 80,000 \$ 5,000 \$ 16,000 \$ 16,000 \$ 14,003 \$ 13,988 MUSC CARDS \$ 225,000 \$ 5,000 \$ 71,470 \$ 6,969 \$ 12,203 NISCELLANEOUS \$ 121,410 \$ 50,000 \$ 71,470 \$ 6,969 \$ 13,988 MUSC CARDS \$ 212,000 \$ 114,814 \$ 50,000 \$ 71,470<								-			
OFFICIALS PARTNERS PEES \$ 18,500 \$ 18,500 \$ - \$ 10,000 \$ 1,000											
SPORTSMANSHIP \$ 10,000 \$ - \$ 10,000 PUBLICATIONS/SALES CHSAA PUBLICATIONS \$ 250 \$ 1,000 \$ - \$ 4,203 PROGRAM SALES \$ 5,000 \$ - \$ 5,000 \$ 22,221 \$ 4,203 PROGRAM SALES \$ 30,000 \$ 40,000 \$ 22,221 \$ 4,203 RULE BOOK SALES \$ 30,000 \$ 40,000 \$ 22,200 \$ 101,011 \$ 126,000 MISCELLANEOUS CORPORATE AND PROMOTIONS \$ 420,000 \$ 411,000 \$ 0,000 \$ 469,230 \$ 575,970 NETWORK PARTNERSHIPS \$ 80,000 \$ 411,000 \$ 0,000 \$ 449,230 \$ 575,970 NETWORK PARTNERSHIPS \$ 209,802 \$ 15,000 \$ 11,000 \$ 2,000 \$ 3,443 \$ 31,388 MISCELLANEOUS \$ 20,000 \$ 5,0000 \$ 71,410 \$ 6,905 \$ 12,203 SPEECH \$ 10,000 \$ 2,000 \$ 2,000 \$ 1,889 \$ 36,499 \$ 11,898 \$ 36,493 \$ 11,898 \$ 36,493 \$ 12,203 SPEECH \$ 14,000 \$ 2,000 \$ 2,2,000 \$ 2,2,000 \$ 2,						9,000	•				
PUBLICATIONS/SALES CHSAA PUBLICATIONS \$ 250 \$ 1,500 \$ (1,250) \$ \$ 4,203 PROGRAM SALES \$ 5,000 \$ \$ 5,000 \$ \$ 6,000 \$ 2,221 \$ 43,519 PROGRAM SALES \$ 15,000 \$ 92,000 \$ 40,000 \$ 22,221 \$ 43,519 CORPORATE AND PROMOTIONS \$ 420,000 \$ 411,000 \$ 9,000 \$ 469,230 \$ 575,970 NETWORK PARTNERSHIPS \$ 200,000 \$ 15,000 \$ 16,000 \$ 17,426,734 \$ 77,468 ACTIVITIES \$ 10,000 \$ 15,000 \$ 71,410 \$ 6,906 \$ 12,203 SPECH \$ 12,000 \$ 14,000 \$ 2,000 \$ 14,848 \$ 3,403 \$ 14,841 \$ 92,000 \$ 2,2,				18,500		-	\$	18,810	\$	19,500	
S 250 \$ 1.500 \$ (1.260) \$. \$ 4.203 PROGRAM SALES \$ 5.000 \$ - \$ 5.000 \$ - \$ 6.000 \$ - \$ 6.000 \$ - \$ 6.000 \$ - \$ 6.000 \$ - \$ 6.000 \$ - \$ 6.000 \$ - \$ 6.000 \$ - \$ 6.000 \$ - \$ 6.000 \$ 115.000 \$ 115.000 \$ 10.000 \$ 115.000 \$ 16.000 \$ 16.000 \$ 16.000 \$ 16.000 \$ 16.000 \$ 17.400 \$ 6.905 \$ 12.203 \$ 57.468 MUSIC \$ 121.410 \$ 5 0.000 \$ 7.468 57.468 5.42.203 \$ 114.894 \$ 9.2000 \$ 1.205 </td <td>SPORISMANSHIP</td> <td>\$ 10,000</td> <td>\$</td> <td>-</td> <td>\$</td> <td>10,000</td> <td></td> <td></td> <td></td> <td></td>	SPORISMANSHIP	\$ 10,000	\$	-	\$	10,000					
S 250 \$ 1,500 \$ (1,250) \$ - \$ 4,203 PROGRAM SALES \$ 30,000 \$ (10,000) \$ 22,250 \$ 101,041 \$ 126,000 MISCELLANEOUS \$ 92,500 \$ 22,500 \$ 101,041 \$ 126,000 MISCELLANEOUS \$ 92,500 \$ 22,500 \$ 101,041 \$ 126,000 MISCELLANEOUS \$ 90,00 \$ 469,230 \$ 575,970 COURTESY CARDS \$ 205,000 \$ (10,000) \$ - \$ 209,882 INTEREST INCOME \$ 200,000 \$ 1,4000 \$ 1,426,734 \$ 77,478 MUSIC \$ 121,410 \$ 50,000 \$ 71,410 \$ 6,905 \$ 123,203 SPECH \$ 121,410 \$ 50,000 \$ 71,410 \$ 80,200 <	PUBLICATIONS/SALES										
PROGRAM SALES \$ 5,000 \$		\$ 250	¢	1 500	¢	(1 250)	¢		¢	4 202	
RULE BOOK SALES \$ 30,000 \$ (10,000) \$ 22,221 \$ 43,519 T-SHIRT ROYALTIES \$ 115,000 \$ 92,500 \$ 22,600 \$ 101,041 \$ 126,000 MISCELLANEOUS \$ 0,000 \$ 469,230 \$ 575,970 CORPORATE AND PROMOTIONS \$ 80,000 \$ 66,000 \$ 15,000 \$ 79,778 COURTESY CARDS \$ 205,000 \$ (10,000) \$ - \$ \$ 209,882 \$ 71,470 \$ 6,905 \$ 1,338 MISCELLANEOUS \$ 200,000 \$ 15,000 \$ (1,000) \$ 1,425,734 \$ 74,688 ACTIVITIES \$ 10,000 \$ 71,470 \$ 6,905 \$ 122,03 \$ 142,020 \$ 142,000 \$ 142,020 \$ 13,900 \$ 67,67,414 \$ 67,67,010 \$ 67,67,010 </td <td></td> <td></td> <td></td> <td></td> <td></td> <td></td> <td></td> <td>-</td> <td></td> <td></td>								-			
T-SHIRT ROYALTIES \$ 115,000 \$ 92,500 \$ 225,00 \$ 101,041 \$ 126,000 MISCELLANEOUS CORPORATE AND PROMOTIONS \$ 420,000 \$ 411,000 \$ 9,000 \$ 469,230 \$ 575,970 NETWORK PARTNERSHIPS \$ 80,000 \$ 15,000 \$ 15,000 \$ 16,000 \$ - \$ 209,882 INTEREST INCOME \$ 10,000 \$ 15,000 \$ (10,000) \$ - \$ 209,882 INTEREST INCOME \$ 10,000 \$ 15,000 \$ (10,000) \$ 1,425,734 \$ 57,478 MUSIC \$ 2000 \$ 121,410 \$ 50,000 \$ (10,000) \$ 1,425,734 \$ 57,488 ACTIVITIES MUSIC \$ 121,410 \$ 50,000 \$ 71,410 \$ 6,6905 \$ 123,203 SPEECH \$ 121,8750 \$ 38,340 \$ 180,410 \$ 8,120 \$ 158,748 SPERTS \$ 36,000 \$ 22,814 \$ 62,000 \$ 8,286 \$ - SPORTS \$ 114,814 \$ 92,000 \$ 22,814 \$ 62,302 \$ 114,484 BASEBALL \$ 114,814 \$ 92,000 \$ 22,814 \$ 62,030 \$ 14,205 \$ 8,697 FIELD HOCKEY \$ 14,200 \$ 10,000								22 221			
Miscellaneous CORPORATE AND PROMOTIONS \$ 420,000 \$ 411,000 \$ 9,000 \$ 469,230 \$ 575,970 NETWORK PARTNERSHIPS \$ 80,000 \$ 65,000 \$ 15,000 \$ 79,778 209,882 COURTESY CARDS \$ 205,000 \$ 15,000 \$ (10,000) \$ - \$ \$ 209,882 INTEREST INCOME \$ 10,000 \$ 15,000 \$ (5,000) \$ 36,403 \$ 31,398 MISCELLANEOUS \$ 2,000 \$ 5,000 \$ (1,425,734 \$ 57,468 ACTIVITIES \$ 121,410 \$ 50,000 \$ 71,410 \$ 6,905 \$ 123,203 SPEECH \$ 121,410 \$ 50,000 \$ 71,410 \$ 6,905 \$ 123,203 STUDENT LEADERSHIP \$ 218,750 \$ 33,400 \$ 180,410 \$ 8,286 - BASEBALL \$ 114,814 \$ 92,000 \$ 22,614 \$ 62,302 \$ 114,484 BASEBALL \$ 114,814 \$ 92,000 \$ 22,814 \$ 62,302 \$ 114,484 BASEBALL \$ 114,814 \$ 92,000 \$ 22,814 \$ 62,302 \$ 114,484 BASEBALL \$ 14,200 \$ 10,500 <td></td> <td></td> <td></td> <td></td> <td></td> <td> ,</td> <td></td> <td>,</td> <td></td> <td></td>						,		,			
S 420,000 \$ 411,000 \$ 9,000 \$ 469,230 \$ 575,970 NETWORK PARTNERSHIPS \$ 80,000 \$ 65,000 \$ 79,778 7778 COURTESY CARDS \$ 205,000 \$ 15,000 \$ 79,778 \$ 209,882 MISCELLANEOUS \$ 10,000 \$ 15,000 \$ (7,000) \$ 1,425,734 \$ 57,668 ACTIVITIES \$ 10,000 \$ 5,000 \$ 71,410 \$ 6,905 \$ 123,203 STUDENT LEADERSHIP \$ 16,000 \$ 14,000 \$ 2,000 \$ 18,898 \$ 36,499 STUDENT LEADERSHIP \$ 218,750 \$ 38,400 \$ 180,410 \$ 123,203 \$ 148,84 \$ 36,999 \$ 3,800 \$ 167,414 \$ 13,800 \$ - \$ 123,203 \$ 14,844 \$ </td <td>I GHIRT ROTAENED</td> <td>\$ 110,000</td> <td>Ψ</td> <td>52,000</td> <td>φ</td> <td>22,000</td> <td>Ψ</td> <td>101,041</td> <td>Ψ</td> <td>120,000</td>	I GHIRT ROTAENED	\$ 110,000	Ψ	52,000	φ	22,000	Ψ	101,041	Ψ	120,000	
NETWORK PARTNERSHIPS \$ 80,000 \$ 65,000 \$ 15,000 \$ 79,778 COURTESY CARDS \$ 205,000 \$ 215,000 \$ (10,000) \$ - \$ 209,882 INTEREST INCOME \$ 10,000 \$ 15,000 \$ (3,000) \$ 1,425,734 \$ 57,468 ACTIVITIES \$ 2,000 \$ 1,400 \$ 2,000 \$ 1,425,734 \$ 57,468 MUSIC \$ 121,410 \$ 50,000 \$ 71,410 \$ 6,905 \$ 123,203 SPEECH \$ 16,000 \$ 14,000 \$ 2,000 \$ 114,884 \$ 36,409 \$ - 5 - SPORTS \$ 36,000 \$ 10,000 \$ 2,2,814 \$ 62,302 \$ 114,444 BASEBALL \$ 114,814 \$ 92,000 \$ 22,815	MISCELLANEOUS										
SOURTESY CARDS \$ 205,000 \$ 215,000 \$ (10,000) \$ - \$ 209,882 INTEREST INCOME \$ 10,000 \$ 15,000 \$ (5,000) \$ 36,403 \$ 31,398 MISCELLANEOUS \$ 20,000 \$ 5,000 \$ (3,000) \$ 1,425,734 \$ 57,468 ACTIVITIES \$ 121,410 \$ 50,000 \$ 71,410 \$ 6,905 \$ 123,203 SPEECH \$ 160,000 \$ 71,410 \$ 6,905 \$ 123,203 SPEECH \$ 160,000 \$ 14,000 \$ 2,000 \$ 8,286 \$ 36,493 SPEETS \$ 36,000 \$ 10,000 \$ 71,410 \$ 6,905 \$ 123,203 SPERTS \$ 36,000 \$ 10,000 \$ 2,000 \$ 8,286 \$ - SPORTS \$ 36,000 \$ 10,000 \$ 2,800 \$ 8,286 \$ - SPORTS \$ 114,814 \$ 92,000 \$ 2,2,814 \$ 62,302 \$ 114,484 BASKETBALL \$ 114,814 \$ 92,000 \$ 2,2,814 \$ 62,300 \$ 7,781,412 GVEXP \$ 14,200 \$ 10,500 \$ 3,700 \$ 16,205	CORPORATE AND PROMOTIONS	\$ 420,000	\$	411,000	\$	9,000	\$	469,230	\$	575,970	
INTEREST INCOME \$ 10,000 \$ 15,000 \$ (5,000) \$ 36,403 \$ 31,398 MISCELLANEOUS \$ 2,000 \$ 5,000 \$ (3,000) \$ 1,425,734 \$ 57,468 ACTIVITIES MUSIC \$ 121,410 \$ 50,000 \$ 71,410 \$ 6,905 \$ 13,203 SPEECH \$ 16,000 \$ 14,000 \$ 2,000 \$ 11,898 \$ 36,499 STUDENT LEADERSHIP \$ 31,8000 \$ 10,000 \$ 22,814 \$ 62,302 \$ 114,484 BASEBALL \$ 114,814 \$ 92,000 \$ 22,800 \$ 38,840 \$ 14,000 PIELD HOCKEY \$ 13,500 \$ 10,000 \$ 22,814 \$ 62,302 \$ 114,484 GYMNASTICS \$ 114,814 \$ 92,000 \$ 22,814 \$ 62,302 \$ 114,484 GYMNASTICS \$ 114,200 \$ 10,500 \$ 33,700 \$ 16,205 \$ 8,697 FOOTBALL \$ 365,000 \$ 301,000 \$ 46,000 \$ 29,415 \$ 308,234 GYMNASTICS \$ 10,000 \$ 301,000 \$ 44,000 \$ 16,205 \$ 8,697 ICE HOCKEY \$ 75	NETWORK PARTNERSHIPS	\$ 80,000	\$	65,000	\$	15,000	\$	79,778			
MISCELLANEOUS \$ 2,000 \$ 5,000 \$ (3,000) \$ 1,425,734 \$ 57,468 ACTIVITIES MUSIC \$ 121,410 \$ 50,000 \$ 71,410 \$ 6,905 \$ 123,203 SPEECH \$ 16,000 \$ 14,000 \$ 2,000 \$ 11,898 \$ 36,499 STUDENT LEADERSHIP \$ 218,750 \$ 38,340 \$ 180,410 \$ 8,120 \$ 158,748 ESPORTS \$ 36,000 \$ 10,000 \$ 26,000 \$ 8,286 \$ - SPORTS \$ 36,000 \$ 114,814 \$ 92,000 \$ 22,814 \$ 62,302 \$ 114,814 BASEBALL \$ 114,814 \$ 92,000 \$ 22,800 \$ 33,800 \$ 678,414 CROSS COUNTRY \$ 13,500 \$ 17,000 \$ 22,800 \$ 33,000 \$ - FIELD HOCKEY \$ 14,200 \$ 10,500 \$ 3,770 \$ 16,205 \$ 8,697 GYMNASTICS \$ 52,500 \$ 2,6000 \$ 2,6000 \$ 2,9415 \$ 308,234 - GYMNASTICS \$ 52,500 \$ 2,600 \$ 2,6000 \$ 2,4,674 \$ 16,205 \$ 8,697 SOCCER, BOYS \$ 52,500 \$ 2,6,000 \$ 2,4,874 \$ 16,005	COURTESY CARDS	\$ 205,000	\$	215,000	\$	(10,000)	\$	-	\$	209,882	
ACTIVITIES MUSIC \$ 121,410 \$ 50,000 \$ 71,410 \$ 6,905 \$ 123,203 SPEECH \$ 16,000 \$ 14,000 \$ 2,000 \$ 11,898 \$ 36,499 STUDENT LEADERSHIP \$ 218,750 \$ 38,340 \$ 180,410 \$ 8,120 \$ 158,748 ESPORTS \$ 36,000 \$ 10,000 \$ 26,000 \$ 8,286 \$ - BASEBALL \$ 114,814 \$ 92,000 \$ 22,814 \$ 662,302 \$ 114,484 BASKETBALL \$ 675,000 \$ 650,000 \$ 25,000 \$ 33,800 \$ 678,414 CROSS COUNTRY \$ 13,500 \$ 17,000 \$ (3,500) \$ 13,900 \$ - FIELD HOCKEY \$ 14,200 \$ 10,500 \$ 3,700 \$ 16,205 \$ 8,697 GYMNASTICS \$ 365,000 \$ 301,000 \$ 64,000 \$ 29,415 \$ 308,204 ICE HOCKEY \$ 75,000 \$ 75,000 \$ - \$ 20,500 \$ 74,033 LACROSSE, BOYS \$ 52,000 \$ 26,500 \$ 26,600 \$ 52,604 \$ 28,822 SOCCER, BOYS \$	INTEREST INCOME	\$ 10,000		15,000				36,403	\$		
MUSIC \$ 121,410 \$ 50,000 \$ 71,410 \$ 6,905 \$ 123,203 SPEECH \$ 16,000 \$ 14,000 \$ 2,000 \$ 11,888 \$ 36,499 STUDENT LEADERSHIP \$ 218,750 \$ 38,340 \$ 180,410 \$ 8,120 \$ 158,748 SPORTS \$ 36,000 \$ 22,817 \$ 62,302 \$ 114,844 BASEBALL \$ 675,000 \$ 62,000 \$ 22,814 \$ 62,302 \$ 114,844 CROSS COUNTRY \$ 13,500 \$ 17,000 \$ (3,500) \$ 13,900 \$ - FIELD HOCKEY \$ 14,200 \$ 10,000 \$ 37,700 \$ 16,205 \$ 8,692 GYMNASTICS \$ 10,000 \$ 9,750 \$ 260,000 \$ 26,600 \$ 28,414	MISCELLANEOUS	\$ 2,000	\$	5,000	\$	(3,000)	\$	1,425,734	\$	57,468	
MUSIC \$ 121,410 \$ 50,000 \$ 71,410 \$ 6,905 \$ 123,203 SPEECH \$ 16,000 \$ 14,000 \$ 2,000 \$ 11,888 \$ 36,499 STUDENT LEADERSHIP \$ 218,750 \$ 38,340 \$ 180,410 \$ 8,120 \$ 158,748 SPORTS \$ 36,000 \$ 22,817 \$ 62,302 \$ 114,844 BASEBALL \$ 675,000 \$ 62,000 \$ 22,814 \$ 62,302 \$ 114,844 CROSS COUNTRY \$ 13,500 \$ 17,000 \$ (3,500) \$ 13,900 \$ - FIELD HOCKEY \$ 14,200 \$ 10,000 \$ 37,700 \$ 16,205 \$ 8,692 GYMNASTICS \$ 10,000 \$ 9,750 \$ 260,000 \$ 26,600 \$ 28,414											
SPEECH \$ 16,000 \$ 14,000 \$ 2,000 \$ 11,898 \$ 36,499 STUDENT LEADERSHIP \$ 218,750 \$ 38,340 \$ 180,410 \$ 8,120 \$ 158,748 ESPORTS \$ 36,000 \$ 10,000 \$ 26,000 \$ 8,286 \$ - SPORTS \$ 36,000 \$ 10,000 \$ 26,000 \$ 8,286 \$ - SPORTS \$ 36,000 \$ 114,814 \$ 92,000 \$ 22,814 \$ 62,302 \$ 114,484 BASEBALL \$ 114,814 \$ 92,000 \$ 22,814 \$ 62,300 \$ 33,800 \$ 678,414 CROSS COUNTRY \$ 13,500 \$ 17,000 \$ (3,500) \$ 13,900 \$ - FIELD HOCKEY \$ 14,200 \$ 10,500 \$ 3,770 \$ 16,205 \$ 8,697 GOTBALL \$ 365,000 \$ 9,750 \$ 22,814 \$ 308,204 \$ - GYMNASTICS \$ 14,200 \$ 10,500 \$ 3,770 \$ 16,205 \$ 8,697 IACROSSE, BOYS \$ 52,500 \$ 26,500 \$ 26,000 \$ 52,604 \$ 24,874 \$ 16,003 SOCTER, BOYS											
STUDENT LEADERSHIP \$ 218,750 \$ 38,340 \$ 180,410 \$ 8,120 \$ 158,748 ESPORTS \$ 36,000 \$ 10,000 \$ 26,000 \$ 8,286 \$ - BASEBALL \$ 114,814 \$ 92,000 \$ 22,814 \$ 662,002 \$ 114,484 BASEBALL \$ 675,000 \$ 25,000 \$ 33,800 \$ 114,484 CROSS COUNTRY \$ 13,500 \$ 114,814 \$ 92,000 \$ 33,800 \$ 13,900 \$ - FIELD HOCKEY \$ 114,814 \$ 92,000 \$ 33,800 \$ 13,900 \$ - - FIELD HOCKEY \$ 114,814 \$ 92,000 \$ 33,700 \$ 16,205 \$ 8,697 GYMNASTICS \$ 14,200 \$ 10,500 \$ 3,700 \$ 16,205 \$ 8,697 ICE HOCKEY \$ 75,000 \$ 301,000 \$ 64,000 \$ 29,415 \$ 308,234 ICAROSSE, BOYS \$ 52,500 \$ 26,600 \$ 26,600 \$ 24,874 \$ 16,003 SOCCER, BOYS \$ 53,000 \$ 38,000 \$ 1,500 \$ 24,874 \$ 66,822 SOCCER, GIRLS \$ 38,000	MUSIC	\$ 121,410		50,000		71,410	\$	6,905	\$	123,203	
ESPORTS \$ 36,000 \$ 10,000 \$ 26,000 \$ 8,286 \$ - SPORTS BASEBALL \$ 114,814 \$ 92,000 \$ 22,814 \$ 62,302 \$ 114,484 BASEBALL \$ 675,000 \$ 650,000 \$ 22,814 \$ 62,302 \$ 114,484 BASKETBALL \$ 675,000 \$ 25,000 \$ 33,800 \$ 678,414 CROSS COUNTRY \$ 13,500 \$ 17,000 \$ (3,500) \$ 13,000 \$ - FIELD HOCKEY \$ 14,200 \$ 10,000 \$ (3,500) \$ 16,205 8,697 FOOTBALL \$ 365,000 \$ 27,500 \$ 24,815 \$ 308,234 GYMNASTICS \$ 10,000 \$ 9,750 \$ 220,000 \$ 29,415 \$ 308,234 GYMNASTICS \$ 10,000 \$ 9,750 \$ 26,000 \$ 22,604 \$ 9,779 ICE HOCKEY \$ 75,000 \$ - \$ 20,500 \$ 74,033 LACROSSE, GIRLS \$ 24,500 \$ 26,000 \$ 24,874 \$ 16,003 SOCCER, GIRLS \$ 35,000 \$ 1,500 \$ 148,84 66,822 SOCCER, GIRLS				14,000		2,000				36,499	
SPORTS BASEBALL \$ 114,814 \$ 92,000 \$ 22,814 \$ 62,302 \$ 114,484 BASKETBALL \$ 675,000 \$ 650,000 \$ 22,600 \$ 33,800 \$ 678,414 CROSS COUNTRY \$ 13,500 \$ 114,001 \$ 10,500 \$ 3,700 \$ 13,900 \$ - FIELD HOCKEY \$ 13,500 \$ 17,000 \$ (3,500) \$ 13,900 \$ - FOOTBALL \$ 365,000 \$ 301,000 \$ 3,770 \$ 16,205 \$ 8,897 GYMNASTICS \$ 10,000 \$ 9,750 \$ 260 \$ 2,000 \$ 29,415 \$ 308,234 LACROSSE, BOYS \$ 52,500 \$ 2,600 \$ 2,000 \$ 74,033 LACROSSE, BOYS \$ 52,500 \$ 26,000 \$ 52,604 \$ 32,892 SOCCER, BOYS \$ 53,000 \$ 33,000 \$ 1,5708 \$ 40,884 \$ 68,822 SOCCER, GIRLS \$ 38,500 \$ 53,000 \$ 16,003 \$ 15,718 \$ 46,628 SOFTBALL \$ 52,000 \$ 40,884 \$ 68,822 \$ 49,161 SOFTBALL \$ 53,000 \$ 16,										158,748	
BASEBALL \$ 114,814 \$ 92,000 \$ 22,814 \$ 62,302 \$ 114,484 BASKETBALL \$ 675,000 \$ 660,000 \$ 22,814 \$ 62,302 \$ 114,484 BASKETBALL \$ 675,000 \$ 22,814 \$ 62,302 \$ 114,484 BASKETBALL \$ 675,000 \$ 22,800 \$ 33,800 \$ 678,414 CROSS COUNTRY \$ 13,500 \$ 114,200 \$ (3,500) \$ 13,900 \$ - FIELD HOCKEY \$ 114,200 \$ 301,000 \$ 64,000 \$ 29,415 \$ 308,234 GYMNASTICS \$ 10,000 \$ 9,750 \$ 2500 \$ 3,600 \$ 9,779 ICE HOCKEY \$ 75,000 \$ - \$ 20,500 \$ 74,033 LACROSSE, BOYS \$ 25,500 \$ 26,500 \$ 26,600 \$ 22,874 \$ 16,603 SOCCER, GIRLS \$ 35,000 \$ 35,000 \$ 1,500 \$ 38,792 \$ 49,161 SOFTBALL \$ 52,000 \$ 16,718 \$ 46,628 \$ 114,404 \$ 66,628 SPIRIT \$ 159,500 \$ 151,000 \$ 15,718 \$ 46,628 \$ 114,109	ESPORTS	\$ 36,000	\$	10,000	\$	26,000	\$	8,286	\$	-	
BASEBALL \$ 114,814 \$ 92,000 \$ 22,814 \$ 62,302 \$ 114,484 BASKETBALL \$ 675,000 \$ 660,000 \$ 22,814 \$ 62,302 \$ 114,484 BASKETBALL \$ 675,000 \$ 22,814 \$ 62,302 \$ 114,484 BASKETBALL \$ 675,000 \$ 22,800 \$ 33,800 \$ 678,414 CROSS COUNTRY \$ 13,500 \$ 114,200 \$ (3,500) \$ 13,900 \$ - FIELD HOCKEY \$ 114,200 \$ 301,000 \$ 64,000 \$ 29,415 \$ 308,234 GYMNASTICS \$ 10,000 \$ 9,750 \$ 2500 \$ 3,600 \$ 9,779 ICE HOCKEY \$ 75,000 \$ - \$ 20,500 \$ 74,033 LACROSSE, BOYS \$ 25,500 \$ 26,500 \$ 26,600 \$ 22,874 \$ 16,603 SOCCER, GIRLS \$ 35,000 \$ 35,000 \$ 1,500 \$ 38,792 \$ 49,161 SOFTBALL \$ 52,000 \$ 16,718 \$ 46,628 \$ 114,404 \$ 66,628 SPIRIT \$ 159,500 \$ 151,000 \$ 15,718 \$ 46,628 \$ 114,109	SPOPTS										
BASKETBALL \$ 675,000 \$ 25,000 \$ 33,800 \$ 678,414 CROSS COUNTRY \$ 13,500 \$ 17,000 \$ (3,500) \$ 13,900 \$ - FIELD HOCKEY \$ 14,200 \$ 10,500 \$ 3,700 \$ 16,205 \$ 8,697 FOOTBALL \$ 365,000 \$ 3,700 \$ 16,205 \$ 8,697 FOOTBALL \$ 365,000 \$ 3,700 \$ 16,205 \$ 8,697 GYMNASTICS \$ 301,000 \$ 9,750 \$ 22,00 \$ 29,475 \$ 308,234 GYMNASTICS \$ 75,000 \$ - \$ 20,500 \$ 74,033 \$ 16,005 \$ 3,600 \$ 9,779 ICE HOCKEY \$ 75,000 \$ 2,6,000 \$ 26,600 \$ 26,600 \$ 22,604 \$ 32,892 LACROSSE, GIRLS \$ 24,500 \$ 24,500 \$ 24,874 \$ 16,003 \$ 38,792 \$ 49,161 SOCCER, GIRLS \$ 35,000 \$ 63,000 \$ (14,500) \$ 38,792 \$ 49,161 SOFTBALL \$ 52,000 \$ 46,900 \$ 15,100 \$ 136,385 \$ 142,109 SWIMMING, BOYS \$ 38,000		\$ 444.044	¢	02.000	¢	22 011	¢	60.000	¢	114 404	
CROSS COUNTRY \$ 13,500 \$ 17,000 \$ (3,500) \$ 13,900 \$ - FIELD HOCKEY \$ 14,200 \$ 10,500 \$ 3,700 \$ 16,205 \$ 8,697 FOOTBALL \$ 365,000 \$ 301,000 \$ 64,000 \$ 29,415 \$ 308,234 GYMNASTICS \$ 9,750 \$ 250 \$ 3,600 \$ 9,779 ICE HOCKEY \$ 75,000 \$ 75,000 \$ - \$ 20,500 \$ 74,033 LACROSSE, BOYS \$ 52,500 \$ 26,000 \$ 52,604 \$ 32,892 LACROSSE, BOYS \$ 53,000 \$ 21,500 \$ 24,874 \$ 16,003 SOCCER, BOYS \$ 33,5000 \$ 53,000 \$ 115,718 \$ 46,822 SOCCER, GIRLS \$ 53,000 \$ 51,00						/-		- /		· · ·	
FIELD HOCKEY \$ 14,200 \$ 10,500 \$ 3,700 \$ 16,205 \$ 8,697 FOOTBALL \$ 365,000 \$ 301,000 \$ 64,000 \$ 29,415 \$ 308,234 GYMNASTICS \$ 10,000 \$ 9,7750 \$ 2250 \$ 3,600 \$ 9,779 ICE HOCKEY \$ 75,000 \$ 75,000 \$ 2,500 \$ 20,000 \$ 74,033 LACROSSE, BOYS \$ 52,500 \$ 26,000 \$ 52,604 \$ 32,892 LACROSSE, GIRLS \$ 24,500 \$ 26,000 \$ 45,000 \$ 48,800 \$ 4,500 \$ 44,844 \$ 668,822 SOCCER, GIRLS \$ 38,500 \$ 53,000 \$ 114,500 \$ 38,792 \$ 49,161 SOFTBALL \$ 52,000 \$ 45,000 \$ 5,100 \$ 15,718 \$ 46,628 SPIRIT \$ 159,500 \$ 15,100 \$ 13,6385 \$ 142,109 SWIMMING, GOYS \$ 38,000 \$ 15,000 \$ 13,605 \$ 37,799 SWIMMING, GIRLS \$ 190,000 \$ 44,000 \$ 13,605 \$ 37,799 TRACK & FIELD \$ 190,000 \$ 147,000 \$ 43,000 \$ 12,500 \$ 148,864 VOLLEYBALL, GIRLS \$ 190,000 \$ 31										0/0,414	
FOOTBALL \$ 365,000 \$ 301,000 \$ 64,000 \$ 29,415 \$ 308,234 GYMNASTICS \$ 10,000 \$ 9,750 \$ 250 \$ 3,600 \$ 9,779 ICE HOCKEY \$ 75,000 \$ - \$ 20,500 \$ 74,033 LACROSSE, BOYS \$ 26,500 \$ 26,600 \$ 52,604 \$ 32,832 LACROSSE, GIRLS \$ 24,850 \$ 26,500 \$ 24,874 \$ 16,003 SOCCER, BOYS \$ 33,000 \$ (14,500) \$ 124,874 \$ 16,003 SOCCER, BOYS \$ 33,000 \$ (14,500) \$ 38,792 \$ 49,161 SOFTBALL \$ 52,000 \$ (14,500) \$ 15,718 \$ 46,628 SPIRIT \$ 159,500 \$ 151,000 \$ 15,718 \$ 46,628 SPIRIT \$ 159,500 \$ 12,500 \$ 12,500 \$ 12,628 \$ 142,109 SWIMMING, BOYS \$ 33,000 \$ 151,000 \$ 13,635 \$ 142,109 SWIMMING, GIRLS \$ 190,000 \$ 147,000 \$ 43,000 \$ 205,788 \$ 148,864 VOLLEYBALL, BOYS \$ 15,000 \$ 147,000 \$ 4,400 \$ 1,290 \$ - \$ 0,27,88 \$ 148,864 S 100,00						,				8 697	
GYMNASTICS \$ 10,000 \$ 9,750 \$ 250 \$ 3,600 \$ 9,779 ICE HOCKEY \$ 75,000 \$ - \$ 20,500 \$ 74,033 LACROSSE, BOYS \$ 52,600 \$ 26,000 \$ 52,604 \$ 32,892 LACROSSE, GIRLS \$ 24,500 \$ 26,000 \$ 26,000 \$ 24,084 \$ 66,822 SOCCER, BOYS \$ 33,500 \$ 63,500 \$ (16,500) \$ 44,804 \$ 66,822 SOCCER, GIRLS \$ 33,600 \$ 53,000 \$ (14,500) \$ 38,782 \$ 49,161 SOFTBALL \$ 52,000 \$ 46,900 \$ 5,100 \$ 15,718 \$ 46,628 SPIRIT \$ \$ 55,500 \$ 12,500 \$ 22,284 \$ 27,707 SWIMMING, BOYS \$ <td></td>											
ICE HOCKEY \$ 75,000 \$ - \$ 20,500 \$ 74,033 LACROSSE, BOYS \$ 52,600 \$ 26,600 \$ 26,000 \$ 52,604 \$ 32,892 LACROSSE, GIRLS \$ 24,500 \$ 26,000 \$ 26,000 \$ 42,874 \$ 16,003 SOCCER, BOYS \$ 33,000 \$ 63,500 \$ (28,500) \$ 40,884 \$ 68,822 SOCCER, GIRLS \$ 38,500 \$ 53,000 \$ (14,500) \$ 38,792 \$ 49,161 SOFTBALL \$ 52,000 \$ 40,900 \$ 5,100 \$ 15,718 \$ 46,622 SWIMMING, BOYS \$ 159,500 \$ 151,000 \$ 12,500 \$ 136,055 \$ 127,707 SWIMMING, GIRLS \$ 159,000 \$ 147,000 \$ 13,605 \$ 37,799 TRACK & FIELD \$ 190,000 \$ 147,000 \$ 43,000 \$ 12,500 \$ 148,864 UNIFICE BOWLING \$ 50,000 \$ 31,000 \$ 14,000 \$ 12,500 \$ 12,500 \$ 12,500 \$ 12,500 \$ 12,500 \$ 22,284 \$ 27,707 VOLLEYBALL, BOYS \$ 190,000 \$ 147,000 \$ 43,000 \$ 12,500 \$ 12,600 \$ 1,260 \$ - VOLLEYBALL, GIRLS \$ 190,000											
LACROSSE, BOYS \$ 52,500 \$ 26,500 \$ 26,000 \$ 52,604 \$ 32,892 LACROSSE, GIRLS \$ 24,500 \$ 24,874 \$ 16,003 SOCCER, BOYS \$ 35,000 \$ 63,500 \$ (28,500) \$ 24,874 \$ 16,003 SOCCER, GIRLS \$ 35,000 \$ 63,500 \$ (28,500) \$ 40,884 \$ 68,822 SOCCER, GIRLS \$ 38,500 \$ 63,500 \$ (28,500) \$ 38,792 \$ 49,161 SOFTBALL \$ 52,000 \$ 46,900 \$ 5,100 \$ 15,718 \$ 46,628 SPIRIT \$ 159,500 \$ 151,000 \$ 8,500 \$ 136,385 \$ 142,109 SWIMMING, BOYS \$ 38,000 \$ 25,500 \$ 12,250 \$ 22,224 \$ 27,707 SWIMMING, GIRLS \$ 53,000 \$ 147,000 \$ 43,000 \$ 205,788 \$ 148,864 UNIFIED BOWLING \$ 50,000 \$ 147,000 \$ 44,000 \$ 1,290 \$ - VOLLEYBALL, BOYS \$ 15,000 \$ 31,000 \$ (16,000) \$ 9,224 \$ - VOLLEYBALL, GIRLS \$ 190,0000 \$ 187,500 \$ 2,5						-					
LACROSSE, GIRLS \$ 24,500 \$ 23,000 \$ 1,500 \$ 24,874 \$ 16,003 SOCCER, BOYS \$ 35,000 \$ 63,500 \$ (28,500) \$ 40,884 \$ 68,822 SOCCER, GIRLS \$ 38,500 \$ 63,500 \$ (14,500) \$ 38,792 \$ 49,161 SOFTBALL \$ 52,000 \$ 46,900 \$ 16,718 \$ 46,628 SPIRIT \$ 159,500 \$ 151,000 \$ 136,385 \$ 142,109 SWIMMING, BOYS \$ 38,000 \$ 12,500 \$ 12,200 \$ 12,284 \$ 27,707 SWIMMING, GIRLS \$ 53,000 \$ 33,000 \$ 12,500 \$ 12,608 \$ 13,605 \$ 37,799 TRACK & FIELD \$ 190,000 \$ 147,000 \$ 43,000 \$ 205,788 \$ 148,864 VOLLEYBALL, GIRLS \$ 15,000 \$ 31,000 \$ (16,000) \$ 9,224 \$ - VOLLEYBALL, GIRLS \$ 190,000 \$ 187,500 \$ 2,500 \$ 68,740 \$ 187,567 WRESTLING \$ 415,000 \$ 31,000 \$ (30,000) \$ 50,280 \$ 431,483						26.000					
SOCCER, BOYS \$ 35,000 \$ 63,500 \$ (28,500) \$ 40,884 \$ 68,822 SOCCER, GIRLS \$ 38,600 \$ 53,000 \$ (14,500) \$ 40,884 \$ 68,822 SOFTBALL \$ 52,000 \$ (14,500) \$ (14,500) \$ 15,718 \$ 46,620 SPIRIT \$ 159,500 \$ 151,000 \$ 126,385 \$ 142,109 SWIMMING, BOYS \$ 38,000 \$ 12,500 \$ 22,284 \$ 27,707 SWIMMING, GIRLS \$ 53,000 \$ 31,000 \$ 15,000 \$ 13,605 \$ 37,799 TRACK & FIELD \$ 190,000 \$ 147,000 \$ 44,000 \$ 12,500 \$ 205,788 \$ 148,864 VOLLEYBALL, BOYS \$ 190,000 \$ 147,000 \$ 44,000 \$ 1,290 \$ - VOLLEYBALL, GIRLS \$ 15,000 \$ 31,000 \$ 2,500 \$ 68,740 \$ 18,7567 WRESTLING \$ 15,000 \$ 147,500 \$ 2,500 \$ 68,740 \$ 18,7567						- ,		- /			
SOCCER, GIRLS \$ 38,500 \$ 53,000 \$ (14,500) \$ 38,792 \$ 49,161 SOFTBALL \$ 52,000 \$ 46,900 \$ 5,100 \$ 15,718 \$ 46,628 SPIRIT \$ 159,500 \$ 151,000 \$ 15,718 \$ 46,628 SWIMMING, BOYS \$ 159,500 \$ 151,000 \$ 12,500 \$ 22,244 \$ 27,707 SWIMMING, GIRLS \$ 53,000 \$ 12,500 \$ 12,500 \$ 22,5788 \$ 148,864 UNIFICE BOWLING \$ 190,000 \$ 147,000 \$ 43,000 \$ 12,500 \$ 12,500 \$ 12,800 \$ 14,864 VOLLEYBALL, BOYS \$ 190,000 \$ 147,000 \$ 4,400 \$ 1,260 \$ - VOLLEYBALL, GIRLS \$ 15,000 \$ 31,000 \$ 1,6000 \$ 1,260 \$ - VOLLEYBALL, GIRLS \$ 15,000 \$ 31,000 \$ 16,000 \$ 19,224 \$ - VOLLEYBALL, GIRLS \$ 190,000 \$ 187,500 \$ 2,500 \$ 68,740 \$ 187,567 WRESTLING \$ 445,000 \$ 147,500 \$ 2,500 \$ 68,740 \$ 143,143									ŝ		
SOFTBALL \$ 52,000 \$ 46,900 \$ 5,100 \$ 15,718 \$ 46,628 SPIRIT \$ 159,500 \$ 151,000 \$ 8,500 \$ 136,385 \$ 142,109 SWIMMING, BOYS \$ 38,000 \$ 25,500 \$ 12,500 \$ 22,284 \$ 27,709 SWIMMING, GIRLS \$ 38,000 \$ 147,000 \$ 43,000 \$ 13,605 \$ 37,799 TRACK & FIELD \$ 190,000 \$ 147,000 \$ 4,400 \$ 12,500 \$ 205,788 \$ 148,864 UNIFIED BOWLING \$ 5,000 \$ 147,000 \$ 4,400 \$ 1,290 \$ - VOLLEYBALL, BOYS \$ 15,000 \$ 31,000 \$ (16,000) \$ 9,224 \$ - VOLLEYBALL, GIRLS \$ 190,000 \$ 187,570 \$ 2,500 \$ 68,740 \$ 187,567 WRESTLING \$ 415,000 \$ 187,500 \$ 2,500 \$ 60,280 \$ 431,483											
SPIRIT \$ 159,500 \$ 151,000 \$ 8,500 \$ 136,385 \$ 142,109 SWIMMING, BOYS \$ 38,000 \$ 25,500 \$ 12,500 \$ 22,284 \$ 27,707 SWIMMING, GIRLS \$ 53,000 \$ 38,000 \$ 150,000 \$ 13,005 \$ 13,005 \$ 37,799 TRACK & FIELD \$ 190,000 \$ 147,000 \$ 4,400 \$ 205,788 \$ 148,864 UNIFIED BOWLING \$ 15,000 \$ 147,000 \$ 4,400 \$ 1,290 \$ - VOLLEYBALL, GIRLS \$ 15,000 \$ 31,000 \$ (16,000) \$ 9,224 \$ - VOLLEYBALL, GIRLS \$ 190,000 \$ 187,500 \$ 2,500 \$ 68,740 \$ 187,567 WRESTLING \$ 415,000 \$ 147,500 \$ 2,500 \$ 60,208 \$ 431,483	SOFTBALL						\$				
SWIMMING, BOYS \$ 38,000 \$ 12,500 \$ 22,284 \$ 27,707 SWIMMING, GIRLS \$ 53,000 \$ 38,000 \$ 15,000 \$ 13,605 \$ 37,799 TRACK & FIELD \$ 190,000 \$ 147,000 \$ 43,000 \$ 25,578 \$ 148,864 UNIFIED BOWLING \$ 50,000 \$ 147,000 \$ 4,400 \$ 1,290 \$ - VOLLEYBALL, BOYS \$ 15,000 \$ 31,000 \$ (16,000) \$ 9,224 \$ - VOLLEYBALL, GIRLS \$ 190,000 \$ 187,500 \$ 2,500 \$ 68,740 \$ 187,567 WRESTLING \$ 415,000 \$ 445,000 \$ 03,0000 \$ 431,483											
SWIMMING, GIRLS \$ 53,000 \$ 15,000 \$ 13,605 \$ 37,799 TRACK & FIELD \$ 190,000 \$ 147,000 \$ 43,000 \$ 205,788 \$ 148,864 UNIFIED BOWLING \$ 5,000 \$ 600 \$ 4,400 \$ 1,290 \$ - VOLLEYBALL, BOYS \$ 15,000 \$ 31,000 \$ (16,000) \$ 9,224 \$ - VOLLEYBALL, GIRLS \$ 190,000 \$ 187,500 \$ 2,500 \$ 68,740 \$ 187,567 WRESTLING \$ 445,000 \$ 445,000 \$ 2,500 \$ 60,804 \$ 431,483	SWIMMING, BOYS										
S 190,000 \$ 147,000 \$ 43,000 \$ 205,788 \$ 148,864 UNIFIED BOWLING \$ 5,000 \$ 600 \$ 4,400 \$ 1,290 \$ - VOLLEYBALL, BOYS \$ 15,000 \$ 31,000 \$ (16,000) \$ 9,224 \$ - VOLLEYBALL, GIRLS \$ 190,000 \$ 187,500 \$ 2,500 \$ 68,740 \$ 187,567 WRESTLING \$ 415,000 \$ 445,000 \$ (30,000) \$ 9,284 \$ 431,483											
S 5,000 \$ 600 \$ 4,400 \$ 1,290 \$ - VOLLEYBALL, BOYS \$ 15,000 \$ 31,000 \$ (16,000) \$ 9,224 \$ - VOLLEYBALL, GILS \$ 190,000 \$ 187,500 \$ 2,500 \$ 68,740 \$ 187,567 WRESTLING \$ 415,000 \$ (30,000) \$ 50,280 \$ 431,483	TRACK & FIELD										
VOLLEYBALL, BOYS \$ 15,000 \$ (16,000) \$ 9,224 \$ - VOLLEYBALL, GIRLS \$ 190,000 \$ 187,500 \$ 2,500 \$ 68,740 \$ 187,567 WRESTLING \$ 415,000 \$ 445,000 \$ (30,000) \$ 50,280 \$ 431,483										-	
VOLLEYBALL, GIRLS \$ 190,000 \$ 187,500 \$ 2,500 \$ 68,740 \$ 187,567 WRESTLING \$ 415,000 \$ 445,000 \$ (30,000) \$ 50,280 \$ 431,483	VOLLEYBALL, BOYS									-	
										187,567	
TOTAL INCOME \$ 5,319,064 \$4,870,265 \$ 437,599 \$ 4,387,921 \$ 5,323,868	WRESTLING	\$ 415,000	\$	445,000	\$	(30,000)	\$	50,280	\$	431,483	
TOTAL INCOME \$ 5,319,064 \$ 4,870,265 \$ 4,37,599 \$ 4,387,921 \$ 5,323,868											
	TOTAL INCOME	\$ 5,319,064	\$4	,870,265	\$	437,599	\$	4,387,921	\$ 5	5,323,868	

BUDGET WORKSHEET 2022-2023 PAGE 2

	PROPOSED		ADOPTED ROPOSED BUDGET			UDGET RIANCE		AUDIT		AUDIT
	2	022-2023	2021-2022		FY21-FY22		FY21 (COVIE		FY19	
EXPENSES										
COMMITTEES										
BOARD OF DIRECTORS	\$	75,000	\$	89,500	\$	(14,500)	\$	18,826	\$	97,808
LEGISLATIVE COUNCIL	\$	70,000	\$	20,000	\$	50,000	\$	-	\$	36,112
NATIONAL MEETING	\$	55,000	\$	45,000	\$	10,000	\$	45,441	\$	41,756
OTHER COMMITTEES	\$	25,000	\$	15,000	\$	10,000	\$	2,345	\$	48,127
OPERATING EXPENSES										
CORPORATE INSURANCE	\$	145,000	\$	103,734	\$	41,266	\$	101,700	\$	115,918
AUTO INSURANCE	\$	25,000	\$	21,000	\$	4,000	\$	22,281	\$	-
AUTOMOBILE	\$	58,000	\$	52,080	\$	5,920	\$	55,437	Inc	luded belov
BUSINESS MACHINE LEASE/COMPUTER SUPPORT	\$	94,544	\$	96,196	\$	(1,652)	\$	97,544	\$	112,069
AUDIT	\$	29,000	\$	33,000	\$	(4,000)	\$	29,560	\$	25,238
BUILDING FUND	\$	10,000	\$	10,000	\$	-	\$	-	\$	-
BUILDING MAINTENANCE/UTILITIES	\$	67,763	\$	70,479	\$	(2,716)	\$	57,180	\$	108,315
PROF. ORGANIZATION MEMBERSHIP DUES	\$	5,755	\$	7,000	\$	(1,245)	\$	5,255	\$	1,718
LEGAL	\$	42,000	\$	30,000	\$	12,000	\$	38,086	\$	37,272
LEGISLATIVE SERVICES	\$	28,800	\$	28,800	\$	-	\$	28,800	\$	26,700
STAFF IN-SERVICE	\$	2,000	\$	2,000	\$	-	\$		\$	-
OFFICE SUPPLIES / MISC	\$	46,852	\$	49,540	\$	(2,688)	\$	1,938,208	\$	52,535
POSTAGE/TELEPHONE	\$	65,840	\$	75,568	\$	(9,728)	\$	56,989	\$	57,178
TRAVEL & MEALS	\$	51,400	\$	75,000	\$	(23,600)	\$	10,059	\$	109,500
CREDIT CARD AND BANK FEES	\$	4,090	\$	5,000	\$	(910)	\$	3,719	\$	279
DEPRECIATION	\$	45,145	\$	45,000	\$	145	\$	45,143	\$	45,548
PROGRAMS/OFFICIALS										
CHSAANOW EXPENSES	\$	36,648	\$	27,970	\$	8,678	\$	47,006	\$	57,775
ELECTRONIC PLATFORM / PROMOTIONAL EXPENSES	\$	45,295	\$	44,400	\$	895	\$	136,408	\$	91,388
OFFICIALS EXPENSE	\$	50,376	\$	42,000	\$	8,376	\$	22,515	\$	27,567
RULE BOOK EXPENSE	\$	44,500	\$	68,000	\$	(23,500)	\$	40,746	\$	41,776
PRINTING/MEMBER PUBLICATIONS	\$	30,000	\$	30,000	\$	-	\$	17,252	\$	42,699
ALL SCHOOL SUMMIT	\$	25,000	\$	2,500	\$	22,500	\$	-	\$	36,811
COACHING DEVELOPMENT AND TECHNOLOGY	\$	-	\$	-	\$	-	\$	-	\$	-
MIDDLE SCHOOL/ JUNIOR HIGH EXPENSES	\$	2,000	\$	5,000	\$	(3,000)	\$	-	\$	-
SPORTSMANSHIP	\$	3,000								
MISCELLANEOUS										
CORPORATE, PROMOTIONS & ENTERTAINMENT	\$	16,500	\$	15,000	\$	1,500	\$	6,466	\$	25,119
COURTESY CARDS EXPENSE	\$	3,500	\$	4,000	\$	(500)	\$	553	\$	3,420
T-SHIRT COMMISSION EXPENSE	\$	-	\$	21,587	\$	(21,587)	\$		\$	21,467
HALL OF FAME	\$	35,000	\$	30,000	\$	5,000	\$	-	\$	40,622
STAFF										
ADMINISTRATION SALARIES	\$	956,671	\$	954,831	\$	1,840	\$	993,348	\$	932,687
CLASSIFIED SALARIES	\$	387,892	\$	366,453	\$	21,439	\$	345,061	\$	375,923
PAYROLL TAXES AND EXPENSES	\$	25,402	\$	19,557	\$	5,845	\$	20,292	\$	20,145
PART-TIME SUPPLEMENTAL/OVER-TIME	\$	7,400	\$	1,500	\$	5,900	\$	-	\$	-
SICK/VACATION BUY BACK ACCOUNT	s	5.000	\$	2.000	s	3.000	\$	41.525	ŝ	83.502
EMPLOYEE INSURANCE/RETIREMENT (PERA)	\$	463,695	\$	477,267	\$	(13,571)	\$	465,893	\$	449,749
WORKERS COMP/UNEMPLOYMENT INSURANCE	\$	4,000	\$	2,500	\$	1,500	\$	4,016	\$	-

BUDGET WORKSHEET 2022-2023 PAGE 3

		OPOSED 022-2023	E	DOPTED BUDGET 021-2022	VA	UDGET RIANCE '21-FY22	FY	AUDIT 21 (COVID)		AUDIT FY19
ACTIVITIES	•		•		•	00.047	•	0.007	~	100.005
MUSIC	\$	131,241	\$	92,424	\$	38,817	\$		\$	133,025
SPEECH	\$	23,570	\$	27,738	\$	(4,168)	\$	10,310		38,283
STUDENT LEADERSHIP ESPORTS	\$ \$	208,025	\$ \$	31,823	\$ \$	176,202	\$ \$	(59)	ֆ Տ	142,607
ESPORTS	\$	11,500	Ф	8,000	à	3,500	ф	-	þ	-
SPORTS										
BASEBALL	\$	76,736	\$	62,000	\$	14,736	\$	38,983	\$	53,352
ASKETBALL	\$	289,440	\$	272,094	\$	17,346	\$	21,672	\$	265,837
ROSS COUNTRY	\$	34,500	\$	30,000	\$	4,500	\$	29,305	\$	30,949
ELD HOCKEY	\$	5,296	\$	4,250	\$	1,046	\$	4,846	\$	4,244
OOTBALL	\$	30,861	\$	23,717	\$	7,144	\$	14,555	\$	20,047
OLF, BOYS	\$	18,000	\$	16,240	\$	1,760	\$	18,208	\$	12,937
OLF, GIRLS	\$	16,500	\$	17,800	\$	(1,300)	\$	13,041	\$	18,037
YMNASTICS	\$	19,606	\$	17,824	\$	1,782	\$	16,927	\$	17,699
E HOCKEY	\$	64,607	\$	62,500	\$	2,107	\$	5,464	\$	59,736
CROSSE, BOYS	\$	18,500	\$	8,700	\$	9,800	\$	17,857	\$	8,296
CROSSE, GIRLS	\$	11,500	\$	10,000	\$	1,500	\$	10,837	\$	5,680
IING	\$	4,500	\$	4,500	\$	-	\$	3,059	\$	3,792
CCER, BOYS	\$	28,500	\$	30,143	\$	(1,643)	\$	23,128	\$	29,919
CCER, GIRLS	\$	22,500	\$	28,000	\$	(5,500)	\$	18,224	\$	28,005
FTBALL	\$	33,500	\$	29,336	\$	4,164	\$	16,962	\$	34,605
IRIT	\$	105,500	\$	102,148	\$	3,352	\$	41,456	\$	81,661
/IMMING, BOYS	\$	28,500	\$	22,000	\$	6,500	\$	13,995	\$	15,470
/IMMING, GIRLS	\$	34,500	\$	34,367	\$	133	\$	21,974	\$	35,441
NNIS, BOYS	\$	13,200	\$	15,000	\$	(1,800)	\$	14,579	\$	15,053
NNIS, GIRLS	\$	21,500	\$	23,000	\$	(1,500)	\$	13,580	\$	23,384
ACK & FIELD	\$	102,645	\$	112,000	\$	(9,355)	\$	97,757	\$	114,911
NIFIED BOWLING	\$	2,000	\$	4,500	\$	(2,500)	\$	1,180	\$	-
OLLEYBALL, BOYS	\$	12,500	\$	18,500	\$	(6,000)	\$	4,660	\$	-
OLLEYBALL, GIRLS	\$	141,153	\$	126,675	\$	14,478	\$	79,183	\$	117,807
RESTLING	\$	390,999	\$	358,036	\$	32,963	\$	58,106	\$	431,483
UB-TOTAL	\$	1,901,379	\$	1,593,315	\$	308,064	\$	616,116	\$	1,742,260
OTAL EXPENSES	\$	4,989,447	\$	4,581,776	\$	404,671	\$	5,313,768	\$	4,908,983
	\$	329,617	\$	288,489	\$	32,928	\$	(925,847)	\$	414,885
et Income %		6%		6%				-21%		8%

Constitutional Amendment Proposals

CONSTITUTIONAL PROPOSAL (Requires 2/3 vote for approval)

CON 1 – TWO LEGISLATIVE COUNCIL MEETINGS

AMEND THE CONSTITUTION AND BYLAWS to read:

Amend Bylaw 800.2 - Clarify 800.2 by adding:

Yes No

800. ORGANIZATION - LEGISLATIVE COUNCIL

Note - If passed, bylaws indicating only one Legislative Council will need to be clerically updated to reflect two (ex 1200, 1400, etc.).

800.2 MEETINGS - The Legislative Council shall meet one time a year to approve all Bylaw, Rules, Committee and Budget Reports except as set otherwise by the Board of Directors.

Exception:

The Legislative Council shall also meet each January (even year) to consider and vote on league and classification revisions as recommended and approved by the Classifications Appeals and League Organizing Committee (CLOC).

Rationale:

The exception will allow schools/programs that have successfully appealed their priorclassification and league placements to begin scheduling and planning prior to the start of the next two-year cycle. The elected representatives of the LC will participate in a majoritarian vote which may revise their previously approved report.

Pros:

Allows schools/leagues to receive a final decision on their placement for the next cycle CLOC Committee meeting will move to November (even years) for appeals. This will allow for the organization and membership communication of the CLOC report prior to the CHSAA Round-Table/Legislative Council meeting. Provides transparency and accountability with the membership on potential changes not previously approved by the Legislative Council in the preceding year. Aligns with equitable review, out-reach and discussion to include votes solely on changes to league/classification placements.

Cons:

Approved changes could disrupt the current formation of leagues/contracts/schedules.

Financial Impact:

None if held virtually

Page 25

(BOARD OF DIRECTORS)

(Requires 2/3 vote for approval)

CON 2 - Two Meetings of the Legislative Council (4A/5A JeffCo League 2A Mile High League)

Page 26

AMEND THE CHSAA CONSTITUTION AND BYLAWS to read:

Amend the CHSAA Constitution and Bylaws, 800.2 to read by deleting and replacing the following language:

yes no

800 ORGANIZATION – LEGISLATIVE COUNCIL

800.2 MEETINGS – The Legislative Council shall meet one time a year except as set otherwise by the Board of Directors. The Legislative Council shall meet in regular session two times each school year. The meetings shall be held in winter and spring, except as set otherwise by the Board of Directors.

Rationale:

Provides an additional layer of communication and transparency for the membership by facilitating additional conversation around potential changes to our memberships bylaws.

Pros:

Allows for the correction of any unforeseen and/or unintended consequences of bylaws that passed at the first Legislative Council Meeting. The more opportunities the Membership has to discuss/debate/vote on issues, the better our collective understanding of the impact our bylaws will have. Adds an additional layer of checks and balances.

Cons:

None.

Financial Impact:

Approximately \$30,000 for hotel accommodations, meals, mileage if held in-person

(Requires 2/3 vote for approval)

CON 3 - Rural Alliance – Legislative Council Member

(LPAA, YWKC, North Central)

AMEND THE CHSAA CONSTITUTION AND BYLAWS to read:

Amend the CHSAA Constitution and Bylaws, 800.3 to read by deleting and replacing the following language:

yes no

Page 26

800.		ORGANIZATION – LEGISLATIVE COUNCIL
800.3		HIP — Each primary league recognized by the Legislative Council shall be entitled to entative to the Legislative Council.
	800.31	Each primary league with 10 to 19 schools shall be entitled to an additional representative.
	800.32	Each primary league with a total student enrollment of 10,000 students (based on actual enrollment) shall be entitled to a total of three Legislative Council representatives.
	800.33	Each primary league with 20 or more schools shall be entitled to a total of four representatives.
	800.34	The superintendents of the state, through the Colorado Association of School Executives CASSA/CHSAA Superintendents' Council, shall elect three representatives to the Legislative Council. One of those representatives must be a 4A/5A representative.
	800.35	The school boards of the state, through the Colorado Association of School Boards, shall elect five representatives (one from each of the five geographic areas – North, South, East, West, and Metro Denver, based on CASB regions) to the Legislative Council.
	800.36	The Colorado Athletics Directors Association shall elect three representatives to the CHSAA Legislative Council. The representatives shall be elected board members of the CADA.
	<u>800.37</u>	<u>The Rural Alliance shall elect two representatives to the CHSAA Legislative</u> <u>Council.</u>
-		

Rationale:

We think the Rural Alliance should have representation on the Legislative Council.

Pros:

None

Cons:

None

Financial Impact:

Hotel accommodations, meals, mileage if held in-person.

(Requires 2/3 vote for approval)

CON 4 – Rural Alliance – Board of Directors Position

(LPAA, YWKC, North Central)

AMEND THE CHSAA CONSTITUTION AND BYLAWS to read:28

Amend the CHSAA Constitution and Bylaws, 810.11 to read by deleting and replacing the following language:

yes no

Page 28

810.	BOARD OF DIRECTORS

810.11 The Committee shall consist of the CHSAA Commissioner (as a non-voting member), the State Commissioner of Education or his/her/their appointee, the President of the Colorado Association of School Boards or his/her/their appointee, the President of the Rural Alliance or his/her/their appointee, a current elected member of the Colorado State Legislature appointed by the CHSAA Board of Directors, two (one principal, one superintendent) representatives of the Colorado Association of School Executives (CASE), the President and a member from each of the districts as established in 810.44 of this section. The President, during the final year of his/her/their term when his/her/their district is represented by a second Board of Directors member, shall vote only to break a tie of the committee.

Rationale:

We think the Rural Alliance should have CHSAA Board Representation, CHSAA Legislative Council Representation and CHSAA Board Advisory Committee Representation. In accord with CDE 83% of school districts in the state of Colorado are classified as rural. With such a large number of the districts in Colorado recognized as rural the Colorado Rural Alliance was created as an entity of rural school district striving to increase opportunities for rural students. Colorado Rural Alliance is an association that serves the 151 rural communities recognized by the state of Colorado much like the Colorado Association of School Boards (CASB) and Colorado Association of School Executives (CASE) does for its members. As both CASB and CASE have representatives on the board, it is the belief of the Lower Platte Athletic Association that Rural Alliance have representation on the CHSAA Board and the Executive Director of the Rural Alliance should hold a position as an advisory member role in the same manner as CASE and CASB Executive Directors.

Pros:

Ensure that a rural superintendent voice is always heard on important issues that impact activities across the state.

Cons:

None

Financial Impact:

Hotel accommodations, meals, mileage if held in-person.

(Requires 2/3 vote for approval)

CON 5 - Rural Alliance – Advisory Member

(LPAA, YWKC, North Central)

AMEND THE CHSAA CONSTITUTION AND BYLAWS to read:

Amend the CHSAA Constitution and Bylaws, 810.12 to read by deleting and replacing the following language:

no

yes

Page 29

810. BOARD OF DIRECTORS

810.12 The Board of Directors may approve advisory members to the Board of Directors along with members of the CHSAA administrative staff.

(a) Advisory members shall have all the rights and privileges of full members, including holding an office (except the administrative staff). Advisory members may not vote <u>and will</u> <u>include: CDE Commissioner (Katy Athes), CASB Executive Director (Cheri</u> <u>Wrench), CASE Executive Director (Bret Miles) and Rural Alliance Executive</u> <u>Director (Michelle Murphy).</u>

Rationale:

We think the Rural Alliance should have CHSAA Board Representation, CHSAA Legislative Council Representation and CHSAA Board Advisory Committee Representation. In accord with CDE 83% of school districts in the state of Colorado are classified as rural. With such a large number of the districts in Colorado recognized as rural the Colorado Rural Alliance was created as an entity of rural school district striving to increase opportunities for rural students. Colorado Rural Alliance is an association that serves the 151 rural communities recognized by the state of Colorado much like the Colorado Association of School Boards (CASB) and Colorado Association of School Executives (CASE) does for its members. As both CASB and CASE have representatives on the board, it is the belief of the Lower Platte Athletic Association that Rural Alliance have representation on the CHSAA Board and the Executive Director of the Rural Alliance should hold a position as an advisory member role in the same manner as CASE and CASB Executive Directors.

Pros:

Ensure that a rural superintendent voice is always heard on important issues that impact activities across the state.

Cons:

None

Financial Impact:

Hotel accommodations, meals, mileage if held in-person.

(Requires 2/3 vote for approval)

CON 6 - CHSCA Committee Members

AMEND THE CHSAA CONSTITUTION AND BYLAWS to read:

Amend the CHSAA Constitution and Bylaws, 1000 to read by deleting and replacing the following language:

yes no

1000	COMMITTEES

1000.2 ELIGIBLE MEMBERS – No more than 25% of a sports committee may be made up of coaches and the committee chairperson may not be a coach. The remainder of the committee shall be made up of any of the following: superintendents, district athletic directors, principals, athletic directors, activities directors, or other designated administrative personnel, including members of Boards of Education and members of private school governing boards. This restriction is not applied to CHSAA administrative and non-athletic activities committees.

1000.21 The Colorado High School Coaches Association (CHSCA) President will communicate and appoint one voting representative outside of the 25% of sports recognized sports by CHSCA. The representative will serve one term not to exceed three years.

Rationale:

Special Interest Groups as an arm of a state-wide organization impact greater at the committee level with appointed representation.

Pros:

CHSCA is a state-wide, coach advocacy association serving the entire state.

Organization would be recognized as a state-wide representative on sport committees.

A CHSCA voting representative has a broader voice for the sport through their elective process.

Cons:

Additional voting member.

Financial Impact:

Minimal if in-person meeting.

(Board of Directors)

Page 33

Administrative Amendment Proposals

ADM 1 – SENIOR STUDENTS ENROLLED IN COLLEGE COURSES	(BOARD OF DIRECTORS)
AMEND THE CONSTITUTION AND BYLAWS to read:	Page 46
Amend Bylaw 1710 - Update Exception under (c) PLAN A	
Yes No	

1710 GENERAL ELIGIBILITY REQUIREMENTS

EXCEPTION - Students who are seniors in their second semester, and are enrolled full time in at least 4 – 3 college credit approved academic courses, and who do not need additional courses to graduate will be considered full time students and will not need to enroll in additional elective credits to be eligible for participation during that semester.

Rationale:

This doesn't come up often, but the calls that come in usually involve students that a school would consider a full-time student despite not being enrolled in four 3 college credit approved courses or maybe they have three courses and a lab and the CHSAA office has to make an interpretation that may not be in line with the current wording of the bylaw. This gives local decisions back to schools in situations where honestly the academic eligibility of students who have completed their required credits early and are enrolled in college courses should not be in dispute if a school considers them to be full time.

Pros:

Allows schools/districts to determine full-time students in cases where they are enrolled in only college credit courses

Cons:

Some districts may have different standards, but again we're talking about second semester seniors who were diligent enough to not need additional high school credits.

Financial Impact:

None.

ADM 2 - COACH / SPONSOR REGISTRATION

AMEND THE CONSTITUTION AND BYLAWS to read:

No

Amend Bylaw 1620 & 1650 - Clarify 1620 and 1650 by deleting and adding:

Yes

1620. REGISTRATION/REQUIREMENTS OF COACHES & SPONSORS OF INTERSCHOLASTIC ACTIVITIES AND ATHLETICS

- 1620.1 Each year, by the <u>coach's</u> first <u>official practice (first official contact the coach has with</u> <u>student-participants during the official CHSAA season</u>) competitive date of each sports season, all member school athletic/activity directors must enter all of their athletic coaches and activity sponsors (music, speech, student leadership, etc.), regardless of level, rank, or pay, into the CHSAA Database. All first-year athletic coaches and activity sponsors, regardless of level, rank, or pay, must complete the CHSAA 1st Year Coaches Course.
- 1620.2 CDE licensed teacher who has coached a CHSAA sanctioned activity at a member school in thelast 3 years. These coaches do not have to take the 1st Year Coaches Course.
 - 1) Coaches who have coached a CHSAA-sanctioned activity at a member school in the last three years but are neither CDE-licensed nor a CHSAA certified coach. These coaches are required to-complete the 1st Year Coaches Course.
 - 2)—Coaches who have not coached a CHSAA sanctioned activity at a member school anytime within the last three years, regardless of CDE-licensure or not. These coaches are required to complete the 1stYear Coaches Course.

	1650.	COACHES REQUIRED TO ATTEND RULES MEETINGS
--	-------	---

1650.1 All varsity head coaches shall **participate** attend annually **in** a CHSAA approved rules clinic in their sport prior to the start of the first interscholastic **practice** contest.

Penalty: Coach placed on probation for first offense; restriction for subsequent offenses.

Rationale:

For safety and liability, it's best that your coaches have completed the CHSAA registration process prior to having contact with your students. If you hire a coach in the middle of the season, this bylaw will still work - it simply states that before they have contact with your students, they need to complete the requirements.

Pros:

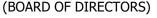
Ensures that your coaches have completed their mandatory CHSAA requirements prior to contact.

Cons:

May be quicker than some schools currently require.

Financial Impact:

None.



Page 42

ADM 3 – FALL REGAIN DATES

(BOARD OF DIRECTORS)

AMEND THE CONSTITUTION AND BYLAWS to read:

Amend Bylaw 1710 - Update Table of Fall Regain Dates

Yes No

1710 GENERAL ELIGIBILITY REQUIREMENTS

FALL REGAIN DATES The regain day is the Monday of the designated weeks: Boys' Golf Week 9 <u>8</u> Boys' Tennis Week 12 10 Gymnastics Week 12 11 Spirit Week 12 <u>11</u> Softball Week 13 <u>9</u> Field Hockey Week 13 11 Cross Country Week 13 10 Volleyball Week 14 11 Boys' Soccer Week 14 11 Football Week 14 11

WINTER & SPRING REGAIN DATES The regain day is the Monday of the designated weeks: Winter Week 20 Spring Week 36

EXCEPTION: Winter sport athletes who did not meet the eligibility requirements at the start of the first semester and did not participate in a fall sport shall use the Monday of Week 20 (first day of winter practice) to determine if eligibility is regained.

Rationale:

Adjust Fall Regain Dates so that the percent of weeks align from sport-to-sport.

Pros:

Percent of weeks a student must sit for each fall sport now align more equally.

Cons: None

Financial Impact: None. Page 47 & 48

(Requires majority vote for approval)

ADM 4 - Winter & Spring Regain Dates

(CSML South)

AMEND THE CHSAA CONSTITUTION AND BYLAWS to read:

Amend the CHSAA Constitution and Bylaws, 1710 to read by deleting and replacing the following language: Page 47

yes no

1710

GENERAL ELIGIBILITY REQUIREMENTS

WINTER & SPRING REGAIN DATES			
The regain day is the Monday of the designated weeks:			
Winter	Week 20-<u>25</u>		
Spring	Week 36 Baseball Girls' Golf Boys' & Girls' Lacrosse Girls' Soccer Boy's Swim & Dive Track & Field Boys' Volleyball	Week 39 Week 29 Week 38 Week 38 Week 37 Week 39 Week 38	

Rationale:

Provides alignment for all sport seasons: All seasons student-athletes get 35%-ish of the season to regain their eligibility.

Pros:

Create equity amongst all students regardless of access to summer school and whether or not they do a Fall sport. In addition, helps create equity regardless of access to summer school/credit recovery options, especially if cost is a barrier. Provides alignment for all sport seasons: All seasons student-athletes get 35%-ish of the season to regain their eligibility

Cons:

None

Financial Impact: None.

(Requires majority vote for approval)

ADM 5 - Transfer – 50% of Sport Season

AMEND THE CHSAA CONSTITUTION AND BYLAWS to read:

Amend the CHSAA Constitution and Bylaws, 1800.1 to read by deleting and replacing the following language:

yes no

1800.	TRANSFER

A student who establishes his/her/their high school eligibility at any high school and subsequently transfers, will be ineligible for varsity competition for 365 days from the date of their transfer, for the first 50% of the sport season, in the any sports-they participated in a practice, contest, scrimmage or foundation game during the last 365 days.
 NOTE: A school in this instance refers to a home school, charter school, online school or inseat instruction.

Rationale:

Allowing students who transfer the ability to participate in 50% of their varsity sports season supports goals of school choice and engagement, providing an opportunity for students to establish themselves as a positive part of their new school's culture.

Pros:

- * Provides a compromise in terms of participation for students who transfer during their high school career.
- * It supports school choice
- * Provides equity for students across economic situations.
- * Supports students who may not have a choice in changing their school, but who do not meet hardship standards.

Cons:

- * Is not as strong as a deterrent for transfers as current 100%.
- * Current language is fairly new and impacts may not be fully understood at this time.
- * Transfers could impact students already established in a program.

Financial Impact:

None.

(Denver, Foothills)

Page 60

(Requires majority vote for approval)

ADM 6 - Transfer – Athletic Motivated – Burden of Proof

(BOARD OF DIRECTORS)

Page 60

AMEND THE CHSAA CONSTITUTION AND BYLAWS to read:

Amend Bylaw 1800.3, clarify 1800.3 (c) by deleting current language and replacing it with the following:

yes no

1800. TRANSFER

Under no circumstances may a school transfer that is motivated by athletic considerations be considered a bona fide family move. The student shall have the burden to prove by clear and convincing evidence that athletic participation at the new school was no more than an incidental consideration.

<u>Transfers that are motivated by athletics per the sending AD statements, parent/legal</u> guardian of the transfer have the burden of proof to provide clear and convincing evidence that the transfer was not motivated by varsity considerations or athletics.

Rationale:

Removing "Under no circumstances" allows a league, the Commissioner and/or an Appeals Committee more flexibility to review all circumstances/documentation of the transfer even if the sending statements are athletic in nature.

Pros:

All parties reviewing the Bona Fide Move criteria will operate under the same provisions as stated in the Bylaw. Transfer parents have the burden of proof, not the ADs.

Cons:

None

Financial Impact:

None.

(Requires majority vote for approval)

ADM 7 - Sport Specific Specialized Training

(BOARD OF DIRECTORS)

AMEND THE CHSAA CONSTITUTION AND BYLAWS to read:

Amend the CHSAA Constitution and Bylaws, clarify 1850 by deleting/adding the following language:

yes no

Page 69

1850 TRANSFERS FOR SPECIALIZED SPORT TRAINING TRANSFERS <u>TO AND</u> PARTICIPATION IN SPORT SPECIFIC-SPECIALIZED SPORTS TRAINING FACILITY

Any student who attends/transfers schools in order to take part in a specialized sport training school will not be eligible for interscholastic competition in that sport(s).

A student who attends or transfers to a specialized sports training facility or competes with a program sponsored by a specialized sports training facility is ineligible for varsity interscholastic competition at a CHSAA member school in the sport sponsored by that facility.

A "specialized sports training facility" is a non-school program or organization intended to develop elite athletes through extended practice, training, competition, and travel programs. These facilities provide specialized sports competitive teams or rosters composed of high school athletes from diverse locations and residences, with the purpose of maximizing their sports training and competition opportunities. Specialized sports training facilities are not eligible to be members of CHSAA and operate outside of the recognized programs of CHSAA member schools. The facility's practice, training, competition, and/or travel programs exceed the opportunities of education-based CHSAA member school programs. These facilities do not typically offer a high school academic curriculum, but enroll their athletes in on-line school curricula.

By way of examples, the following criteria may be considered when determining a student's eligibility under this Bylaw:

- <u>The specialized sports training facility or affiliated personnel solicit or encourage</u> <u>students to enroll or transfer their academic enrollment as a condition of</u> <u>participating in the facility's training, practice, competition, and/or travel programs.</u>
- <u>The student transfers to or from his/her residence without his/her parent or legal</u> <u>guardian.</u>
- <u>The student's parent or legal guardian relinquishes temporary custodial rights to the</u> <u>facility or any associated personnel or individual.</u>
- <u>The student resides in a temporary residence secured or facilitated by the facility or</u> <u>any associated personnel or individual.</u>
- <u>The student's parent or legal guardian provides financial remuneration to the facility</u> or any associated personnel in order to participate in the facility's program.

Students who are ineligible under this Bylaw will not have varsity eligibility at a CHSAA member school at any time during their participation at a specialized sports training facility.

NOTE:

Students in violation of bylaw 1850 will not have varsity eligibility at any time during their interscholastic participation at a member school. A Hardship Waiver can be filed, if clear and convincing documentation that varsity athletics isn't the primary factor for participation.

Rationale:

Per the Association's Mission Statement, "*In pursuit of educational excellence, the Colorado High School Activities Association strives to create a positive and "equitable" environment for all participants.*" We all support choices by parents and students to participate in year-round or extended specialized sport programs for their athletic aspirations. The increase in enrollments and transfers to and from these elite and singularly focused sport programs for in-state, out-of-state or international participants requires that our Bylaws are reinforced to support the CHSAA mission and to set a definitive standard for ensuring equitable participation and opportunities for all students.

Pros:

Provides more clarity and checkpoints for determining participation in a "club" vs. specialized training/elite competitive program for students that would participate (in-state or as a transfer) in member school's sanctioned programs.

The changes will reflect in the eligibility platform with a series of drop-down questions (to assist ADs in identifying) students attending a school without a program and requesting athletic participation or has trained/competed in a non-high school program in the last academic year.

Cons:

Students participating in extended elite, specialized programs or teams as defined will not receive varsity eligibility at a member school in that sport during their high school participation.

Financial Impact:

None.

ADM 8 - NAME, IMAGE & LIKENESS

NO

(BOARD OF DIRECTORS)

AMEND THE CONSTITUTION AND BYLAWS to read:

Amend Bylaw 2000 - Clarify 2000.13 by adding:

YES

2000.

Page 73

AMATEUR STATUS

2000.2 NAME, IMAGE & LIKENESS: Student-athletes will be prohibited from monetizing their name, image and likeness with the use of their school's uniform, equipment, logo, name, proprietary patents, products and/or copyrights associated with a CHSAA member school either in public, print or social media platforms.

Note: A student-athlete forfeits their amateur status in a sport by signing a professional playing and/or endorsement contract of monetary value or other compensation.

Rationale:

Proactive bylaw to align with the recent decisions at the NCAA level that would impactour amateur status bylaw.

Pros:

Provides written direction on what would be allowable under the NIL aligned with education-based participation. High school sports are about the promotion of teams, not an individual's own pursuit of exposure/excellence. It also places equitable parameters on schools and programs that may also profit from individualized promotions of their student-participants. Supports current member bylaws regarding education-based participation, amateur status and representation of high school programs as a privilege.

Cons:

Prohibits elite athletes from monetizing their name, likeness and image through their affiliation with their high school.

Financial Impact:

Potential benefit for the student-participant as long as it's appropriate representation.

(Requires majority vote for approval)

ADM 9 - Sunday Contact

(4A/5A JeffCo League)

AMEND THE CHSAA CONSTITUTION AND BYLAWS to read:

Amend the CHSAA Constitution and Bylaws, 2310.5 to read by deleting and replacing the following language:

yes no

2310.5

Page 88

SUNDAY CONTACT

EXCEPTION 4 – Coaches in all sports are allowed to have Sunday contact with players within their program who have exhausted their eligibility. Allowing coaches to coach their seniors.

Rationale:

This clarification allows coaches to coach their players (former) on Sundays after the player has exhausted his/her eligibility. For example, at the conclusion of the volleyball season, a coach would have the opportunity to coach his/her senior volleyball player on Sunday during a club tournament.

Pros:

The main benefit of this proposal is for the Senior athletes. This allows the athlete to have NO restrictions on participation beyond their final CHSAA season. Another benefit is that there are many CHSAA coaches choosing to leave CHSAA to coach outside of the CHSAA umbrella due to the "Sunday Rule" limitations. This proposal may prove to be a small step in retaining high quality coaches.

Cons:

None

Financial Impact: None.

Athletic Amendment Proposals

ATH 1– BASKETBALL ROSTERS

AMEND THE CONSTITUTION AND BYLAWS to read:

Amend Bylaw 3000 - Clarify 3040 by deleting and changing:

Yes No

3040. ROSTER LIMITATION

3010. Not more than Only 14 12 students may be certified to play on a team, with expenses allotted for 10 players, in the post season in district, regional, and state competition.

Rationale:

The basketball roster limits are outdated, and the current practice allowed by the bulletin does not reflect the bylaws. 14 players align with written approval and gatelists and also mirrors the volleyball allowance.

Pros:

Allows for our student-participants to have equitable opportunities to participate across several sports.

Cons:

Allows for additional participants during playoffs which will incur additional expenses for the schools.

Financial Impact:

Potential increase although 14 players has been already allowed for several years now.

(BOARD OF DIRECTORS)

Page 111

ATH 2- SKIING

(BOARD OF DIRECTORS)

Page 116

AMEND THE CONSTITUTION AND BYLAWS to read:

Amend Bylaw 3800.1 - Clarify 3800.1 by deleting and adding:

3800.1 Competition shall be from December 1 or from a different start date due to weather conditions, until the date indicated by each school, or until the final state championship race. NOTE: The CHSAASki League may hold league championships after the state championship based upon venue availability.

Rationale:

It is extremely difficult to find state venues, and dates that work for ski areas to host. This change will allow for some students to participate after the state championship date if the league has championship races they would like to offer. Ex: Skimiester championships. Right now competition is limited to about 4 races per student athlete.

Pros:

Allows for our student-participants to have an additional opportunity to participate and compete.

Cons:

Allows for participation after the state championships.

Financial Impact:

None

ATH 3 – SPIRIT SEASON

(BOARD OF DIRECTORS)

Page 119

AMEND THE CONSTITUTION AND BYLAWS to read:

Amend Bylaw 4110 - Season of Sport

Yes No

4110.	SEASON OF SPORT

A spirit sport season shall begin on the Monday of Week 6 (NFHS calendar). The first scrimmage date shall be on the Saturday of Week 6, and the first competition shall be on the Thursday of Week 7. The season shall run until the final state championships. The primary spirit seasons are fall and winter with a secondary spring sport season allowed as determined by the local school/district.

Rationale:

To clarify that spirit teams can continue to support winter and spring activities in or out of competition. It also protects liability coverage as these teams represent their schools/programs. A schoolcan determine the appropriate length of season.

Pros:

To align with current practices as outlined for identifying spirit seasons. Eliminates language that the state competition ended spirit opportunities that extend through culminating events in the winter.

Cons:

No cons as this clarification has been requested by our school administrators/coaches.

Financial Impact:

None

ATHLETIC PROPOSAL

(Requires majority vote for approval)

ATH 4 – Tennis Additional Tournaments

AMEND THE CHSAA CONSTITUTION AND BYLAWS to read:

Amend the CHSAA Constitution and Bylaws, 4320 to read by deleting and replacing the following language:

yes no

4320	MAXIMUM MATCHES INDIVIDUAL

4320. No student may participate in more than 9 <u>8</u> matches and three <u>4</u> tournaments or <u>10 9</u> matches and two <u>3</u> tournaments or <u>11 10</u> matches and one <u>2</u> tournaments, or <u>12 11</u> matches and no <u>1</u> tournaments <u>or 12 matches and no tournaments</u>, exclusive of regional and state meets.

Rationale:

Given the brevity of the tennis season and the proposed new format of a dual and individual state championship the addition of a tournament will allow teams to better schedule their programs. This proposal does not increase total contests, simply allows for an additional tournament.

Pros:

Allows additional scheduling flexibility, increase in tournaments results decrease in travel.

Cons:

None

Financial Impact:

Positive financial impact for the membership and/or Association. The additional tournament will decrease travel expenditures. (Pikes Peak)

Page 122

ATH 5 – BOYS' VOLLEYBALL

(BOARD OF DIRECTORS)

Page 124

AMEND THE CONSTITUTION AND BYLAWS to read:

Amend Bylaw 4600.2 - Clarify 4600.2 by deleting and adding:

Yes	No

4600.2. BOYS VOLLEYBALL

4600.2 The boys' volleyball season shall begin on the Monday of Week <u>34</u> 35 (NFHS calendar). The first scrimmage date shall be on the Saturday of Week <u>34</u> 35, and the first competition shall be on the Thursday of Week <u>35</u> 36. The season shall run until the final state championships.

Rationale:

Currently the boys regular season is 8 weeks compared to the girl's 12-week regular season. We are hoping to start one week earlier (since weather will not impact) as well as move back the state championships one week.

Pros:

Allows for our student-participants to have a more equitable volleyball season.

Cons:

Possible indoor venue conflicts for schools who offer boys volleyball and have basketball teams in he playoffs.

Financial Impact:

None.

Activity Amendment Proposals

ACT 1 – ESPORTS

(BOARD OF DIRECTORS)

Page 127

AMEND THE CONSTITUTION AND BYLAWS to read:

Amend Bylaw 4800 Esports - Clarify 4800 by deleting and adding:

Yes No

4800. CLASSIFICATION PARTICIPATION SEASON OF ACTIVITY

This competitive activity will be added for the 2022-2024 cycle. Bylaws for esports will be voted upon and approved at the 2022 Legislative Council meeting.

Esports will have two competitive seasons.

4810. ELIGIBILITY

A student shall be eligible to represent their school as part of an esports team, as sanctioned by the CHSAA, if such student meets the following requirements:

<u>Eligibility checks should model those conducted for Activities at the local/district level.</u> <u>Schools/districts can adopt a stricter standard of eligibility for esports per bylaw 1720.</u>

CHSAA Bylaws 1720 (Stricter Standards), 1720 (Conduct), 1790 (Co-op Programs), with the requirement that during the period of participation the student must be enrolled in courses that offer, in aggregate, a minimum of 2.5 Academic units per semester, shall apply to students participating in esports.

<u>4810.1 NOT REQUIRED - Schools are not required to include the names of esports</u> participants on semester eligibility lists submitted to CHSAA.

4820. AWARDS

No school or representative shall be allowed to give or to receive an esports award for their individual efforts that exceeds the value of over \$20.00 (excluding engraving).

4830. AMATEUR STANDING

Esports competitors must adhere to the following bylaw regarding amateur status: CHSAA Bylaw Article 20 (Amateur Standing)

Rationale:

This clarifies the baseline for eligibility for esports. Also, this allows for schools to establish astricter standard and follows the CHSAA Bylaws language around amateur standing and awards.

Pros:

As we begin our first year of esports (2022-23), there is language available to our membership. This also gives our esports committee room to grow the esports bylaws in the future.

Cons: None

Financial Impact: None

ACT 2 – STUDENT LEADERSHIP

AMEND THE CONSTITUTION AND BYLAWS to read:

Amend Bylaw 5100 Student Leadership - Clarify 5100 by deleting and adding:

Yes No

5100.	ORGANIZATION

5100.1 The CHSAA President approves a committee consisting of sponsors and administrators which will provide representation for the school student leadership organizations across the state.

5100.2 RESPONSIBILITIES:

- Link between CHSAA and schools
- Coordinate/Communicate State Student Leadership Activities
- Provide training for students and advisors
- Provide accountability for state activities
- Make Student Leadership a priority in the schools of Colorado
- Be responsible for the value of leadership in schools
- Provide tools, resources and motivation for advisors
- Provide meaning, purpose and empowerment for all school student leadership programs.
- 5100.3 COLORADO STATE STUDENT REPRESENTATIVES Selected at the State Student Leadership <u>Advisor "U"</u> Fall Conference by the Student Leadership Committee via a review of completed studentapplications.

Duties include: Attend two formal meetings (one to be held at the summer camp and the other to be held **prior to the first Fall Summit** at the fall conference) **attend** and be a non-voting member of select CHSAA committees **and those duties outlined as a result of the formal meetings.** as assigned.

5100.4 ANNUAL PROGRAMS

- CHSAA State Student Leadership Conference
- Fall Summits
- Inter-league Summits
- Advisor "U"

5110. MEMBERSHIP

All CHSAA members are automatically members of the Student Leadership Division. A<u>n</u> additional registration fee is charged to those schools sending delegates to the State Student Council LeadershipConference, **Advisor "U"**, and the State Student Leadership **Fall** Summits.

(BOARD OF DIRECTORS)

Page 132

5120. GENERAL ELIGIBILITY APPLIES

5120.1 A student shall be eligible to represent his/her/their school in student leadership activities sanctioned by the CHSAA if such student <u>meets the following requirements:</u> is enrolled in coursesthat offer an aggregate minimum of 2.5 Academic units per semester.

Schools may also impose the following: a. CHSAA Bylaw 1710b (Conduct) b. CHSAA Bylaw 1720 (Stricter Standards) c. CHSAA Bylaw 1790 (Co-op Programs)

CHSAA Bylaws 1710 (General Eligibility), 1720 (Stricter Standards), and 1790 (Co-op Programs), shall apply to students participating in the following events: CHSAA State Student Leadership Conference, Fall Summits, Inter-league Summits, State Representative Nominations.

The general eligibility rules of the CHSAA as outlined in the following:

- <u>CHSAA Bylaw 1700 (Privilege)</u>
- <u>CHSAA Bylaw 1710 (General Eligibility)</u>
- <u>CHSAA Bylaw 1720 (Stricter Standards) shall apply to students selected as Colorado</u> <u>State Student Representatives</u>
- <u>CHSAA Bylaw 1790 (Co-op Programs)</u>

For all other Student Leadership participation, Rules 1720 (Stricter Standards), and 1790 (Co-op Programs), shall apply in conjunction with the requirement that during the period of participation the student must be enrolled in courses which offer, in aggregate, a minimum of 1.0 Academic units per grading period (Quarter/Semester).

NOT REQUIRED - Schools are not required to include the names of Student Leadership participants on semester eligibility lists submitted to the CHSAA.

Rationale:

Student Leadership needed to clarify a baseline standard so that member schools could, if they wanted to, establish a stricter standard for their programs. Student Leadership also needed to clean up terminology that was used in different ways, in different programs/brochures, with the same meaning. Student Leadership needed to clarify the process for selection of Representatives.

Pros:

This change will clear up the use of terminology that defines Student Leadership events. This will also provide our schools with an access point to create their stricter standard, if they choose to implement one.

Cons:

No cons, as this cleans up all of the conflicting terminology and establishes deadlines for Representatives.

Financial Impact:

None

Committee Reports

CHSAA LEGISLATIVE COUNCIL COMMITTEE REPORT March 30, 2022

BUDGET/PROPERTY ADMINISTRATION FIRST READING

Curt Wilson

Chair

CR 1

I. MAJOR CHANGES:

- A. Membership and Participation Fees to remain at 2.5% through the 2023-2024 competitive year.
- B. Approved the 2022-2023 Budget Projections as presented.
- C. Approved Unused Personnel Policy regarding staff accruing sick days. The revised policy will lessen the financial impact to the operating budget when staff member retires and/or leaves employment.

II. <u>RATIONALE:</u>

- A. It is the members responsibility to assist in rebuilding reserves that have been negatively impacted by the pandemic, facility operation increases, capacity decreases and legal challenges.
- B. The Association is returning to pre-pandemic financials while still conserving expenses to replenish reserves depleted by the negative impact of COVID-19 protocols and the 2017 lawsuit judgement. Priority fiscal investments for 2022-2024: officials' outreach recruitment promotions, sportsmanship education, liability coverage/protection, technology updates/development.
- C. The approved policy will lessen the negative financial impact to the operational budget when compensating retirees or employees departing the Association.

III. ANALYSIS OF BUDGETARY ITEMS

- A. Analysis TP & F forms/percentages on profit/loss and revenue share after expenses.
- B. PPP Loan Forgiveness, \$389,000 to be forgiven.
- C. Audit Final Reading Clifton Larsen Allen, LLC. Report to Budget Committee on 3/30/22.

Budget/Property Administration Committee Report Page 2

D. Assistant Commissioner Jenn Roberts-Uhlig, provided a corporate report that showed the continued relationship with our corporate partners. Jenn will focus her efforts on securing sponsors in the categories: healthcare, banking/financial, sporting goods, and highway safety.

IV. PROPERTY ADMINISTRATION:

N/A

V. INFORMATIONAL ITEMS:

- A. Budget Committee approved the 3% variable salary increase as recommended by the salary committee. The Budget Committee approved dissemination of percentages per reassigned responsibilities which will increase due to new administration on-boarding.
- B. Committee members Rick Mondt and Curt Wilson recommended that the Board of Directors and CHSAA staff continue discussions on salary increases as operational budget trends upward.
- C. The Budget Chair/Committee commended the Commissioner regarding financial transparency and budgetary oversight and completion of recovery initiatives.
- D. Committee also commended commissioner and staff on the reduction of internal expenditures in response to the pandemic. All thanked Sarah for her leadership and expertise.
- E. Budget Committee recommended that the CHSAA Commissioner work with the Association's insurance broker on the ability to increase the Association's indemnification limits on directors/officers.

VI. <u>COMMITTEE MEMBERS:</u>

Curt Wilson, Chair, Superintendent, North Conejos School District John Andrew, Denver Public Schools Jackie Crabtree, Salida School District Don Haddad, St. Vrain Valley School District Gwen Hansen-Vigil, Eaglecrest High School James Hill, Boulder High School Rick Mondt, Briggsdale School District Casey Powell, Aurora Public School District Dave Tecklenburg, Lamar School District Josh Trahan, Pine Creek High School

CHSAA LEGISLATIVE COUNCIL COMMITTEE REPORT February 22, 2022

CLASSIFICATION AND LEAGUE ORGANIZING COMMITTEE

Clay Abla, Littleton School District

Chair

I. MAJOR CHANGES:

- A. Approved New Leagues (III, A-F)
- B. Approved New School Placement North Fork High School
- C. Approved Classification Placement Wray High School
- D. Approved CLOC Committee Appeals (1510.4) (IV, A-H)

II. <u>RATIONALE:</u>

- A. Per Member Bylaw 610, the CLOC Committee must approve league changes.
- B. North Fork High School Administration appealed their placement with considerations and documentation of a "new school" not as a co-op or an educational institution with combined enrollments as originally placed.
- C. Wray High School Administration formally appealed to remain in their 2021 placement as revised after the 2021 Legislative Council by internal administration.

III. LEAGUE CHANGE REQUESTS/APPROVALS

- A. Atlas Prep to Tri-Peaks for Girls' Volleyball, Boys' & Girls' Basketball
- B. Hinkley, Rangeview & Vista Peak to Denver Prep League from EMAC
- C. Sky View Academy to Mile High League from Metropolitan
- D. The Academy to Metropolitan to Frontier
- E. Westminster to Denver Prep from EMAC.
- F. Bishop Machebeuf to Mile High from Metropolitan

CR 2

IV. <u>CLOC APPROVED APPEALS</u>

- A. Centaurus Boys'/Girls' Basketball (5A)
- B. Faith Christian Academy Boys'/Girls' Basketball (3A)
- C. Stargate Boys'/Girls' Basketball (3A)
- D. Heritage Christian Boys'/Girls' Track & Field (2A)
- E. Severance Boys'/Girls' Soccer (4A)
- F. Golden Boys' Tennis (4A)
- G. Far Northeast Regional Co-Op (multi-class)
- H. Centaurus Softball (3A)

V. INFORMATIONAL ITEMS:

- A. Committee discussed development options withing rSchool that increases notification of process/preservation outline when appeals are submitted.
- B. The following will be added as a note under Member Bylaw 1500.21

Note: The Classification, Appeals and League Organizing Committee (CLOC) when hearing and voting on appeals will consider the criteria as outlined in this member bylaw. The only objective criteria is to classify all schools by hard non-negotiable, CDE numbers. Our Membership voted (approved) to allow the CLOC Committee to consider and apply additional criteria (per Member bylaw) on a school-by-sport specific basis.

VI. <u>COMMITTEE MEMBERS</u>:

Clay Abla, Chair, Caleb Coats, STRIVE Prep Schools, John Cure, Wray High School,

Shawn Graves, Elbert High School, Richard Judd, Kent Denver, Mark Lowther, Fowler High School, Elly Naill, Pueblo East High School, Dr. Leslie Nichols, Gunnison School District, Dr. Keith Owens, Fountain Fort Carson School District, Mike Page, Plateau Valley School District, Patrick Simpson, Jefferson County School District, Dr. Diana Sirko, Mesa County School District, Gabe Trujillo, Westminster School District, Terita Walker, Denver East High School, Randy Holmen, Advisory Member

CHSAA LEGISLATIVE COUNCIL COMMITTEE REPORT October 6, 2021

COACHES EDUCATION COMMITTEE

Chair: Jesse Shawcroft

CR <u>3</u> Report No.

I. MAJOR CHANGES FROM LAST YEAR'S REPORT:

A. None

II. <u>RATIONALE:</u>

Α.

III. FINANCIAL IMPACT:

Α.

IV. INFORMATIONAL ITEMS:

- A. Will work with CHSCA on possible continuing education for coaches
- B. Potential First-Year Coaches Course thru/partnered with CHSCA
- C. Discussion around the You Can Play & Sports Equity Foundation and potential pieces of training in the future

V. QUALIFYING FORMAT AND LEAGUE ASSIGNMENT BY CLASS

N/A

VI. <u>COMMITTEE MEMBERS</u>:

Jesse Shawcroft, Centauri (Chair) Becky Mudd, (CHSCA) Rock Canyon Abram Ziemer, Faith Christian Ryan Bishop, Boulder Nic Troupe, Pinnacle Al Melo, Harrison Dick Katte, CHSCA Cori Kassib, Clear Creek

CHSAA LEGISLATIVE COUNCIL COMMITTEE REPORT January 19, 2022

EQUITY

Derek Chaney, Douglas County

Chair

CR 4

I. MAJOR CHANGES FROM LAST YEAR'S REPORT:

A. No major changes

II. <u>RATIONALE</u>:

A. None

III. FINANCIAL IMPACT:

A. None

IV. INFORMATIONAL ITEMS:

- A. The CHSAA Equity Committee strongly recommends schools and districts including an Inclusive Coach Training for all coaches through the organization, "You Can Play." This training's mission is to ensure that students feel safe and included when they participate in sports and activities. You Can Play seeks to challenge the culture of locker rooms and spectator areas by developing a culture of respect, in ever player, coach and fan.
- B. February 2, 2022 is the National Girls and Women in Sports Day and we encourage schools to celebrate the extraordinary achievements of their female coaches, participants, and officials.
- C. The CHSAA Equity Committee, along with the CHSAA Board of Directors, continually ensures that our Equity and Transgender bylaws and policies are in line with current state regulations. Many states look to Colorado for recommendations and advice regarding these topics.
- D. The CHSAA Equity Committee strongly supports the efforts of Special Olympics Colorado in particular, Unified Sports, which offers opportunities for all levels of participants.

V. <u>COMMITTEE MEMBERS</u>:

Derek Chaney, Douglas County; Leroy Lopez, Evergreen; Traci Weisensee, Limon; Jamelle Austin, DSST-GVR; Eric Hahn, Alameda International; Jean Incitti, Cherokee Trail; Chase McBride, St. Vrain SD; Dave Craddock, Pueblo Centennial; Al Everett, Swallows Academy.

CHSAA LEGISLATIVE COUNCIL COMMITTEE REPORT October 6, 2021

ESPORTS

Shawn Collins, Chairperson

Chair

I. MAJOR CHANGES FROM LAST YEAR'S REPORT:

A. Season calendar and rules were established.

II. <u>RATIONALE:</u>

A. None.

III. FINANCIAL IMPACT:

A. Local Host championship site venue fees and trophies for champions and plaques for runner-up.

IV. <u>DATES:</u>

- A. Fall Season Dates: Preseason: 9/6 9/16 Regular Season: 9/20 11/11
 Thanksgiving Break: 11/22 11/26 Playoffs: 11/15 11/29
 Final Four Round and Fall State Championships: 12/3 at Local Host in Lakewood
- B. Spring Season Dates: Preseason: 1/17 1/24 Regular Season: 2/1/22-3/28/22
 Playoffs: 4/4/22-4/18/22
 Final Four Round and Fall State Championships: 4/22 at Local Host in Lakewood

V. <u>NOTES</u>:

Season dates and games offered may vary slightly based on the needs of the schools and teams.

VII. INFORMATIONAL ITEMS:

- A. Fall Games League of Legends & Rocket League
- B. Spring Games Smash Brothers & Madden
- C. There are fees associated with PlayVs.

VIII. <u>COMMITTEE MEMBERS:</u>

Shawn Collins,	Chair, Arvada West, 2024	Tyler Hufford	Walsh, 2024
Gina Gutierrez	Strasburg, 2024	Tim Roettgen	Wray, 2024
Jose Martinez	Bear Creek, 2024	Alexandra Bak	Cherry Creek, 2024
Brian Davenport	Regis Jesuit, 2024	Thomas	Harrison, 2024

CR 5

CHSAA LEGISLATIVE COUNCIL COMMITTEE REPORT November 18, 2021

OFFICIALS' FEES

Mike Book, Wiggins High School

CR 6

Chair

I. MAJOR CHANGES/RECOMMENDATIONS FROM LAST YEAR'S REPORT:

- A. The Legislative Council in April 2019 approved a Denver and Colorado Springs Metro area schools \$6 travel stipend for sport officials registered in those areas for the 2020-2022 Cycle and \$10 to start in the 2022-2024. The stipend is paid once per day to an official regardless of the number of assignments at a site.
- B. The 2% Cost of Living Adjustment to increase fees across board for all sports, approved in 2020 for10 years, continues in effect. See the Officials' Fees Report attached to this report. Here is the link to access it on the CHSAAnow.

https://chsaanow.com/documents/2021/12/9//Officials Fees Excel File Only 2020 202 9 Revised.pdf?id=798

II. <u>RATIONALE:</u>

- A. Keeps pace with national and contiguous state travel fees paid to officials.
- B. Keeps pace with national and contiguous state game fees paid to officials.

III. FINANCIAL IMPACT:

- A. Yes, the travel stipend is increased from \$6 to \$10 (Metro Denver and Colorado Springs areas only).
- B. Yes, at least a 2% annual increase for all schools.

IV. OTHER ITEMS FOR LEGISLATIVE COUNCIL ACTION:

- A. Tournament Fees During regular season play, leagues and schools have the option to establish tournament fees with officials' groups unless specified elsewhere in the above fee schedule. Those fees must be stated on contracts sent to officials prior to the tournament.
- B. CHSAA Statewide Mileage Payments
- All schools pay \$.40/mile round trip (zip code to zip code). The official must have traveled 20 or more miles one way to be paid full round-trip travel mileage. (i.e. An official's oneway mileage to contest school is 21 miles. School pays 42 miles X \$.40, for a total of \$16.80)

Exception to #1 above. Denver & Colorado Springs schools pay one \$6 travel stipend to each official regardless of the number of assignments at one site per day. <u>2020-2022</u>,

<u>Denver/Colorado Springs schools pay a \$6 travel stipend.</u> 2022-2024, Denver/Colorado <u>Springs schools pay a \$10 travel stipend.</u> The mileage travel stipend is paid to an official for one or more assignments per day at a school for all levels. This stipend was approved in at the 2019 Legislative Council Meeting.

Denver Metro League schools listed pay \$6 travel stipend starting 2020 and a \$10 stipend starting 2022.

<u>Confluence</u> – Aurora West, DSST – Byers, DSST – GVR, Eagle Ridge Academy, Ridge View Academy, Strive Prep – Smart, Victory Prep, William Smith

Colorado – Alameda, Arvada, Englewood, Riverdale Ridge, Skyview

<u>Jefferson County</u> – Arvada West, Bear Creek, Chatfield, Columbine, Dakota Ridge, D'Evelyn, Golden, Green Mountain, Lakewood, Pomona, Ralston Valley, Standley Lake, Wheat Ridge, Valor Christian

<u>Denver</u> – Abraham Lincoln, Denver East, Denver North, Denver South, Denver West, Far Northeast, George Washington, John F Kennedy, KIPP – Northeast, Strive Prep – RISE, Thomas Jefferson

<u>Continental</u> – Castle View, Chaparral, Douglas County, Heritage, Highlands Ranch, Legend, Mountain Vista, Ponderosa, Regis – Boys, Regis – Girls, Rock Canyon, ThunderRidge

<u>East Metro</u> – Adams City, Aurora Central, Brighton, Gateway, Hinkley, Northglenn, Prairie View, Rangeview, Thornton, Vista Peak, Westminster

Front Range – Boulder, Broomfield, Fairview, Horizon, Legacy, Monarch

<u>Frontier</u> – The Academy, Arrupe Jesuit, Bruce Randolph, Jefferson, Kipp Denver, Pinnacle, Sheridan

<u>Metro</u> – Colorado Academy, Faith Christian, Jefferson Academy, Kent, Lutheran, Machebeuf, Manual, Peak to Peak, Prospect Ridge, Skyview, St. Mary's Academy, Stargate

<u>Centennial</u> – Arapahoe, Cherokee Trail, Cherry Creek, Eaglecrest, Grandview, Mullen, Overland, Smoky Hill

<u>Mile High -</u> Denver Academy, Denver Christian

All Colorado Springs Schools(except Woodland Park) that pay officials selected from the Colorado Springs Officials Association

- C. Since games crews of officials are expected to carpool, only ONE driver will be paid the mileage reimbursement for each contest. It will be paid to the official on the crew who travels the farthest. Issues with multiple drivers should be solved between the officials and the assignor prior to the game. If two or more officials on the crew are driving from different directions, then the school must pay both officials
- D. In lieu of per diem, a rider fee of \$10 is paid to officials, non-drivers only, who are riding on trips of 70 miles or more one-way.
- E. During the regular season only It is a RECOMMENDATION only, that, assigners assign officials to a contest whose travel miles to a school is less than or equal to 75 miles

round trip, thus resulting in a payment of no more than \$30 for travel. If official travels miles more than 75 miles round trip, the official shall be paid at the \$.40/mile rate as listed above unless other arrangements are made with the officials by the school.

F. Priorities

When a site or date change occurs, the officials originally assigned should be given the first chance to work the rescheduled game.

- G. "No-Show"
 - 1. In all sports, when one official is a "no-show", the other officials working the contest shall split 50% of the extra check. (Not to exceed 50% of standard fee).
 - 2. Guidelines for "No-Shows"

Officials Associations must have on file with CHSAA a copy of their constitutions, rules, and by-laws that outline their disciplinary procedures for dealing with no shows as well as other CHSAA expectations. Schools should contact the CHSAA office and identify the officials so that the local officials' associations can take appropriate action. Leagues and schools are encouraged to develop procedures for use in these situations as well.

H. Cancelled Contests and School Good Faith

When a school has made a good faith effort to contact an official of a contest cancellation prior to the official traveling to the contest, no fee shall be paid to any official. That same official shall have the first opportunity to work the canceled contest. If the official was never contacted by the school before traveling to the contest and arrives to work the contest, or the official contacted the school the morning of the contest to check-in with the school, the official shall be paid the full fee plus any required travel reimbursement. Otherwise the official shall receive 50% of standard fee plus any required travel reimbursement.

- J. Once a contest has started and then subsequently postponed or terminated, the official is entitled to the entire game or match fee plus any required travel fees.
- K. Any official working a solo match, junior varsity or varsity, shall be paid one and half times the fee.

V. INFORMATIONAL ITEMS:

- A. Schools and/or their contracted assigners should pay officials within 30 days of the assigned contest. Timely payments are key factor in the retention of officials.
- B. Because studies show that there is a direct correlation between good sporting behavior and the retention of officials, the Officials' Fees Committee values and appreciates the

work of the Sportsmanship Committee to address their needs and encourage the CHSAA membership to continue to make reality the philosophy and recommendations of the Sportsmanship Committee.

- C. When a dual wrestling tournament is held and less than the prescribed number of matches is scheduled, schools and officials should negotiate a lesser fee. Please refer to the wrestling fee structure.
- D. A certified track and field official shall be contracted and paid to run a cross country event.
- E. Emphasis: Please note schools, districts, and leagues have the authority to choose to use the minimum number of officials as designated by each sport.
- F. The committee would like to commend the officials' associations for their efforts in regard to the training of new and veteran officials as well as their continued efforts to improve the overall quality of officiating. The assessment and evaluation processes established have generated a positive learning environment within each organization. However, the committee strongly urges the officials' associations to step up their efforts to recruit new officials.
- G. National surveys of high school sport's officiating fees show that most states pay increased game fees for post-season contests. The committee encourages the CHSAA Budget Committee to consider increases for post-season contests in sports that won't impact member school reimbursements.

H. Emphasis: Prior to a contest, an official does not have the authority to cancel, postpone, or forfeit an event. Officials, coaches, and game administrators should all be involved in these decisions.

I. Many local area assigners use the Arbiter online software to conduct assigning business. This service is a part of the CHSAA Official Liaison Budget. The CHSAA encourages its use by all member schools.

J. In an effort to be eco-friendly and cost effective, officials are expected to carpool to assigned contests.

VI. <u>RECOMMENDATIONS:</u>

A. <u>The Officials' Fees Committee strongly encourages assigners in areas with schools they</u> <u>assign that do not pay a \$10 stipend to develop a plan to pay officials a reduced</u> <u>mileage reimbursement that is acceptable to both the officials and schools. The</u> <u>reimbursement should not be greater than \$.40/mile but not less than \$.33/mile. The</u> <u>maximum that should be paid for mileage reimbursement is \$150, which is the value</u>

paid for travel 375 miles round trip. If there is no stated plan in place in a given area the school(s) shall pay \$.40/mile.

- B. When there is any change in the assignment of a contest, the home school or assigner should make every effort to contact the officials. Sports officials' associations must encourage their officials to always communicate travel arrangements with each other prior to each contest.
- C. School coaches and administrators can assist with recruiting new officials. Promote the avocation to your local faculty, players, and student body.
- D. Schools should be thorough in the scheduling of events, prior to the assigning of officials, so not to create the potential for a breach of contract with an assigned officiating crew.

In situations where no officials show up for a contest, school representatives are encouraged to explore as many options as possible to play the contest, including using non-registered officials. All factors must be considered in making the decision to play the contest. Under these circumstances, the decision to play the contest should be by mutual consent of the schools involved. When this happens, the CHSAA should be contacted, prior to the contest if possible.

F. Although national studies show that three-person basketball crews for varsity games, both boys and girls, result in a better officiated and managed game, they were created to prolong the officiating lives of the many of our very competent officials in the International Association of Approved Basketball Officials, Colorado's basketball officials' association. The game is fast and requires quick movements, stops, and turns that produces wear and tear on the body of the official. Over the long haul of the season, there are less injuries and mental burn-out by officials. Though you may feel that it is an easy way to cut expense, know that a reduction in officials on a game will affect the availability of quality officials.

Officials' Fees Committee Report November 18, 2021 Page 6

ACTIVITY		2019-2020	2020	2021	2022	2023	2024	2025	2026	2027	2028	2029
BASEBALL (2 or 3 umpires)		2019-2020	2020	2021	2022	2023	2024	2025	2026	2027	2028	202
		ćco	454.00	459.49	400.07	454.05	455.04	447 57	450.00	470.00	474.74	470.44
Varsity(2 or 3 umpires)		\$60	\$61.20	\$62.42	\$63.67	\$64.95	\$66.24	\$67.57	\$68.92	\$70.30	\$71.71	\$73.14
Sub-varsity(2 umpires)		\$46	\$46.92	\$47.86	\$48.82	\$49.79	\$50.79	\$51.81	\$52.84	\$53.90	\$54.98	\$56.08
Sub-varsity(3 umpires)		\$41.50	\$61.20	\$62.42	\$63.67	\$64.95	\$66.24	\$67.57	\$68.92	\$70.30	\$71.71	\$73.14
Varsity Doubleheader(2 umpires)		\$120	\$122.40	\$124.85	\$127.35	\$129.89	\$132.49	\$135.14	\$137.84	\$140.60	\$143.41	\$146.28
Sub-varsity Doubleheader(2 umpires)		\$92	\$93.84	\$95.72	\$97.63	\$99.59	\$101.58	\$103.61	\$105.68	\$107.80	\$109.95	\$112.15
BASKETBALL												
Varsity (2 or 3 officials)		\$60	\$61.20	\$62.42	\$63.67	\$64.94	\$66.24	\$67.57	\$68.92	\$70.30	\$71.70	\$73.13
Sub-varsity(2 officials)		\$47	\$47.94	\$48.90	\$49.88	\$50.88	\$51.89	\$52.93	\$53.99	\$55.07	\$56.17	\$57.29
Sub-varsity(3 officials)		\$40.50	\$41.31	\$42.14	\$42.98	\$43.84	\$44.72	\$45.61	\$46.53	\$47.46	\$48.41	\$49.37
FIELD HOCKEY (2 officials)		Arc	4				4		4	4		
Varsity		\$56	\$57.12	\$58.26	\$59.43	\$60.61	\$61.83	\$63.06	\$64.32	\$65.61	\$66.92	\$68.26
Sub-varsity		\$41.50	\$42.33	\$43.18	\$44.04	\$44.92	\$45.82	\$46.74	\$47.67	\$48.63	\$49.60	\$50.59
FOOTBALL (4 or 5 officials)												
Varsity (4 or 5 officials)		\$61	\$62.22	\$63.46	\$64.73	\$66.02	\$67.34	\$68.69	\$70.06	\$71.47	\$72.90	\$74.35
Sub-varsity		\$47	\$47.94	\$48.90	\$49.88	\$50.88	\$51.89	\$52.93	\$53.99	\$55.07	\$56.17	\$57.29
Sub valsity		174	ب ر./ ب ر	Q40.00	<u>9</u> 45.00	250.00	Ş51.05	<i>232.33</i>	255.55	<i>233.01</i>	Ş30.17	,J7.2J
GYMNASTICS												
Regular Season Meets												
2 team meets	(judge 2 events)	\$45	\$45.90	\$46.82	\$47.75	\$48.71	\$49.68	\$50.68	\$51.69	\$52.72	\$53.78	\$54.85
3 team meets	(judge 2 events)	\$55	\$56.10	\$57.22	\$58.37	\$59.53	\$60.72	\$61.94	\$63.18	\$64.44	\$65.73	\$67.04
4 team meets	(judge 1 event)	\$45	\$45.90	\$46.82	\$47.75	\$48.71	\$49.68	\$50.68	\$51.69	\$52.72	\$53.78	\$54.85
	(judge 2 events)	\$67	\$68.34	\$69.71	\$71.10	\$72.52	\$73.97	\$75.45	\$76.96	\$78.50	\$80.07	\$81.67
5 team meets	(judge 1 event)	\$51	\$52.02	\$53.06	\$54.12	\$55.20	\$56.31	\$57.43	\$58.58	\$59.75	\$60.95	\$62.17
	(judge 2 events)	\$79	\$80.58	\$82.19	\$83.84	\$85.51	\$87.22	\$88.97	\$90.75	\$92.56	\$94.41	\$96.30
6 team meets	(judge 1 event)	\$56	\$57.12	\$58.26	\$59.43	\$60.62	\$61.83	\$63.07	\$64.33	\$65.61	\$66.93	\$68.26
	(judge 2 events)	\$92	\$93.84	\$95.72	\$97.63	\$99.58	\$101.58	\$103.61	\$105.68	\$107.79	\$109.95	\$112.15
7 team meets	(judge 3 events)	\$63	\$64.26	\$65.55	\$66.86	\$68.19	\$69.56	\$70.95	\$72.37	\$73.81	\$75.29	\$76.80
8 team meets	(judge 1 event)	\$69	\$70.38	\$71.79	\$73.22	\$74.69	\$76.18	\$77.71	\$79.26	\$80.84	\$82.46	\$84.11
Individual/League Championships	(Judge 1 event)	çõõ	<i>910.30</i>	ç, <u>1</u> ., 5	<i>913.22</i>	Ş74.05	<i>\$10.10</i>	<i>Ş</i> //./1	<i>Ş15.</i> 20	900.04	902.40	<i>9</i> 04.11
Judging 1 event \$14/team;												
Judging 2 events \$20/team												
Meet referee paid normal fee plus \$10												
105 110 01/51/												
ICE HOCKEY		¢c0	¢64.20	¢(2) 42	¢62.67	664.05	600 DA	667.57	¢60.00	670.00	674 74	672.44
Varsity 3-4 Officials		\$60	\$61.20	\$62.42	\$63.67	\$64.95	\$66.24	\$67.57	\$68.92	\$70.30	\$71.71	\$73.14
Sub Varsity 3-4 Officials		\$45	\$45.90	\$46.82	\$47.75	\$48.71	\$49.68	\$50.68	\$51.69	\$52.72	\$53.78	\$54.85
LACROSSE												
Varsity (2 or 3 officials)		\$56	\$57.12	\$58.26	\$59.43	\$60.62	\$61.83	\$63.07	\$64.33	\$65.61	\$66.93	\$68.26
Sub-varsity		\$43.50	\$44.37	\$45.26	\$46.16	\$47.09	\$48.03	\$48.99	\$49.97	\$50.97	\$51.99	\$53.03
SOCCED		ćro.00	A	Ac. 00	600.01	Aca ac	Acr	Acc	Aca	Aco - 0	A30	A=1
SOCCER	4 D - 0	\$59.00	\$60.18 \$60.18/55.69	\$61.38	\$62.61	\$63.86	\$65.14	\$66.44	\$67.77	\$69.13	\$70.51	\$71.92
3 Officials-Varsity-Diagonal (1 Ref/2 Ass	it Ref)	\$59/\$54.50(per)		\$61.38/56.7	\$62.61/57.9							
Diagonal System for Varsity		\$59.00	\$60.18	\$61.38	\$62.61	\$63.86	\$65.14	\$66.44	\$67.77	\$69.13	\$70.51	\$71.92
2 Officials-Varsity-Dual		\$56	\$60.18	\$61.38	\$62.61	\$63.86	\$65.14	\$66.44	\$67.77	\$69.13	\$70.51	\$71.92
2 Officials-Sub-Varsity-Dual (per officia	l)	\$43.50	\$44.37	\$45.26	\$46.16	\$47.09	\$48.03	\$48.99	\$49.97	\$50.97	\$51.99	\$53.03
SOFTBALL (2 or 3 umpires)												
Varsity (2 or 3 umpires)		\$58	\$59.16	\$60.34	\$61.55	\$62.78	\$64.04	\$65.32	\$66.62	\$67.96	\$69.32	\$70.70
Sub-varsity (2 umpires)		\$44	\$44.88	\$45.78	\$46.69	\$47.63	\$48.58	\$49.55	\$50.54	\$51.55	\$52.58	\$53.64
Sub-varsity (3 umpires)		\$38.50	\$39.27	\$40.06	\$40.86	\$41.67	\$42.51	\$43.36	\$44.22	\$45.11	\$46.01	\$46.93
Varsity double-header		\$116	\$118.32	\$40.00	\$123.10	\$125.56	\$128.07	\$130.63	\$133.25	\$135.91	\$138.63	\$141.40
and a dubic ficult		\$88	\$110.5Z	\$120.69	\$93.39	\$95.25	\$128.07	\$150.05	\$155.25	\$103.11	\$138.65	\$107.27

Officials' Fees Committee Report November 18, 2021 Page 7

\$49	\$49.98	\$50.98	Ś52.00	\$53.04	\$54.10	\$55.18	\$56.29	\$57.41	\$58.56	\$59.73
										\$65.83
										\$78.02
	\$70.38	\$71.79	\$73.22	\$74.69	\$76.18	\$77.71		\$80.84	\$82.46	\$84.11
	\$80.58	\$82.19	\$83.84	\$85.51	\$87.22	\$88.97	\$90.75	\$92.56	\$94.41	\$96.30
\$85	\$86.70	\$88.43	\$90.20	\$92.01	\$93.85	\$95.72	\$97.64	\$99.59	\$101.58	\$103.61
	\$96.90		\$100.81	\$102.83			\$109.13		\$113.53	\$115.80
3-7 officials per session. A	session is 3 hou	ırs or less. E	<mark>ach official is</mark> p	aid \$64.						
\$ <u>4</u> 1	\$41.87	\$42.66	Ś43 51	\$44.38	\$45.27	\$46.17	\$47 10	\$48 04	\$49.00	\$49.98
										\$39.62
										\$56.07
										\$43.88
			900i20	<i>ç</i> 00137	<i>400110</i>	y loid l	ų 12100	ý 12120	\$ 1010L	ų 10100
_			\$63.67	\$64.95	\$66.24	\$67.57	\$68,92	\$70.30	\$71.71	\$73.14
										\$138.97
		· · ·								\$171.88
\$45	\$45.90	\$46.82	\$47.75	\$48.71	\$49.68	\$50.68	\$51.69	\$52.72	\$53.78	\$54.85
-1official; 10-19 teams-2 offic	<mark>ials; 20-29 teams</mark> -3	Sofficials;30	or more teams-4	officials.						
	\$95 3-7 officials per session. A aid \$22/hour. \$41 \$32.50 \$46 \$36 \$36 \$36 \$36 \$46 \$36 \$46 \$36 \$46 \$36 \$46 \$36 \$46 \$36 \$46 \$36 \$46 \$36 \$46 \$36 \$46 \$36 \$46 \$36 \$46 \$36 \$46 \$36 \$46 \$36 \$41 \$41 \$42 \$45 \$45 \$45 \$45 \$45 \$46 \$46 \$46 \$41 \$46 \$46 \$46 \$46 \$46 \$46 \$46 \$46	\$54 \$55.08 \$64 \$65.28 \$69 \$70.38 \$79 \$80.58 \$85 \$86.70 \$85 \$86.70 \$95 \$96.90 \$95 \$96.90 \$95 \$96.90 \$17 officials per setstor. A session is 3 houtid \$22/hour. \$1000000000000000000000000000000000000	\$54 \$55.08 \$56.18 \$64 \$65.28 \$66.59 \$69 \$70.38 \$71.79 \$79 \$80.58 \$82.19 \$85 \$86.70 \$88.43 \$95 \$96.90 \$98.84 \$95 \$96.90 \$98.84 \$95 \$96.90 \$98.84 \$95 \$96.90 \$98.84 \$10 1000000000000000000000000000000000000	\$54 \$55.08 \$56.18 \$57.31 \$64 \$65.28 \$66.59 \$67.92 \$69 \$70.38 \$71.79 \$73.22 \$79 \$80.58 \$82.19 \$83.84 \$85 \$86.70 \$88.43 \$90.20 \$95 \$96.90 \$98.84 \$100.81 \$95 \$96.90 \$98.84 \$100.81 \$95 \$96.90 \$98.84 \$100.81 \$10 \$10 \$10 \$10 \$10 \$10 \$10.81 \$100.81 \$10 \$10 \$10.81 \$100.81 \$22/hour. \$41.82 \$42.66 \$43.51 \$32.50 \$33.15 \$33.81 \$34.49 \$46 \$46.92 \$47.86 \$48.82 \$36 \$36.72 \$37.45 \$38.20 \$60 \$61.20 \$62.42 \$63.67 \$60 \$61.20 \$62.42 \$63.67 \$60 \$61.20 \$62.42 \$63.67 \$114 <td>\$54 \$55.08 \$56.18 \$57.31 \$58.45 \$64 \$65.28 \$66.59 \$67.92 \$69.28 \$70 \$70.38 \$71.79 \$73.22 \$74.69 \$79 \$80.58 \$82.19 \$83.84 \$85.51 \$85 \$86.70 \$88.43 \$90.20 \$92.01 \$95 \$96.90 \$98.84 \$100.81 \$102.83 \$70 officials per session. A session is 3 hours or less. Each official is paid \$64. \$100.81 \$102.83 \$10 222/hour. Image: Constant of the session is 3 hours or less. Each official is paid \$64. \$102.83 \$22/hour. Image: Constant of the session is 3 hours or less. Each official is paid \$64. \$102.83 \$22/hour. Image: Constant of the session is 3 hours or less. Each official is paid \$64. \$102.83 \$22/hour. Image: Constant of the session is 3 hours or less. Each official is paid \$64. \$102.83 \$34.49 \$41.82 \$42.66 \$44.351 \$44.38 \$32.50 \$33.15 \$33.81 \$34.49 \$35.18 \$38.97 \$44.82 \$44.692 \$47.86</td> <td>\554\$55.08$$\$56.18$$\$57.31$$\$58.45$$\$59.62$$\$64$$\$65.28$$\$66.59$$\$67.92$$\$69.28$$\$70.66$$\$69$$\$70.38$$\$71.79$$\$73.22$$\$74.69$$\$76.18$$\$79$$\$80.58$$\$82.19$$\$83.84$$\$85.51$$\$87.22$$\$85$$\$86.70$$\$88.43$$\$90.20$$\$92.01$$\$93.85$$\$95$$\$96.90$$\$98.84$$\$100.81$$\$102.83$$\$104.89$$\$95$$\$96.90$$\$98.84$$\$100.81$$\$102.83$$\$104.89$$\$95$$\$96.90$$\$98.84$$\$100.81$$\$102.83$$\$104.89$$\$95$$\$96.90$$\$98.84$$\$100.81$$\$102.83$$\$104.89$$\$95$$\$96.90$$\$98.84$$\$100.81$$\$102.83$$\$104.89$$\$100.81$$\$102.83$$\$104.89$$\$100.81$$\$102.83$$\$104.89$$\$20$$\$99.50$$\$98.84$$\$100.81$$\$102.83$$\$104.89$$\$21$$\$100.81$$\$102.83$$\$104.89$$\104.89<math>\$22/hour.$\$100.81$$\$102.83$$\$104.89$$\104.81<math>\$22/hour.$\$100.81$$\$44.38$$\$45.27$$\$49.12$$\$41.82$$\$42.66$$\$43.51$$\$44.38$$\$44.51$$\$41.82$$\$42.66$$\$43.51$$\$44.38$$\$40.52$$\$33.15$$\$33.81$$\$34.49$$\$33.518$$\35.78<math>\$22/hour.$\$103.15$$\$33.81$$\$34.49$$\$38.97$$\$39.75$$\28.20<td< math=""></td<></math></math></math></td> <td>\$54 \$55.08 \$56.18 \$57.31 \$58.45 \$59.62 \$60.81 \$64 \$65.28 \$66.59 \$67.22 \$69.28 \$70.66 \$71.71 \$69 \$70.38 \$71.79 \$73.22 \$74.69 \$76.18 \$77.71 \$79 \$80.58 \$82.19 \$83.84 \$85.51 \$87.72 \$88.97 \$85 \$86.70 \$88.43 \$90.20 \$92.01 \$93.85 \$95.72 \$95 \$96.90 \$98.84 \$100.81 \$102.83 \$104.89 \$106.99 \$10 \$93.85 \$104.89 \$106.99 \$100.81 \$102.83 \$104.89 \$106.99 \$27 \$95.01 \$98.84 \$100.81 \$102.83 \$104.89 \$106.99 \$40 \$96.90 \$98.84 \$100.81 \$102.83 \$104.89 \$106.99 \$47 \$96.90 \$98.84 \$100.81 \$102.83 \$106.99 \$106.99 \$47 \$100.91 \$100.91 \$100.91 \$100.91 \$100.91</td> <td>\$54 \$55.08 \$56.18 \$57.31 \$58.45 \$59.62 \$60.81 \$62.03 \$64 \$65.28 \$66.59 \$67.92 \$69.28 \$70.66 \$77.07 \$73.52 \$59 \$70.38 \$71.79 \$73.22 \$74.69 \$77.20 \$88.97 \$90.75 \$59 \$80.58 \$82.19 \$83.84 \$85.51 \$87.22 \$88.97 \$90.75 \$58 \$86.70 \$88.43 \$90.20 \$92.01 \$93.85 \$95.72 \$97.64 \$955 \$96.90 \$98.84 \$100.81 \$102.83 \$104.89 \$106.99 \$109.13 \$957 \$96.90 \$98.84 \$100.81 \$102.83 \$104.89 \$106.99 \$109.13 \$957 \$96.90 \$98.84 \$100.81 \$102.83 \$104.89 \$106.99 \$109.13 \$957 \$96.90 \$98.84 \$100.81 \$102.83 \$104.89 \$106.99 \$109.13 \$970 \$51.80 \$109.13 \$100.81 \$100.81 \$100.8</td> <td>\$54 \$55.08 \$56.18 \$57.31 \$58.45 \$59.62 \$60.81 \$62.03 \$63.27 \$64 \$65.28 \$66.59 \$67.92 \$69.28 \$70.66 \$77.20 \$73.52 \$74.99 \$69 \$70.38 \$71.79 \$73.22 \$74.69 \$70.18 \$77.71 \$79.26 \$80.84 \$779 \$80.58 \$82.19 \$83.84 \$85.51 \$87.72 \$98.97 \$99.75<td>\$54 \$55.08 \$56.18 \$57.31 \$58.45 \$59.62 \$60.81 \$62.03 \$63.27 \$59.43 \$64 \$65.28 \$565.9 \$67.32 \$74.69 \$77.52 \$74.59 \$76.80 \$77.71 \$79.25 \$80.84 \$82.49 \$709 \$503.88 \$82.19 \$88.84 \$85.51 \$97.22 \$88.87 \$90.75 \$92.56 \$94.41 \$85 \$86.70 \$88.48 \$90.20 \$92.21 \$98.88 \$90.20 \$97.64 \$99.59 \$101.58 \$455 \$86.70 \$88.43 \$90.20 \$92.85 \$97.64 \$99.59 \$101.58 \$455 \$96.90 \$98.84 \$100.81 \$102.83 \$104.89 \$109.13 \$111.31 \$111.53 37 officials per session is 3 hours or less. Each official is paid \$64.</td></td>	\$54 \$55.08 \$56.18 \$57.31 \$58.45 \$64 \$65.28 \$66.59 \$67.92 \$69.28 \$70 \$70.38 \$71.79 \$73.22 \$74.69 \$79 \$80.58 \$82.19 \$83.84 \$85.51 \$85 \$86.70 \$88.43 \$90.20 \$92.01 \$95 \$96.90 \$98.84 \$100.81 \$102.83 \$70 officials per session. A session is 3 hours or less. Each official is paid \$64. \$100.81 \$102.83 \$10 222/hour. Image: Constant of the session is 3 hours or less. Each official is paid \$64. \$102.83 \$22/hour. Image: Constant of the session is 3 hours or less. Each official is paid \$64. \$102.83 \$22/hour. Image: Constant of the session is 3 hours or less. Each official is paid \$64. \$102.83 \$22/hour. Image: Constant of the session is 3 hours or less. Each official is paid \$64. \$102.83 \$34.49 \$41.82 \$42.66 \$44.351 \$44.38 \$32.50 \$33.15 \$33.81 \$34.49 \$35.18 \$38.97 \$44.82 \$44.692 \$47.86	\$554 $$55.08$ $$56.18$ $$57.31$ $$58.45$ $$59.62$ $$64$ $$65.28$ $$66.59$ $$67.92$ $$69.28$ $$70.66$ $$69$ $$70.38$ $$71.79$ $$73.22$ $$74.69$ $$76.18$ $$79$ $$80.58$ $$82.19$ $$83.84$ $$85.51$ $$87.22$ $$85$ $$86.70$ $$88.43$ $$90.20$ $$92.01$ $$93.85$ $$95$ $$96.90$ $$98.84$ $$100.81$ $$102.83$ $$104.89$ $$95$ $$96.90$ $$98.84$ $$100.81$ $$102.83$ $$104.89$ $$95$ $$96.90$ $$98.84$ $$100.81$ $$102.83$ $$104.89$ $$95$ $$96.90$ $$98.84$ $$100.81$ $$102.83$ $$104.89$ $$95$ $$96.90$ $$98.84$ $$100.81$ $$102.83$ $$104.89$ $$100.81$ $$102.83$ $$104.89$ $$100.81$ $$102.83$ $$104.89$ $$20$ $$99.50$ $$98.84$ $$100.81$ $$102.83$ $$104.89$ $$21$ $$100.81$ $$102.83$ $$104.89$ $$104.89$ $$22/hour.$100.81$102.83$104.89$104.81$22/hour.$100.81$44.38$45.27$49.12$41.82$42.66$43.51$44.38$44.51$41.82$42.66$43.51$44.38$40.52$33.15$33.81$34.49$33.518$35.78$22/hour.$103.15$33.81$34.49$38.97$39.75$28.20$	\$54 \$55.08 \$56.18 \$57.31 \$58.45 \$59.62 \$60.81 \$64 \$65.28 \$66.59 \$67.22 \$69.28 \$70.66 \$71.71 \$69 \$70.38 \$71.79 \$73.22 \$74.69 \$76.18 \$77.71 \$79 \$80.58 \$82.19 \$83.84 \$85.51 \$87.72 \$88.97 \$85 \$86.70 \$88.43 \$90.20 \$92.01 \$93.85 \$95.72 \$95 \$96.90 \$98.84 \$100.81 \$102.83 \$104.89 \$106.99 \$10 \$93.85 \$104.89 \$106.99 \$100.81 \$102.83 \$104.89 \$106.99 \$27 \$95.01 \$98.84 \$100.81 \$102.83 \$104.89 \$106.99 \$40 \$96.90 \$98.84 \$100.81 \$102.83 \$104.89 \$106.99 \$47 \$96.90 \$98.84 \$100.81 \$102.83 \$106.99 \$106.99 \$47 \$100.91 \$100.91 \$100.91 \$100.91 \$100.91	\$54 \$55.08 \$56.18 \$57.31 \$58.45 \$59.62 \$60.81 \$62.03 \$64 \$65.28 \$66.59 \$67.92 \$69.28 \$70.66 \$77.07 \$73.52 \$59 \$70.38 \$71.79 \$73.22 \$74.69 \$77.20 \$88.97 \$90.75 \$59 \$80.58 \$82.19 \$83.84 \$85.51 \$87.22 \$88.97 \$90.75 \$58 \$86.70 \$88.43 \$90.20 \$92.01 \$93.85 \$95.72 \$97.64 \$955 \$96.90 \$98.84 \$100.81 \$102.83 \$104.89 \$106.99 \$109.13 \$957 \$96.90 \$98.84 \$100.81 \$102.83 \$104.89 \$106.99 \$109.13 \$957 \$96.90 \$98.84 \$100.81 \$102.83 \$104.89 \$106.99 \$109.13 \$957 \$96.90 \$98.84 \$100.81 \$102.83 \$104.89 \$106.99 \$109.13 \$970 \$51.80 \$109.13 \$100.81 \$100.81 \$100.8	\$54 \$55.08 \$56.18 \$57.31 \$58.45 \$59.62 \$60.81 \$62.03 \$63.27 \$64 \$65.28 \$66.59 \$67.92 \$69.28 \$70.66 \$77.20 \$73.52 \$74.99 \$69 \$70.38 \$71.79 \$73.22 \$74.69 \$70.18 \$77.71 \$79.26 \$80.84 \$779 \$80.58 \$82.19 \$83.84 \$85.51 \$87.72 \$98.97 \$99.75 <td>\$54 \$55.08 \$56.18 \$57.31 \$58.45 \$59.62 \$60.81 \$62.03 \$63.27 \$59.43 \$64 \$65.28 \$565.9 \$67.32 \$74.69 \$77.52 \$74.59 \$76.80 \$77.71 \$79.25 \$80.84 \$82.49 \$709 \$503.88 \$82.19 \$88.84 \$85.51 \$97.22 \$88.87 \$90.75 \$92.56 \$94.41 \$85 \$86.70 \$88.48 \$90.20 \$92.21 \$98.88 \$90.20 \$97.64 \$99.59 \$101.58 \$455 \$86.70 \$88.43 \$90.20 \$92.85 \$97.64 \$99.59 \$101.58 \$455 \$96.90 \$98.84 \$100.81 \$102.83 \$104.89 \$109.13 \$111.31 \$111.53 37 officials per session is 3 hours or less. Each official is paid \$64.</td>	\$54 \$55.08 \$56.18 \$57.31 \$58.45 \$59.62 \$60.81 \$62.03 \$63.27 \$59.43 \$64 \$65.28 \$565.9 \$67.32 \$74.69 \$77.52 \$74.59 \$76.80 \$77.71 \$79.25 \$80.84 \$82.49 \$709 \$503.88 \$82.19 \$88.84 \$85.51 \$97.22 \$88.87 \$90.75 \$92.56 \$94.41 \$85 \$86.70 \$88.48 \$90.20 \$92.21 \$98.88 \$90.20 \$97.64 \$99.59 \$101.58 \$455 \$86.70 \$88.43 \$90.20 \$92.85 \$97.64 \$99.59 \$101.58 \$455 \$96.90 \$98.84 \$100.81 \$102.83 \$104.89 \$109.13 \$111.31 \$111.53 37 officials per session is 3 hours or less. Each official is paid \$64.

Officials' Fees Committee Report November 18, 2021 Page 8

VOLLEYBALL (1 referee, 1 umpire)													
Varsity (2 officials)		\$49	\$49.98	\$50.98	\$52.00	\$53.04	\$54.10	\$55.18	\$56.29	\$57.41	\$58.56	\$59.73	
Sub-varsity (1 or 2 officials)		\$37.50	\$38.25	\$39.02	\$39.80	\$40.59	\$41.40	\$42.23	\$43.08	\$43.94	\$44.82	\$45.71	
Varsity Tournament			\$0.00	\$0.00	\$0.00	\$0.00	\$0.00	\$0.00	\$0.00	\$0.00	\$0.00	\$0.00	
2 out of 3 sets (per match)		\$40	\$40.80	\$41.62	\$42.45	\$43.30	\$44.16	\$45.05	\$45.95	\$46.87	\$47.80	\$48.76	
3 out of 5 sets (per match)		\$48	\$48.96	\$49.94	\$50.94	\$51.96	\$53.00	\$54.06	\$55.14	\$56.24	\$57.36	\$58.51	
Sub-varsity tournament-per match		\$31.50	\$32.13	\$32.77	\$33.43	\$34.10	\$34.78	\$35.47	\$36.18	\$36.91	\$37.65	\$38.40	
Line Judge-Varsity (registered, if avai	lable)	\$17	\$17										
WRESTLING(1 Official)		2019	2020	2021									
Dual Meet													
Varsity		\$60	\$61.20	\$62.42	\$63.67	\$64.95	\$66.24	\$67.57	\$68.92	\$70.30	\$71.71	\$73.14	
Sub-Varsity		\$46	\$46.92	\$47.86	\$48.82	\$49.79	\$50.79	\$51.80	\$52.84	\$53.90	\$54.97	\$56.07	
Additional matches/match fee		\$4.50/match	\$4.59	\$4.68	\$4.78	\$4.87	\$4.97	\$5.07	\$5.17	\$5.27	\$5.38	\$5.49	
Varsity		. ,											
First two Dual Meets		\$120	\$122.40	\$124.85	\$127.34	\$129.89	\$132.49	\$135.14	\$137.84	\$140.60	\$143.41	\$146.28	
Each Additional Dual Meet		\$50	\$51.00	\$52.02	\$53.06	\$54.12	\$55.20	\$56.31	\$57.43	\$58.58	\$59.75	\$60.95	
Sub-Varsity		, , , , , , , , , , , , , , , , , , ,	çozite	Ç <u>Ş</u>	çsside	40 1122	çooizo	, , , , , , , , , , , , , , , , , , ,	<i>ų</i> si inte	V SCI2C	ų sono	çõõbb	
First two Dual Meets		\$92	\$93.84	\$95.72	\$97.63	\$99.58	\$101.58	\$103.61	\$105.68	\$107.79	\$109.95	\$112.15	
Each Additional Dual Meet		\$39	\$39.78	\$40.58	\$41.39	\$42.21	\$43.06	\$43.92	\$44.80	\$45.69	\$46.61	\$47.54	
Tournaments			200.10	90.0FÇ	¥1.55	<i>γ</i> +2.21	μ τυ	J+J.J2	Ş44.00	Ş45.05	,+0.01	ττ ς	
<u>*Note</u> <u>1</u> : Tournaments (Nor Dual/Bracketed) will pay \$4/match for ar matches officiated after a period of hours. The 8-hour period will begin wit	ny 8												
the nubliched crheduled start time for the													
the nubliched crheduled start time for the	· · · · · · · · · · · · · · · · · · ·												
Number of Tournament Teams													
		Varsity/Subvarsity	Varsity/Subvarsity	Varsity/Subvars	ity								
		\$150/\$99	Varsity/Subvarsity \$153/99	Varsity/Subvars \$156/101	ity 156	159.12	162.3024	165.548448	168.859417	172.2366053	175.6813374	179.1949642	182.7788634
Number of Tournament Teams		\$150/\$99 \$150/\$99					162.3024 162.3024	165.548448 165.548448	168.859417 168.859417	172.2366053 172.2366053			182.7788634 182.7788634
Number of Tournament Teams 3 Teams		\$150/\$99	\$153/99	\$156/101	156				168.859417		175.6813374	179.1949642	
Number of Tournament Teams 3 Teams 4 Teams		\$150/\$99 \$150/\$99	\$153/99 \$153/99	\$156/101 \$156/102	156 156	159.12 109.14	162.3024	165.548448	168.859417 115.8202411	172.2366053	175.6813374 120.4993789	179.1949642 122.9093664	182.7788634
Number of Tournament Teams 3 Teams 4 Teams 5 Teams		\$150/\$99 \$150/\$99 \$103/\$83	\$153/99 \$153/99 \$105/86	\$156/101 \$156/102 \$107/88	156 156 107	159.12 109.14 134.64	162.3024 111.3228	165.548448 113.549256 140.079456	168.859417 115.8202411	172.2366053 118.1366459 145.738666	175.6813374 120.4993789	179.1949642 122.9093664 151.6265081	182.7788634 125.3675538
Number of Tournament Teams 3 Teams 4 Teams 5 Teams 6 Teams 7 Teams 8 Teams		\$150/\$99 \$150/\$99 \$103/\$83 \$127/\$100 \$148/\$112 \$163/\$123	\$153/99 \$153/99 \$105/86 \$129/102 \$151/114 \$166/125	\$156/101 \$156/102 \$107/88 \$132/104 \$154/116 \$169/128	156 156 107 132 154 169	159.12 109.14 134.64 157.08	162.3024 111.3228 137.3328 160.2216	165.548448 113.549256 140.079456 163.426032	168.859417 115.8202411 142.8810451	172.2366053 118.1366459 145.738666 170.0284437	175.6813374 120.4993789 148.6534393 173.4290126	179.1949642 122.9093664 151.6265081 176.8975928	182.7788634 125.3675538 154.6590383
Number of Tournament Teams 3 Teams 4 Teams 5 Teams 6 Teams 7 Teams		\$150/\$99 \$150/\$99 \$103/\$83 \$127/\$100 \$148/\$112 \$163/\$123	\$153/99 \$153/99 \$105/86 \$129/102 \$151/114 \$166/125	\$156/101 \$156/102 \$107/88 \$132/104 \$154/116 \$169/128	156 156 107 132 154 169	159.12 109.14 134.64 157.08	162.3024 111.3228 137.3328 160.2216	165.548448 113.549256 140.079456 163.426032	168.859417 115.8202411 142.8810451 166.6945526	172.2366053 118.1366459 145.738666 170.0284437	175.6813374 120.4993789 148.6534393 173.4290126	179.1949642 122.9093664 151.6265081 176.8975928	182.7788634 125.3675538 154.6590383 180.4355447
Number of Tournament Teams 3 Teams 4 Teams 5 Teams 6 Teams 7 Teams 8 Teams		\$150/\$99 \$150/\$99 \$103/\$83 \$127/\$100 \$148/\$112 \$163/\$123	\$153/99 \$153/99 \$105/86 \$129/102 \$151/114 \$166/125	\$156/101 \$156/102 \$107/88 \$132/104 \$154/116 \$169/128	156 156 107 132 154 169	159.12 109.14 134.64 157.08 172.38	162.3024 111.3228 137.3328 160.2216 175.8276	165.548448 113.549256 140.079456 163.426032 179.344152	168.859417 115.8202411 142.8810451 166.6945526	172.2366053 118.1366459 145.738666 170.0284437 186.5896557	175.6813374 120.4993789 148.6534393 173.4290126 190.3214489	179.1949642 122.9093664 151.6265081 176.8975928	182.7788634 125.3675538 154.6590383 180.4355447
Number of Tournament Teams 3 Teams 4 Teams 5 Teams 6 Teams 7 Teams 8 Teams For 9 or more teams use the base fee for th	he year and add \$10	\$150/\$99 \$150/\$99 \$103/\$83 \$127/\$100 \$148/\$112 \$163/\$123 per team per officials for	\$153/99 \$153/99 \$105/86 \$129/102 \$151/114 \$166/125 every team over 8 for v 2020-2021	\$156/101 \$156/102 \$107/88 \$132/104 \$154/116 \$169/128 parsity and \$7 for 2021-2022	156 156 107 132 154 169 r subvarsity	159.12 109.14 134.64 157.08 172.38	162.3024 111.3228 137.3328 160.2216 175.8276	165.548448 113.549256 140.079456 163.426032 179.344152 2025-2026	168.859417 115.8202411 142.8810451 166.6945526 182.931035	172.2366053 118.1366459 145.738666 170.0284437 186.5896557 2027-2028	175.6813374 120.4993789 148.6534393 173.4290126 190.3214489 2028-2029	179.1949642 122.9093664 151.6265081 176.8975928 194.1278778 2029-2030	182.7788634 125.3675538 154.6590383 180.4355447
Number of Tournament Teams 3 Teams 4 Teams 5 Teams 6 Teams 7 Teams 8 Teams For 9 or more teams use the base fee for t	he year and add \$10 Varsity	\$150/\$99 \$150/\$99 \$103/\$83 \$127/\$100 \$148/\$112 \$163/\$123 per team per officials for 2019-2020	\$153/99 \$153/99 \$105/86 \$129/102 \$151/114 \$166/125 revery team over 8 for v 2020-2021	\$156/101 \$156/102 \$107/88 \$132/104 \$154/116 \$169/128 2021-2022 156	156 156 107 132 154 169 r subvarsity 2022-2023 159	159.12 109.14 134.64 157.08 172.38 2023-2024 162	162.3024 111.3228 137.3328 160.2216 175.8276 2024-2025 166	165.548448 113.549256 140.079456 163.426032 179.344152 2025-2026 169	168.859417 115.8202411 142.8810451 166.6945526 182.931035 2026-2027 172	172.2366053 118.1366459 145.738666 170.0284437 186.5896557 2027-2028 176	175.6813374 120.4993789 148.6534393 173.4290126 190.3214489 2028-2029 179	179.1949642 122.9093664 151.6265081 176.8975928 194.1278778 2029-2030 183	182.7788634 125.3675538 154.6590383 180.4355447
Number of Tournament Teams 3 Teams 4 Teams 5 Teams 6 Teams 7 Teams 8 Teams For 9 or more teams use the base fee for t	he year and add \$10 Varsity 3	\$150/\$99 \$103/\$83 \$127/\$100 \$148/\$112 \$163/\$123 per team per officials for 2019-2020 150	\$153/99 \$153/99 \$105/86 \$129/102 \$151/114 \$166/125 every team over 8 for v 2020-2021 0 153 0 153	\$156/101 \$156/102 \$107/88 \$132/104 \$154/116 \$169/128 rarsity and \$7 for 2021-2022 156 156	156 156 107 132 154 169 r subvarsity 2022-2023 159 159	159.12 109.14 134.64 157.08 172.38 2023-2024 162 162	162.3024 111.3228 137.3328 160.2216 175.8276 2024-2025 166 166	165.548448 113.549256 140.079456 163.426032 179.344152 2025-2026 169 169	168.859417 115.8202411 142.8810451 166.6945526 182.931035 2026-2027 172 172	172.2366053 118.1366459 145.738666 170.0284437 186.5896557 2027-2028 176 176	175.6813374 120.4993789 148.6534393 173.4290126 190.3214489 2028-2029 179 179	179.1949642 122.9093664 151.6265081 176.8975928 194.1278778 2029-2030 183 183	182.7788634 125.3675538 154.6590383 180.4355447
Number of Tournament Teams 3 Teams 4 Teams 5 Teams 6 Teams 7 Teams 8 Teams For 9 or more teams use the base fee for the base	e year and add \$10 Varsity 3	\$150/\$99 \$150/\$99 \$103/\$83 \$127/\$100 \$148/\$112 \$163/\$123 per team per officials for 2019-2020 150 150	\$153/99 \$153/99 \$105/86 \$129/102 \$151/114 \$166/125 every team over 8 for v 2020-2021 0 153 5 105 8 105	\$156/101 \$156/102 \$107/88 \$132/104 \$154/116 \$159/128 arasity and \$7 fc 2021-2022 156 156 156	156 156 107 132 154 169 r subvarsity 2022-2023 159 159 159	159.12 109.14 134.64 157.08 172.38 2023-2024 162 162 162	162.3024 111.3228 137.3328 160.2216 175.8276 2024-2025 166 166 166 114	165.548448 113.549256 140.079456 163.426032 179.344152 2025-2026 169 169 116	168.859417 115.8202411 142.8810451 166.6945526 182.931035 2026-2027 172 172 172	172.2366053 118.1366459 145.738666 170.0284437 186.5896557 2027-2028 176 176 176	175.6813374 120.4993789 148.6534393 173.4290126 190.3214489 2028-2029 179 179 179	179.1949642 122.9093664 151.6265081 176.8975928 194.1278778 2029-2030 183 183 183 126	182.7788634 125.3675538 154.6590383 180.4355447
Number of Tournament Teams 3 Teams 4 Teams 5 Teams 6 Teams 7 Teams 8 Teams For 9 or more teams use the base fee for t	e year and add \$10 Varsity 3 4 5	\$150/\$99 \$150/\$99 \$103/\$83 \$127/\$100 \$148/\$112 \$163/\$123 per team per officials for 2019-2020 5000 5000 500000000000000000000000	\$153/99 \$153/99 \$105/86 \$129/102 \$151/114 \$166/125 every team over 8 for v 2020-2021 0 153 3 105 1 30 1 30	\$156/101 \$156/102 \$107/88 \$132/104 \$154/116 \$169/128 rarsity and \$7 fc 2021-2022 156 156 156 107	156 156 107 132 154 169 r subvarsity 2022-2023 159 159 109 109	159.12 109.14 134.64 157.08 172.38 2023-2024 162 162 162 111	162.3024 111.3228 137.3328 160.2216 175.8276 2024-2025 166 166 166 114	165.548448 113.549256 140.079456 163.426032 179.344152 2025-2026 169 169 169 116 143	168.859417 115.8202411 142.8810451 166.6945526 182.931035 2026-2027 172 172 172 172 178	172.2366053 118.1366459 145.738666 170.0284437 186.5896557 2027-2028 2027-2028 1776 176 176 121	175.6813374 120.4993789 148.6534393 173.4290126 190.3214489 2028-2029 179 179 179 123 152	179.1949642 122.9093664 151.6265081 176.8975928 194.1278778 2029-2030 183 183 183 126 125	182.7788634 125.3675538 154.6590383 180.4355447
Number of Tournament Teams 3 Teams 4 Teams 5 Teams 6 Teams 7 Teams 8 Teams For 9 or more teams use the base fee for th	Varsity 3 4 5 6	\$150/\$99 \$150/\$99 \$103/\$83 \$127/\$100 \$148/\$112 \$163/\$123 per team per officials for 2019-2020 2019-2020 150 150 103 2019-2020	\$153/99 \$153/99 \$105/86 \$129/102 \$151/114 \$166/125 every team over 8 for v 2020-2021 0 153 105 105 105 105 105 105 105 105	\$156/101 \$156/102 \$107/88 \$132/104 \$154/116 \$169/128 rarsity and \$7 fc 2021-2022 1566 1566 107 132 154	156 156 107 132 154 169 r subvarsity 2022-2023 159 159 109 135 137	159.12 109.14 134.64 157.08 172.38 2023-2024 162 162 162 111 137 160	162.3024 111.3228 137.3328 160.2216 175.8276 2024-2025 166 166 166 1114 140 140	165.548448 113.549256 140.079456 163.426032 179.344152 2025-2026 169 169 169 116 143 143	168.859417 115.8202411 142.8810451 166.6945526 182.931035 2026-2027 172 172 172 172 172 172 172 172 172	172.2366053 118.1366459 145.738666 170.0284437 186.5896557 2027-2028 2027-2028 176 176 176 176 176 171 149	175.6813374 120.4993789 148.6534393 173.4290126 190.3214489 2028-2029 179 179 179 123 152 152	179.1949642 122.9093664 151.6265081 176.8975928 194.1278778 2029-2030 183 183 183 183 126 125 180	182.7788634 125.3675538 154.6590383 180.4355447
Number of Tournament Teams 3 Teams 4 Teams 5 Teams 6 Teams 7 Teams 8 Teams For 9 or more teams use the base fee for th	Varsity 3 4 7	\$150/\$99 \$150/\$99 \$103/\$83 \$127/\$100 \$148/\$112 \$163/\$123 per team per officials for 2019-2020 2019-2020 150 103 103 104 105 105 105 105 105 105 105 105 105 105	\$153/99 \$153/99 \$105/86 \$129/102 \$151/114 \$166/125 every team over 8 for v 2020-2021 0 153 105 105 105 105 105 105 105 105	\$156/101 \$156/102 \$107/88 \$132/104 \$154/116 \$169/128 2021-2022 1566 1566 1566 1077 132 154 107	156 156 107 132 154 169 r subvarsity 2022-2023 159 159 109 135 137	159.12 109.14 134.64 157.08 172.38 2023-2024 162 162 162 111 137 160	162.3024 111.3228 137.3328 160.2216 175.8276 2024-2025 166 166 166 1114 140 140	165.548448 113.549256 140.079456 163.426032 179.344152 2025-2026 169 169 169 116 143 143	168.859417 115.8202411 142.8810451 166.6945526 182.931035 2026-2027 172 172 172 172 172 172 172 172 172	172.2366053 118.1366459 145.738666 170.0284437 186.5896557 2027-2028 2027-2028 176 176 176 176 176 171 149	175.6813374 120.4993789 148.6534393 173.4290126 190.3214489 2028-2029 179 179 179 123 152 152	179.1949642 122.9093664 151.6265081 176.8975928 194.1278778 2029-2030 183 183 183 183 126 125 180	182.7788634 125.3675538 154.6590383 180.4355447
Number of Tournament Teams 3 Teams 4 Teams 5 Teams 6 Teams 7 Teams 8 Teams For 9 or more teams use the base fee for the base	Varsity 3 4 5 6 7 8	\$150/\$99 \$150/\$99 \$103/\$83 \$127/\$100 \$148/\$112 \$163/\$123 per team per officials for 2019-2020 2019-2020 150 103 103 104 105 105 105 105 105 105 105 105 105 105	\$153/99 \$153/99 \$105/86 \$129/102 \$151/114 \$166/125 every team over 8 for v 2020-2021 0 153 0 153 3 105 9 130 9 130	\$156/101 \$156/102 \$107/88 \$132/104 \$154/116 \$169/128 2021-2022 156 156 156 107 132 154 107	156 156 107 132 154 169 r subvarsity 2022-2023 159 159 159 109 135 157 137	159.12 109.14 134.64 157.08 172.38 2023-2024 162 162 111 137 160 176	162.3024 111.3228 137.3328 160.2216 175.8276 2024-2025 1666 1166 1164 163 180	165.548448 113.549256 140.079456 163.426032 179.344152 2025-2026 169 169 1166 143 167 184	168.859417 115.8202411 142.8810451 166.6945526 182.931035 2026-2027 172 172 172 172 172 172 172 172 172 1	172.2366053 118.1366459 145.738666 170.0284437 186.5896557 2027-2028 1776 176 176 121 149 173 191	175.6813374 120.4993789 148.6534393 173.4290126 190.3214489 2028-2029 179 179 179 123 152 177 195	179.1949642 122.9093664 151.6265081 176.8975928 194.1278778 2029-2030 183 183 183 183 126 155 180 189	182.7788634 125.3675538 154.6590383 180.4355447
Number of Tournament Teams 3 Teams 4 Teams 5 Teams 6 Teams 7 Teams 8 Teams For 9 or more teams use the base fee for the base	Varsity 3 4 5 6 7 8 Subvarsity	\$150/\$99 \$103/\$83 \$127/\$100 \$148/\$112 \$163/\$123 per team per officials for 2019-2020 2019-2020 2019-2020 150 103 103 104 105 106 105 106 107 107 107 107 107 107 107 107 107 107	\$153/99 \$153/99 \$105/86 \$129/102 \$151/114 \$166/125 every team over 8 for v 2020-2021 0 153 3 105 1 30 3 151 3 105 6 106 0 0 0 101	\$156/101 \$156/102 \$107/88 \$132/104 \$154/116 \$169/128 2021-2022 1566 156 156 107 132 154 170 	156 156 107 132 154 169 r subvarsity 2022-2023 159 159 159 109 135 157 73	159.12 109.14 134.64 157.08 172.38 2023-2024 162 162 162 1111 137 160 176 176	162.3024 111.3228 137.3328 160.2216 175.8276 2024-2025 1666 1166 1164 140 163 180 	165.548448 113.549256 140.079456 163.426032 179.344152 2025-2026 169 116 143 1167 184	168.859417 115.8202411 142.8810451 166.6945526 182.931035 2026-2027 172 172 172 172 172 172 172 172 172 1	172.2366053 118.1366459 145.738666 170.0284437 186.5896557 2027-2028 1776 176 176 176 176 171 149 173 191	175.6813374 120.4993789 148.6534393 173.4290126 190.3214489 2028-2029 179 179 123 152 177 195	179.1949642 122.9093664 151.6265081 176.8975928 194.1278778 2029-2030 183 183 183 183 126 155 180 199 199 100	182.7788634 125.3675538 154.6590383 180.4355447
Number of Tournament Teams 3 Teams 4 Teams 5 Teams 6 Teams 7 Teams 8 Teams For 9 or more teams use the base fee for t	e year and add \$10 Varsity 3 4 5 6 7 8 Subvarsity 3	\$150/\$99 \$103/\$83 \$127/\$100 \$148/\$112 \$163/\$123 per team per officials for 2019-2020 2	\$153/99 \$153/99 \$105/86 \$129/102 \$151/114 \$166/125 every team over 8 for v 2020-2021 0 153 0 153 1 300 8 155 1 300 8 166 0 0 9 101 9 101	\$156/101 \$156/102 \$107/88 \$132/104 \$154/116 \$169/128 2021-2022 2021-2022 1566 156 156 156 157 132 154 170 103 103	156 156 107 132 154 169 r subvarsity 2022-2023 159 159 159 109 135 157 73	159.12 109.14 134.64 157.08 172.38 2023-2024 162 162 162 111 137 160 176 107	162.3024 111.3228 137.3328 160.2216 175.8276 2024-2025 1666 166 166 114 140 163 180 0 109 109	165.548448 113.549256 140.079456 163.426032 179.344152 2025-2026 169 169 116 143 167 184 143 1167 184	168.859417 115.8202411 142.8810451 166.6945526 182.931035 2026-2027 172 172 172 172 172 172 172 172 172 1	172.2366053 118.1366459 145.738666 170.0284437 186.5896557 2027-2028 176 121 149 173 191 191 116 116	175.6813374 120.4993789 148.6534393 173.4290126 190.3214489 2028-2029 179 123 152 177 123 152 1777 195 195 118 118	179.1949642 122.9093664 151.6265081 176.8975928 194.1278778 2029-2030 183 183 183 183 126 155 180 199 199 121	182.7788634 125.3675538 154.6590383 180.4355447
Number of Tournament Teams 3 Teams 4 Teams 5 Teams 6 Teams 7 Teams 8 Teams For 9 or more teams use the base fee for the base	e year and add \$10 Varsity 3 4 5 6 7 8 8 Subvarsity 3 4	\$150/\$99 \$103/\$83 \$127/\$100 \$148/\$112 \$163/\$123 per team per officials for 2019-2020 2	\$153/99 \$153/99 \$105/86 \$129/102 \$151/114 \$166/125 every team over 8 for w 2020-2021 0 153 3 105 9 130 8 151 9 106 0 0 9 101 9 101 9 8 85	\$156/101 \$156/102 \$107/88 \$132/104 \$154/116 \$169/128 rarsity and \$7 fc 2021-2022 1566 1566 107 132 154 107 132 154 107 103 86	156 156 107 132 154 169 r subvarsity 2022-2023 159 159 159 135 157 135 157 173	159.12 109.14 134.64 157.08 172.38 2023-2024 162 162 162 1111 137 160 1776 107 107 107	162.3024 111.3228 137.3328 160.2216 175.8276 2024-2025 2024-2025 1666 1666 1114 140 163 180 109 109 109 202	165.548448 113.549256 140.079456 163.426032 179.344152 2025-2026 169 169 169 116 143 167 184 143 167 118 4 143 167 111	168.859417 115.8202411 142.8810451 166.6945526 182.931035 2026-2027 172 172 172 172 172 172 172 172 172 1	172.2366053 118.1366459 145.738666 170.0284437 186.5896557 2027-2028 2027-2028 176 176 176 121 149 173 191 191 191 191 191 191 191 191 193 191 191	175.6813374 120.4993789 148.6534393 173.4290126 190.3214489 2028-2029 179 123 152 2077 179 123 152 177 195 152 1118 118 118	179.1949642 122.9093664 151.6265081 176.8975928 194.1278778 2029-2030 183 183 183 183 183 126 155 180 199 199 101 121 121 121	182.7788634 125.3675538 154.6590383 180.4355447
Number of Tournament Teams 3 Teams 4 Teams 5 Teams 6 Teams 7 Teams 8 Teams For 9 or more teams use the base fee for th	e year and add \$10 Varsity 3 4 5 6 7 8 8 Subvarsity 3 4 5 5	\$150/\$99 \$150/\$99 \$103/\$83 \$127/\$100 \$148/\$112 \$163/\$123 per team per officials for 2019-2020 20	\$153/99 \$153/99 \$105/86 \$129/102 \$151/114 \$166/125 every team over 8 for w 2020-2021 0 153 3 105 3 105	\$156/101 \$156/102 \$107/88 \$132/104 \$154/116 \$169/128 ararity and \$7 for 2021-2022 1566 1566 1566 1566 1077 1322 154 100 103 103 866 104	156 156 107 132 154 169 2022-2023 159 159 159 159 159 159 109 135 157 105 88 88 106	159.12 109.14 134.64 157.08 2023-2024 162 162 162 162 162 162 162 162 162 162	162.3024 111.3228 137.3328 160.2216 175.8276 2024-2025 166 166 166 166 166 166 166 163 180 109 109 109 92 20110	165.548448 113.549256 140.079456 163.426032 179.344152 2025-2026 169 169 1166 143 167 184 	168.859417 115.8202411 142.8810451 166.6945526 182.931035 2026-2027 172 172 172 172 172 172 172 172 172 1	172.2366053 118.1366459 145.738666 170.0284437 186.5896557 2027-2028 2027-2028 176 176 176 176 177 173 191 191 191 116 116 97 7 117	175.6813374 120.4993789 148.6534393 173.4290126 190.3214489 2028-2029 179 179 179 123 152 177 195 118 118 118 99 91120	179.1949642 122.9093664 151.6265081 176.8975928 194.1278778 2029-2030 183 183 183 183 183 183 183 183 183 183	182.7788634 125.3675538 154.6590383 180.4355447

VII. COMMITTEE MEMBERS:

Chair Mike Book, Wiggins; Mike Hughes, Lakewood; Jason Wilkins, Cherry Creek; Shawn Terry, The Classical Academy; Ron Johns, Chatfield

CHSAA LEGISLATIVE COUNCIL COMMITTEE REPORT January 19, 2022

SPORTSMANSHIP

Harrison Chisum, Fort Morgan High School

Chair

1. MAJOR CHANGES/RECOMMENDATIONS:

A. There are no major changes to the current Sportsmanship initiatives. The Committee encourages schools to continue execute the following programs:

- i. Banner Attachment
 - a. Preseason Sportsmanship Planning
 - b. Postseason Sportsmanship Assessment
 - ii. Game Fan Behavior Expectation Signage
 - a. Prominently displayed at all playing facilities, all levels
 - b. Backs of programs, tickets, other game fliers

B. The Game Management and Sportsmanship Expectation Guide (Guide) continues to be your primary resource for things related to Sportsmanship. The recent trend of many of the CHSAA member schools is to create their own videos of what sportsmanship means to the players, coaches, and fans. These videos are shared in the few minutes before the start of contest and the National Anthem. Actual videos from Smoky Hill and Green Mountain high schools can be found on the CHSAA website under Sportsmanship, sample pre-contest videos.

C. It should be noted that Chatfield High School has a long-standing track record for conducting a Sportsmanship/Leadership Summits for schools in their districts. The Summit not only paves the way of sportsmanship for their league schools, it provides opportunities to address other topics of current trends and importance to its student attendees. The most recent version highlighted mental health, social media, social justice, sportsmanship video productions.

The Game Management and Sportsmanship Behavior Guide will continue to include new and innovative Sportsmanship Best-Practices.

Note: The Student Advisory Group to the Sportsmanship Committee shares that student fan bases are in support of promoting good behavior at games but need active support from athletic directors and game managers to address the small minority of students that can disrupt a game and may be asked to leave. The removal of unruly students would help create and maintain a culture of good fan behavior.

CR 7

Sportsmanship Committee Report January 19, 2022 Page 2

- I. Rationale
 - A. Planning/Preparing
 - B. Your best resource for sportsmanship
 - C. Rethinking our commitment and purpose
- II. FINANCIAL IMPACT
 - A. The cost to print or make flier/banner for all playing facilities
 - B. Paying game managers
 - C. None to schools

Sportsmanship Committee Report January 19, 2022 Page 3

COMMITTEE INFORMATIONAL ITEMS/NOTES:

- A. The students attending a league and district sponsored Sportsmanship Seminars report that sports officials have no biases, parents should only stand up and cheer for their student-athletes and nothing more, coaches should model good behavior and teach life lessons, and student-athletes should respect the game and themselves.
- B. Displays of acts of good sportsmanship are to be shared with the CHSAA office. Certificates are available.
- C. The list of acceptable and unacceptable behaviors is outlined in the Game Management and Sportsmanship Expectation Guide. Member schools are encouraged to review these behaviors prior to every sport season with coaches, students, and parents.
- D. CHSAA member schools "We Cheer For Our Team and Not Against Our Opponent" and "We Respect the Game" are official CHSAA sportsmanship messages.
- E. The online officials' and schools' evaluations and voting are designed to make both coaches and officials accountable. It is important that all parties participate in these activities.
- F. Over 210 schools are participating in the Banner Attachment Program for the next four years.
- G. The NFHS Learn site, <u>www.nfhslearn.org</u>, has a new free sportsmanship videos to share coaches, players, and parents.
- H. Continue to post the Venue Expectation Flier/poster. The template is available in the Game Management and Sportsmanship Guide.
- I. Recommend that school districts create a policy that an ejected coach meet with superintendent as part of satisfying requirements for being removed from probation or restriction.
- J. Recently added are six new Public Service Announcements: Simple Math, the Power of You, and Lost and Found. There is a Spanish script available in a text from.
- K. The PPAC & CSML Leagues Sportsmanship Ballot and Ranking system or Lakewood HS Game Management and Worker Assignment checklist.

Sportsmanship Committee Report January 19, 2022 Page 4

COMMITTEE MEMBERS:

Chairperson – Harrison Chisum, Fort Morgan High School; Casey Powell, Aurora Public Schools; Jared Felice, Fountain Fort Carson; Kate Dresher, DSST Montview; Bret Shanklin, Frontier Academy; Autumn Sereno, Green Mountain.

SPORTS MEDICINE ADVISORY COMMITTEE (SMAC)

Kevin Clark, Thompson School District

Chair

CR 8

I. MAJOR CHANGES:

No major changes

- II. <u>RATIONALE</u>: No major changes
- III. <u>FINANCIAL IMPACT</u>: No major changes

IV. INFORMATIONAL ITEMS:

- A. The CHSAA SMAC has adopted an updated Air Quality informational document and chart
- B. The CHSAA SMAC has adopted a Bloodborne Infectious Diseases section as a new addition to the Sports Medicine Advisory Committee Handbook.
- C. The CHSAA SMAC is currently in the process of updating the Heat Illness section of the Sports Medicine Advisory Committee Handbook.
- D. The CHSAA SMAC is currently in the process of creating a chart to alternatively present information currently found in the Cold Weather section of the Sports Medicine Advisory Committee Handbook.
- E. The CHSAA SMAC is organizing and planning for the addition of a sports medicine presentation at the CHSAA All School Summit.
- F. Schools need to ensure they have Emergency Action Plans (EAP's) for all their athletic and activity programs including marching bands.
- G. All schools should have an AED that is easily accessible on all sidelines, courts and auditoriums, with a 3-minute response time.
- H. The SMAC strongly encourages the use of the American Academy of Pediatrics Pre-Participation Exam form for all sports physicals.

V. <u>COMMITTEE MEMBERS</u>:

Kevin Clark (Chair), Thompson School District (2024); Richard Hargrove, Springfield High School (2022); Wendy Coppersmith, Windsor High School (2022); Scott Yates, Kent Denver (2022); Jim Keller, CATA President (Pres. Term); Darryl Miller, MS, ATC, EMT, CSCS; Chad Smidt, MA, ATC, Orhopaedic & Spine Center of the Rockies; K. Brooke Pengel, M.D., Rocky Mountain Hospital for Children; Aaron Provance, M.D., Children's Hospital Colorado; Jay Albright, M.D., Children's Hospital Colorado; Jack Spittler, M.D., UC Health; Dominic DiManna, CATA Liaison; Justin T. Newman, M.D., Advanced Orthopedic; Sue Kirelik, M.D., CarePoint Health; Deb Jacobson, M.D., SCL Health; Alex J. Reed, PsyD, MPH, UC Health; Karen Higel, Denver Public Schools (2024); Adam Baumgartner, Rye High School (2024); Erica Elzey, M.D., Kaiser Permanente

CHSAA LEGISLATIVE COUNCIL COMMITTEE REPORT March 3, 2022

Tournament Playoff and Finance

David Walck, Fossil Ridge High School

Chair

I. MAJOR CHANGES FROM LAST YEAR'S REPORT:

- A. No Gate Fee of \$400 added to 6-Man football.
- B. Additional language around security expenses added to clarify that sport Commissioner's have ability to approve post-season security expenses that exceed regular season security expenses.

II. <u>RATIONALE:</u>

- A. It is difficult for some schools participating in 6-Man football to charge a gate at their venues. The gate collected and income to CHSAA from 6-Man was evaluated in order to determine the 6-Man No Gate fee.
- B. Security expenses vary per school and post-season game, and there are times where additional security is needed in the post-season. Since this expense can be included on the TP&F Report, the CHSAA Assistant Commissioner per sport has the ability to approve post-season security expenses that exceed regular season expenses. This encourages checks and balances since schools must verify their security expenses in the TP&F Report.

III. FINANCIAL IMPACT:

- A. Minimal financial impact since now 6-Man football hosts are allowed to pay the No Gate Fee versus collecting a gate that has been difficult to collect. The fee is in line with what 6-Man hosts have been paying to CHSAA.
- B. No impact since security expenses are an allowable expense. Approval may be needed depending on the post-season event.

IV. INFORMATIONAL ITEMS:

A. The No Gate Fee will be reviewed for all sports next year since it hasn't been updated since its inception.

VI. <u>COMMITTEE MEMBERS</u>:

David Walck, Fossil Ridge (chair); Marcie Hamm, Bayfield; Emerald Murphy, Centaurus; Caryn Gibson, Delta County SD; Jared Felice, Fountain Fort Carson

PURPOSE/MISSION STATEMENT:

Tournament Playoff and Finance (TP&F) exists to maximize funding opportunities through gate revenues during CHSAA postseason contests. One-third of the CHSAA operating budget is reliant on this

CR 9

income. Additionally, TP&F funds are collected through a revenue sharing model with the intent to offset travel and host school expenses through participation in the postseason.

The use of premier venues for CHSAA culminating championship events incurs greater expenses to facilitate these events. As venues increase their fees, the TP&F must also adjust the fee structure in order to continue providing opportunities at these premier venues. Without this revenue, funding would have to be charged back to schools in the form of higher dues, participation fees or other means in order to generate funding to operate the association.

POLICY STATEMENT

Tournament Playoff and Finance (TP&F) exists to maximize funding opportunities through gate revenues during CHSAA postseason contests. One-third of the CHSAA operating budget is reliant on this income. The use of premier venues for CHSAA culminating championship events incurs greater expenses to facilitate these events. As venues increase their fees, the TP&F must also adjust the fee structure in order to continue providing opportunities at these premier venues.

The TP&F Committee provides oversight on developing a financial system for postseason play that recognizes the limitations on school budgets and on CHSAA. When a proposal is made from a league, committee, BOD, CHSAA, etc. that impacts the postseason, there needs to be informed communication between the person/group making the proposal and the CHSAA commissioner who oversees that sport/activity, especially when there is a financial impact. This communication should be documented on the proposal checklist. The financial impact data will then be included as part of the proposal in any written reports or communication. The CHSAA will include this process on the proposal form.

The TP&F Committee strongly encourages all CHSAA sports committees to set geographic proximity as a primary consideration when determining post season playoff formats. In this era of diminishing resources, it is imperative that schools and seeding committees conserve financial resources in the athletic arenas. While this committee has no authority over league and regular season playoff systems that believes that it should do its part in conserving resources by constructing postseason playoff systems that keep travel and missed school time to a minimum.

With the aforementioned criteria in mind, the committee believes that it is in the best interest of high school sports to ensure the continuing support of our communities, school boards, and CHSAA. The surest way to accomplish this rests with sports committees in their planning for postseason play.

TP&F Handbook

TOURNAMENT DIRECTOR RESPONSIBILITIES:

As a host of a CHSAA postseason game or tournament, it is important to understand your responsibilities. Below is an overview of these responsibilities.

- A. What you are hosting
 - Head-to-head Game
 - $\circ\,$ Hosting one game against one other team
 - Multi-Team / Tournament

- Hosting multiple games, a quadrant of games or a district/regional tournament over one or multiple days.
- Football/4A Great 8 Basketball
- B. Ticket Prices/Gate Admissions
 - The host is expected to charge a gate.
 - Tickets prices vary from sport-to-sport and from round-to-round.
 - Select sports are exempt from charging a gate but will be charged a fee in lieu of gate admission when approved by the Commissioner.
 - Select sports include district baseball, field hockey, gymnastics, boys'/girls' lacrosse, boys'/girls' soccer, regional softball
- C. Officials
 - Normally, CHSAA will assign officials for all post season play.
 - Amounts for officials pay can be found in the Arbiter.
 - The host is responsible for paying officials for all rounds.
- D. Visiting Team(s) Reimbursement
 - Reimbursement includes
 - Mileage, meals & hotel
 - Round trip mileage will determine if the visiting team will receive reimbursement for travel, meals and/or hotel. See reimbursement section for more details.
 - Head-to-head & Football
 - \circ The host is responsible for paying visiting team reimbursements even if a deficit was incurred
 - \circ If no gate was taken, the host is still responsible for paying visiting team reimbursements
 - Multi-team/Tournament
 - \circ The host is responsible for paying all visiting team's reimbursements. Some exceptions apply; See reimbursement section for exceptions
- E. Additional Expenses
 - Police/Security This is the only allowable expense a host can record on the reporting form for all sports except for football only when CHSAA approves.
 - Awards The host is responsible for paying the cost of district/regional awards

CHSAA Playoff reporting form and monies should be submitted to the CHSAA office within ten (10) business days following the conclusion of the event.

NOTE – All visiting schools MUST receive a copy of the report for their records.

NOTE - In order to defray expenses, the host school shall consider all ways to decrease costs. The use of volunteers (parent, booster or student organizations) is encouraged. Only absolute and necessary workers should be hired. Hospitality should be limited and the numbers of officials should be hired as directed by the Legislative Council.

VI. FACILITIES:

A. If a district or regional **elects** to use a rented facility, the cost for the rental must have prior approval by the CHSAA Commissioner and a majority of teams in the district or regional. The

rental cost is then incurred by the host school or if prior agreed upon by a majority of teams involved, this cost can be shared by all schools.

- B. If a district or regional hosted by a school is required to use a rented facility, the cost for the rental is shared by all schools in the district/regional and is not included in the 20% host expense. This shared expense would then be considered an allowable expense.
- C. Great 8 and beyond when choosing to use a facility that charges a set amount for expenses, but not owned by a school district, the Commissioner may approve the participating school(s) to pay for additional expenses, with prior approval.

VII. ADEQUATE FACILITIES ARRANGEMENTS:

In the playoffs, the Commissioner has the authority to select the site based on the adequacy of the seating, field conditions, court size, etc. Football host teams must have approval.

VIII. ADMISSIONS:

Gate Collected

- A. Minimum prices have been established for all playoff games (all classes of schools and at all levels of playoffs.)
- B. Minimum ticket prices will be sent to you in a separate attachment well in advance of the event.
- C. All changes to prices need prior approval by CHSAA Commissioner and must be reported accordingly on financial report.
- D. Admission prices for State Final events, including football playoffs, are established by the CHSAA Board of Directors.
- E. The age at which senior citizen rates apply is 60.
- F. Exception to the required minimum admission prices (in case of extenuating circumstances) may be appealed to the CHSAA Commissioner and/or the Board of Directors. Note, past experience has shown public relations are enhanced if people are paying the same price for the same type of game at each location.

No Gate Collected: Select Sports

A. A school hosting a contest on the state championship bracket may opt to pay a set per game fee to CHSAA in lieu of charging admission. When paying this fee, hosting schools are still responsible for any travel guarantee due to the opponent, officials' payments and other costs associated with hosting these contests. Pre-approval from CHSAA is required for implementation.

*This is a per game fee when hosting multiple games at one site. Fees are collected for each game.

SPORT	Class	Fee
Baseball Regionals	3A, 4A, 5A	\$100
Football	6-Man	\$400
Field Hockey		\$115

Boys' Lacrosse		\$150
Girls' Lacrosse		\$125
Boys' Soccer	3A	\$150
,	4A, 5A	\$200
Girls' Soccer	2A	\$125
	3A, 4A, 5A	\$150
Softball Regionals	3A	\$100
	4A, 5A	\$400

IX. OFFICIALS' EXPENSES:

- A. Officials will be assigned by the officials association or the CHSAA for all post season play. These assignments can be found in the Arbiter.
- B. Mileage 40¢ per mile Mileage for metro areas will be \$2.00 per day. Travel mileage for all play-offs will be calculated by Arbiter using zip code to zip code.
 - 1. Only one driver will be paid for each contest. This will be paid to the official on the crew who travels the furthest. Issues with multiple drivers must be solved between the officials and the assignor prior to the game.
 - 2. In lieu of per diem, a rider fee of \$10 is paid to officials, non-drivers only, who are riding on trips of 75 miles or more one-way. Prior to semi-finals officials mileage capped at 250 miles one way and 500 miles round trip.
 - 3. A hotel allowance of \$50 is paid to any official traveling over 50 miles one way (100 miles round trip) only while officiating a multi-day tournament. More than 200 miles of travel one way will get a hotel for single day contest.
- C. When the CHSAA office is responsible for paying mileage to state playoff events, the Board of Directors will determine the amount paid.

X. VISITING TEAM(S) REIMBURSEMENTS: (Travel, Meals, Hotel)

The host of any post season game/tournament is responsible for figuring visiting team(s) reimbursements. These reimbursements are NOT intended to cover 100% of visiting team actual expenses, but help offset any expenses incurred. This reimbursement is guaranteed to the visiting team(s) unless all participating teams agree to no reimbursement prior to the game/tournament. Meal and hotel is still based on the shortest route unless determined and agreed upon in advance.

Head-to-Head Guarantee

A. If two teams are in a playoff and the host school will not guarantee expenses of the team designated to travel and that team will guarantee the expenses of the designated host school, then the site shall be reversed, and the host team will be required to travel. (Note: In either case, the school originally assigned the host role, will retain that status for the purpose of charged home contests and coin flips.)

B. If neither team will guarantee the expenses, the game will be played at the designated site as assigned by CHSAA and both teams will share in the deficit. The school originally determined to host will prepare and submit the required CHSAA financial statement.

Multi-Team/Tournament Guarantee

- A. In district and regional tournaments involving three or more schools, the host school shall receive 20% of the gross for expenses to conduct the tournaments. If the additional expenses to conduct a tournament exceed the 20%, by **prior mutual agreement** by all participating schools, all schools will share in the deficit.
- B. In all situations in which the home school is responsible for guaranteeing the expenses of the visiting schools, all schools must negotiate an understanding of what expenses will be paid preferably as soon as possible after the opponents are determined.

XI. TRANSPORTATION ALLOWANCE:

- A. To be consistent in allowing the amount specified, mileage in each case will be calculated based on site to site mileage as determined by an internet mileage program, using the shortest route for mileage.
- B. A team must travel on a bus to receive travel reimbursement. If a team uses personal vehicles as transportation to a game/tournament they will not receive travel reimbursement.
- C. The following is the established transportation reimbursement for all State Districts, State Regionals and State Final playoffs and is based on round trip mileage for each actual participant.

Note – The below formulas for transportation have been pre-set in the T&PF reporting form.

All Sports, except Football

- A. Teams traveling under 120 miles round trip will be reimbursed a flat-rate of \$90.
 - This flat-rate is to cover mileage and meals for the visiting team(s).
- B. Teams traveling over 120 miles round trip will be reimbursed using the above calculation.
 - Reimbursement will be paid \$.05 cents per mile based on allowable team personnel.
 - Number of allowable team personnel x round trip mileage x \$.05
- C. Maximum number of allowable team personnel:

*Roster count plus no more than 3 coaches and/or non-participants must not exceed the following maximums:

Sport	Maximum
Baseball/Soccer/Softball	21
Basketball	15
Field Hockey/Lacrosse	18
Volleyball/Wrestling	17

Football

- A. Teams traveling under 120 miles round trip will be reimbursed a flat-rate of \$180.
 - This flat-rate is to cover mileage and meals for the visiting team (no meals are to be calculated)
- B. Teams traveling 120-399 miles round trip will be paid at \$1.25 per mile.
- C. Teams traveling 400 + miles round trip will be paid at \$1.25 per mile for miles 1-399 and miles 400 + will be paid at \$1.00 per mile.
- D. Maximum number of allowable personnel:
 - *Roster count plus no more than 5 coaches and/or non-participants must not exceed the following maximums:

Class	Maximum
A6 & A8	25
1A	35
2A	40
3A	44
4A	47
5A	50

XII. MEAL ALLOWANCE:

- A. Meal allowance, where permitted in team competition, may apply at all district, regional and state playoff tournament levels when travel is in excess of 60 miles (road miles one-way) or 120 miles round trip, and/or involves overnight lodging for tournament play.
- B. The meal allowance for all sports in all district and state playoff tournaments will be as follows:

Meal	Amount
Breakfast	\$4.00
Lunch	\$5.00
Dinner	\$6.00

- C. Meal allowance is based on the maximum number of participants allowed for reimbursement shown in the transportation section.
 Note The meal reimbursement formula is **NOT** pre-set in the T&PF reporting form and needs to be calculated manually.
- D. The above meal allowance does not pertain to the host school.
- E. The Commissioner will decide the number of allowable meals for state playoffs as noted under Item A.

XIII. HOTEL ALLOWANCE:

- A. Hotel allowance will be \$12.00 per night for actual participants based on the number shown in the transportation section.
- B. A team must travel at least 200 miles one way before overnight lodging is allowed. It must travel 325 miles one way before the second night lodging is permitted. Hotel lodging should be approved in advance by the Commissioner.

Note - Hotel reimbursement does not apply to two-day state tournaments.

Note - The hotel reimbursement formula has been pre-set in the T&PF reporting form.

- C. In the event a two-day tournament or more is involved, schools must receive prior approval from the CHSAA Office for the allowable number of overnight lodging and corresponding meals. This will be predicated on the scheduled starting time of the school's first contest, weather conditions, and overall distance from the site. Note, for single-day tournaments, the conditions as indicated above will apply.
- D. In the event of an emergency such as a storm, and the traveling team is forced to remain longer, a contingency fund will be set up by the CHSAA to defray unexpected expenses. Such hardship cases will be decided by the Commissioner. If the balance of the contingency fund is unable to cover costs, it will be prorated among the affected schools.
- E. Hotel expenses will only be allowed for actual overnight used.

XIV. <u>ALLOWABLE EXPENSES</u>:

- A. The allowable expenses are NOT INTENDED TO COVER ALL expenses incurred, but rather to help offset them.
- B. Security:
 - a. At the discretion of the host school, expenses in employing police may be added to the maximum allowable game expense. Expenses must be itemized.
 - b. The CHSAA Assistant Commissioner (for that sport) has the authority to approve the security cost of a post-season event if it exceeds the regular season security cost.
- C. At the discretion of the host school, expenses in employing an Athletic Trainer may be added to the maximum allowable game expense. This expense must be itemized and is limited to:
 - a. \$50 for a single contest
 - b. \$150 for multi-team event
 - c. \$150 for wrestling regional per day
- D. Maximum host school allowable game expenses for football, great 8 basketball for game help (not including police/security) & regional softball facility rental:

Football	Maximum	All other Sports Great 8 & Beyond	Maximum
A6 & A8	\$300	1A & 2A	
1A & 2A	\$400		
3A	\$550	4A	\$700

4A	\$675	Regional Softball Facility Rental	Maximum
5A	\$750	3A, 4A, 5A	\$500

- E. In emergency situations which make it impossible for the home school to stay within the above maximum allowable expenses, <u>the CHSAA Commissioner</u> may approve deviations from the maximum allowable expenses.
 - 1. Bleachers moved in is an expense of the host school.
 - 2. Snow removal is the financial responsibility of the host school.
- F. In the case of a weather emergency during a state playoff contest, additional team expenses for meals, lodging and transportation incurred may be reimbursed from the contingency fund upon application to the Commissioner or designee.

XV. FEES COLLECTED BY CHSAA

NOTE - The Commissioner is authorized to conduct spot audits of playoff attendance and receipts.

*Host school may be responsible for the Wilson Volleyball and Soccer Ball cost.

All Sports, except Football

- A. Ice Hockey 1st and 2nd rounds, all cost profits and/or deficits are shared by the participating schools at each site.
- B. In 1A-2A baseball up to the regionals, CHSAA will not take a percentage of the gross receipts. The home school will incur its expenses, the visiting school will incur their expenses and if there are gate receipts, these gross receipts will be split between the participating schools.
- C. In basketball, gymnastics, soccer, volleyball, wrestling, field hockey, lacrosse, baseball, and softball in the District, Regional and Final playoffs, CHSAA will receive 20% of the adjusted gross receipts.
- D. Starting with great 8 round, any game hosted at a school site, CHSAA will receive 10% of gross receipts and 70% of net proceeds, after expenses have been paid for all playoff games. The two participating schools will divide (equally 15% each) the remaining 30% of the net proceeds. Allowable expenses will be applied.

Football

- A. In football, CHSAA will receive 10% of the gross receipts and 70% of the net proceeds, after expenses have been paid for all playoff games. The two participating schools will divide (equally-15% each) the remaining 30% of the net proceeds.
- B. When a football championship game is played at a predetermined high school site, each competing school will receive 10% of the gross income. The school or facility hosting the contest will also receive 10% of the gross. The remaining 70% of the gross income will go to the CHSAA.
- C. When a multi-classification football championship event is held at a predetermined site, each team's share of the gate will be determined by the CHSAA.
- D. In football only, if the host school shows a net loss greater than the amount shown on the statement, which should be paid to the CHSAA, no money is owed to the CHSAA.

- Example 1: If a school hosting a football playoff game shows a net loss of \$1.00 and the CHSAA share shown on the statement is \$50.00, the net amount paid to the CHSAA is \$49.00.
- Example 2: If a school hosting a football playoff game shows a net loss of \$100.00 and the CHSAA share shown on the statement is \$50.00, no money is owed to the CHSAA.

XVI. STATE TOURNAMENT REIMBURSEMENTS

A. Allowances will be made (if gate receipts exceed the expenses, and the balance is sufficient) for travel, meals and hotel in baseball/softball, basketball, football, ice hockey, soccer, volleyball and wrestling at state championship events.

NOTE: If the balance at state championship events is not sufficient to pay allowable expenses as outlined in this report, payments to schools will be prorated.

NOTE: Travel expense reimbursement is funded according to the CHSAA formula and may or may not cover all travel costs, due to the prevailing costs for distance traveled, mode of travel, etc.

- B. A team's expenses will cease after that school's representative has been eliminated from further participation. In the case of wrestling or other individual sports, a team's expenses will cease when the last team member has been eliminated from further participation (not to include metro area as noted under wrestling). This is not intended to affect return home expenses.
- C. In all state culminating events (except football), CHSAA will retain 10% of the gross, then pay expenses on a prorated basis, based upon all allowable meals, hotel and transportation. After all allowable expenses have been paid, CHSAA will retain the balance.
- D. The CHSAA Board of Directors will make the determination after the final Audit in July as to if there is enough money to reimburse for state tournament travel for the prior year.
- E. When an independent school (including a school playing in a league out of its classification) is assigned to a (basketball, volleyball) regional qualifying tournament, its expenses for travel, meals and lodging will be reimbursed in accordance with the above policy, up to a point no greater than the reimbursement granted the furthest league member participating in terms of travel distance. In the event additional reimbursement is due, the balance will be made by the CHSAA.

XVII. POLICIES:

- A. Support Group Admission Admission procedures at district, regional, sectional and state championship events will be determined by the Commissioner and/or Board of Directors. Admissions of these support groups are to be consistent from sport to sport and/or activity. Bands and/or Spirit groups will only be admitted in uniform and with a director or sponsor.
- B. There will be no entry fees assessed/charged at any qualifying meet, tournament, event, or contest when purchasing awards.
- C. Co-op Schools (Trophies)--If a cooperative school wins a trophy at the final state championship level, the CHSAA will provide a duplicate trophy for the second school. CHSAA will assume the cost.
- D. Committee members and seeding committee members can be paid on a formula different than that for paying teams when the Board of Directors determines it necessary. The Board of

Directors will set these amounts. The committee members from the metro area will receive a \$10.00 mileage reimbursement, and the Association, when applicable, will pay for their lunch.

XVIII. INFORMATIONAL ITEMS:

- A. The Commissioner may call a special meeting of this committee, which shall have the power to adjust items of this report in response to severe economic changes.
- B. When discussing more revenue back to schools for hosting the \$100.00 reimbursement to an individual school is magnified over the number of sites as an estimated \$150,000.00 loss to the Association.
- C. The Committee discussed the future possibility of applying a sport specific average officials' fee to a financial report.
- D. *The Committee expressed the need/requirement for sports' committees to show previous years' sport specific financial expense/revenue line items and the estimated future financial impact to the CHSAA when format changes are proposed by the committee.

* New Informational Items.

CHSAA LEGISLATIVE COUNCIL COMMITTEE REPORT November 1, 2021

MUSIC

Kevin Beaber, CMEA President

Chair

I. <u>MAJOR CHANGES FROM LAST YEAR'S REPORT:</u> A. None.

II. <u>RATIONALE:</u>

A. None.

III. FINANCIAL IMPACT:

A. None.

IV. DATES:

Scheduling format: Solo & Ensemble - February 1 (February 2, if 1st is a Sunday) Large Group – Any weekday (M-F) in April, if a full week

Large Group Music Festivals	April 2023
	April 2024

Solo & Ensemble Music Festivals

In Person - March

V. <u>NOTES</u>:

Please take note of these rotations and plan accordingly. Planning should be the responsibility of the music director, activities director, principal and perhaps the district office. The committee would support off-site locations such as community colleges, recreation centers, and other performing arts facilities to better accommodate your school's schedule and needs. If your school is unable to host a festival within the parameters set forth in this report, it is your school's responsibility to find a replacement. If you would like to be taken off the rotation completely, please contact the CHSAA Music Committee.

CR 10

Music Committee Report November 1, 2021 Page 2

VI. LARGE GROUP ROTATIONS:

WESTERN REGION

NORTHERN

2022	West Grand High School (Instrumental)	2022	None
2022	Rifle High School (Vocal)	2023	Weld County School District 6 (Greeley)
2023	Salida High School (Instrumental)	2024	St. Vrain School District (Longmont)
		2025	Poudre School District (V-Rocky Mtn; I-Ft Collins)
NORTHWESTERN		2026	Thompson School District (Loveland)
2022	Grand Valley High School (Instrumental)	2027	Weld County School District 6 (Greeley)
	ζ, , ,	2028	St. Vrain School District (Longmont)
METROPOLITAN REGION			
DENVER I (Instrumental)		DENVER II (Band)	
2021-2022	Hinkley High School	2021 - 2026	Rock Canyon High School
	Mountain Vista (Orch)		
DENVER III (Vocal)		DENVER IV (Vocal)	
2020	Legacy High School	2021 - 2025	Rock Canyon High School
DENVER V (Instrume	ntal)		Denver V (Vocal)
2021-2022	Cherry Creek SD (CTHS)	2021 - 2025	Standley Lake High School
SOUTHWESTERN REGION		SOUTHERN REGION	
2020 - 2021	Bayfield High School	2021 - 2025	Pueblo West (Vocal and Instrumental)
2022 2222			,

2022 - 2023 Montezuma-Cortez HS 2024 - 2025 Bayfield High School

SOUTHEASTERN REGION

2021 - 2025 Lamar HS-Arkansas Valley Inst.

Music Committee Report November 1, 2021 Page 3

COLORADO SPRINGS REGION

Colorado Springs Instrumental

2021 - 2022 No Site

2021 - 2022 No Site

Colorado Springs Vocal

2020 - 2025 Doherty High School

VII. INFORMATIONAL ITEMS:

A. None

VIII. <u>COMMITTEE MEMBERS:</u>

Kevin Beaber, CMEA President, Chair; Janay Bird, St. Vrain; Kurt Elliott, Strasberg; Laurilea McDaniel, D11; Brady Loyd, Bear Creek; Ryan Woodworth, Boulder; Meaghan Quigley, DSA; Corrie Hitchens, Chatfield; Bill Kohut, CMEA (Adv.); Jack Yonce (All-State Band Advisory), Stacy Miller (All-State Choir Advisory); Courtney Dowling (All-State Orchestra Advisory).

SPEECH

Ashley McCulloch, Eaglecrest High School

Chair



I. MAJOR CHANGES FROM LAST YEAR'S REPORT:

- A. Adopt the NSDA 8-minute prep time in Policy Debate pilot for the 2021-2022 school year.
- B. Adopt the NSDA Interp Source Rule pilot for the 2021-2022 school year.
- C. Congressional Debate will remain a pilot event for an additional year.
- D. Judge pay at CHSAA tournaments will increase to \$15 per round judged. Judges who judge 3 or more rounds of Policy debate and/or waved PF or LD debate will receive a \$40 bonus.
- E. Clarification provided around judging requirements at CHSAA tournaments. Each school is required to provide at least one coach to assist in the operation of the tournament (tab worker, judge, extemp prep, etc.). Additional coaches who serve as judges can choose to receive pay for rounds judged.
- F. Pilot the use of the Arbiter system for judge background checks to determine feasibility of requiring background checks for the 2023-2024 school year.
- G. Shift from Festival and Tournament classifications to 3A, 4A, 5A classifications.
 - i. Debate topics used at each classification's State Tournament will match the month during which the first day of the tournament is held for that classification's State Tournament.
 - ii. Dates
 - iii. Elimination of Regional Tournament structure. Instead, each school will be able to bring up to four entries in each event to the State Tournament for their classification.
 - iv. Entry fees will increase from \$13 per student to \$20 per student for all State Tournaments.
 - v. Double Entry will be allowed at the 3A State Tournament, but not at the 4A or 5A State Tournament.
 - vi. Events offered at 3A State will mirror those currently offered for State Festival. Events offered at 4A and 5A State will mirror those currently offered for the State Tournament.
- H. A team sweepstakes award will be piloted in the 2022-2023 school year.
- I. Individual awards given at the State Tournaments will align with those given in athletics (like wrestling and track)
- J. In Original Oratory and Informative Speaking, a student holding a manuscript may not be ranked higher than fourth in the round.

II. <u>RATIONALE:</u>

- A. Aligning with NSDA rules helps students be more competitive at National competitions and provides greater consistency for judges.
- B. Aligning with NSDA rules helps students be more competitive at National competitions and provides greater consistency for judges.
- C. As Congressional Debate has only been run at the 2021 virtual State Tournament, an additional year to allow further review and the possible impact of the shift to three classifications is needed.
- D. Increasing judge pay to more align with minimum wage allows us to fairly compensate judges for their time and will aid in the recruitment of more diverse judging pools.

- E. The judge requirement rule lacked clarity regarding coaches who take on a role in running the tournament and how that factors into the judging requirement.
- F. Piloting the Arbiter system for background checks can provide affordable opportunities for judges to be vetted by an outside system to ensure that they pass background checks. Additionally, there has been discussion around building out our judge certification process through Arbiter to create a more accessible judge certification process, so a pilot of this system will help us explore how we can leverage this system more broadly in our community.
- G. The creation of a third division will provide additional opportunities for students to compete for a state championship, will increase competitiveness, and will bring Speech and Debate into better alignment with other CHSAA sanctioned activities.
 - i. Provides consistency to ensure clarity regarding what debate topic will be debated for each tournament.
 - ii. All three State Tournaments will be held over two days, and they will be held on three separate dates to accommodate room needs and allow for shared judge pools. By breaking into three classifications, there is no longer a need for a regional qualifying tournament (and State Festival didn't use a regional qualifying system). This means that the weekends that were typically reserved for these qualifying tournaments are open for the 4A and 5A state championship competitions and allows the CHSAA season to end a bit earlier, which has been a consistent request of coaches. Maintaining the historical State Festival weekend for 3A maintains their season length.
 - iii. With the elimination of Regional tournaments, more autonomy is provided for coaches to determine how they want to fill their entry spots for the State tournament and can allow broader representation of schools statewide.
 - iv. With the elimination of Regional tournaments, the entry fee per student for the State Tournaments needs to increase to ensure financial stability, including costs of awards, site costs, and judge pay increases.
 - v. Double entry at the 3A level extends the festival format that these schools are familiar with and that is working for them. Under the current system for Tournament schools (to become 4A and 5A schools), students can double at Regionals; however, if they qualify in two events, they can only enter one event at State. Under this proposal, 4A and 5A students are still able to compete in only one event at State; however, since there is no regional qualifying event, with the exception of an alternate who may have been called in to compete, every student who would have been able to compete at regionals will now be able to compete at state.
 - vi. Keeping event offerings consistent in the transition from State Festival to 3A and State Tournament to 4A and 5A classifications maintains familiarity for coaches and students.
- H. Implementing a team sweepstakes award can help recognize a team's collective accomplishments at the State Tournaments, allowing for more support for programs within their communities.
- I. Aligning individual awards creates greater consistency in individual student recognition across CHSAA activities and can serve to help save costs as the number of State tournaments increases.
- J. As the rules for Original Oratory and Informative Speaking indicate that these speeches are memorized works, this change allows for some judge discretion as to the extent to which the script impacted the student performance, while providing a penalty for not being memorized.

III. FINANCIAL IMPACT:

- A. None
- B. None
- C. None
- D. Judges will continue to be paid by CHSAA. An increase in entry fees (G.iii) will help to offset this pay increase.
- E. None
- F. None cost of background checks will be covered by the individual judge (or their affiliated team, if the team chooses to do so)
- G. Classifications Increased entry fees per student participant will help ensure financial stability for the 3A, 4A, and 5A State Tournaments.
- H. Sweepstakes Awards This would translate to an overall State Championship team award and team banner.
- I. Individual Awards will modified to bring the Speech Activities Championship in alignment with the awards received in similar athletic programs; i.e., Track & Field.
- J. None

IV. <u>DATES:</u>

<u>Criteria</u>: 3A – Last Friday in January and following Saturday

4A – Last Friday in February and following Saturday 5A – Friday/Saturday after State Basketball (Basketball is the 2nd Thursday in March & proceeding Wed., following Friday & Sat.). Criteria can be modified depending on host site

- availability. Corresponding Dates as per criteria determined by Speech Committee.
- A. 3A State Tournament January 27-28, 2023* TBA
- B. 4A State Tournament February 25-26, 2023* TBA
- C. 5A State Tournament March 17-18, 2023* TBA *Pending site and date availability

V. <u>QUALIFYING FORMAT:</u> <u>3A SCHOOLS (38 schools)</u>

Alamosa	Ouray
Aspen	Pagosa Springs
Battle Mountain	Paonia
Cripple Creek - Victor	Platte Canyon
CSCS	Primero
Dawson School	Prospect Ridge
Eagle Valley	Pueblo Central
Faith Christian	Pueblo East
Fowler	Pueblo South
Frederick	Resurrection Christian
Ft. Morgan	Rye
Genoa-Hugo	St. Mary's HS
Hayden	Stargate
Jefferson Academy	Steamboat Springs
KIPP Collegiate Academy	Swink
Limon	The Vanguard School
Lotus School for Excellence	Trinidad
Mead	University Schools
Niwot	

4A SCHOOLS (50 schools)

Air Academy	Manitou Springs
Canon City	Mesa Ridge
Centaurus	Montrose
Central of Grand Junction	Mountain View
Cheyenne Mountain	Northridge
Colorado Academy	Palisade
Coronado	Palmer
Delta	Palmer Ridge
Discovery Canyon	Peak to Peak Charter School
Doherty	Pueblo Centennial
DSST: Byers	Pueblo County
Erie	Pueblo West
Evergreen	Sand Creek
Frontier Academy	Silver Creek
Fruita Monument	Standley Lake
Golden	Strive Prep: SMART
Grand Junction	Strive Prep:RISE
Greeley Central	Summit
Gunnison	The Classical Academy
Hoehne	Thomas Jefferson
La Junta	Thompson Valley
Lewis Palmer	Valor Christian
Liberty	Wheatridge
Littleton	Widefield
Longmont	Woodland Park

5A SCHOOLS (40 schools)

Arapahoe Aurora Central Bear Creek Castle View Chaparral Chatfield Cherokee Trail **Cherry Creek** Columbine Denver East Denver School of the Arts Denver South Douglas County Eaglecrest Fairview FFCHS Fort Collins Fossil Ridge George Washington Grandview

Greeley West Heritage **Highlands Ranch** Holy Family Kent Denver Lakewood Loveland Monarch Mountain Vista Mullen Overland Pine Creek Poudre Rampart Regis Rock Canyon Rocky Mountain Smoky Hill Thunder Ridge

> A. Tournament schools will use the following systems to determine state qualifiers from each region. QUOTA SYSTEM TO BE USED FOR ALL NON-DEBATE EVENTS Qualifying number for the Colorado State Speech Tournament (Numbers are based on entries who participate in at least two (2) rounds!

Number of Entries	Number to Qualify
1-5	2
6-10	3
11-15	4
16-20	5
21-25	6
26-30	7
31-35	8
36-40	9
41-45	10
46-50	11
51-55	12
56-60	13
61-65	14
66-70	15
71-75	16
76-80	17
81-85	18

In debate, all CX and PF teams and LD debaters with a 4-0 and 3-1 record at regional qualifying events will qualify to state. No alternates for state in debate events will be selected.

VI. INFORMATIONAL ITEMS:

- A. We have a CHSAA Hall of Fame inductee and a Sharon Wilch Lifetime Achievement Award winner.
 - a. Marti Benham, Cherry Creek CHSAA Hall of Fame
 - b. The committee has selected a recipient for 2022 Sharon Wilch Lifetime Achievement Award winner. This name will be released at the Speech and Debate Tournament in March.
- B. Subcommittees will be created/continued as listed:
 - a. JUDGE SUBCOMMITTEE: will continue to look at judge training, certification and the judge requirement
 - b. THREE CLASSIFICATION SUBCOMMITTEE: will look at logistics involved in shifting to three classifications
 - c. SUPPORT AND EQUITY ACCESS GROUP: will continue to look at diversity, equity and inclusion topics impacting the Speech and Debate community
- C. All subcommittees will be open to all interested coaches. There is a desire to have all regions represented on all committees. A member of each subcommittee will be invited to Speech Activities meetings to serve in an advisory, non-voting capacity.

- D. The Speech Activities Committee recommends that the CHSAA help provide resources and/or training for coaches who are interested in serving as equity officers.
- E. The Speech Activities Committee supports the recommendations of the Support and Equity Access Group to help create a more equitable competition environment for students.
- F. The handbook will be adjusted to cover the changes with the shift to three classifications.
- G. There will be a coaches' conference in the Fall. Anyone interested in helping to plan should contact Marti Benham, Renee Motter or Ashley McCulloch. A survey will go out in the Spring to seek input on conference sessions and presenters.

VII. <u>COMMITTEE MEMBERS</u>:

Ashley McCulloch, Chair, Eaglecrest High School; Sarah French, Greeley Central; Gregg Hawkins, Palisade; Maryrose Kohan, George Washington; Julie Mieklejohn, La Junta; Renee Motter, Air Academy; Anna Steed, Strive Prep RISE; Louis Uribe, University

CHSAA LEGISLATIVE COUNCIL COMMITTEE REPORT Sept 27, 2021

STUDENT LEADERSHIP

Alice Stoneback, Manitou Springs High School

CR 12

Chair

I. MAJOR CHANGES FROM LAST YEAR'S REPORT:

A. None

II. <u>RATIONALE</u>:

A. N/A

III. FINANCIAL IMPACT:

A. N/A

IV. DATES & SITES:

A.	Fall Leadership Summits	Palisade, Oct 15, 2021 Limon HS, Oct 29, 2021 Overland HS, Nov 13, 2021
В.	CHSAA Spring Conferences	Jan-April (virtual webinars)
C.	Advisor U	April 11
D.	National StuCo Conference	June 22-24 (East Coast)
E.	CHSAA State Student Leadership Summer Conference	July 8-10 Hotel Elegante

V. INFORMATIONAL ITEMS:

- A. Deadline for State Rep applications will be March 4, 2022. Committee will select State Reps by April 8, 2022.
- B. Student Leadership Awards: Council of Excellence Award, found on NatStuCo.org. Warren Shull Award, CHSAA Student Leadership Advisor of the Year, and Earl Reum Award, Professional Development Award which will award years of service by an advisor in Colorado, is chosen at Advisor U (Application deadline January 31).

VI. <u>COMMITTEE MEMBERS</u>:

Alice Stoneback, Manitou Springs (Chair); Dave Carlo, Palisade; Trey Downey, Grand Junction Central; Cassandra Tafoya-Chavez, Abraham Lincoln; Chuck Puga, Smoky Hill; Polica Houston, Gateway; and Emily Dunn, Fort Collins.

BASEBALL COMMITTEE

Chair: Aaron Riessen

CR <u>13</u> Report No.

I. MAJOR CHANGES FROM LAST YEAR'S REPORT:

- A. Subvarsity time limit
 - No new innings after the two-hour time limit. This applies to all games (doubleheader, single game, etc.)
- B. Postseason seeding criteria
 - 1A: Each district will qualify its top two finishers in each district to regionals.
 - The next six (6) teams in the RPI/MaxPreps rankings will also make regionals. If a district has fewer than 5 teams, then it will receive only one automatic qualifier and the remaining qualifier will be selected from the RPI/MaxPreps rankings.
 - Districts champions will be seeded by RPI/MaxPreps 1-5, with the top 4 serving as regional hosts. The fifth district champion will be seeded 5th. The remaining teams will be seeded in RPI/MaxPreps order, avoiding first-round district match-ups.
 - 2A-5A: Thirty-two (32) teams qualify for the regional tournament based on RPI/Maxpreps. League Champions not in the top 32 would receive an automatic qualifying position. The eight (8) teams with the highest RPI/Maxpreps host regionals, the remaining twenty-four (24) teams will then be seeded by RPI /Maxpreps and then any first-round league match-ups will be adjusted. The bottom eight (8) teams may be moved for geographical purposes.
- C. Game minimums for postseason
 - 1A 12, 2A-3A 17, 4A-5A 19

II. <u>RATIONALE:</u>

- A. Uniformity across the state and officials retention.
- B. Consistent and transparent seeding criteria.
- C. Minimum games allows for consistency in data points for seeding.

III. FINANCIAL IMPACT:

- A. None
- B. None
- C. None

IV. INFORMATIONAL ITEMS:

A. None

V. QUALIFYING FORMAT AND LEAGUE ASSIGNMENT BY CLASS

1A Classification Schools 1-100

District One	District Two	District Three	District Four	District Five
Antonito	Cripple Creek	Denver Jewish	Cheyenne Wells	Briggsdale
Centennial	Elbert	Flatirons Academy	Eads	Caliche
Dove Creek	Evangelical Christian	Gilpin Co	Granada	Fleming
Nucla	Kiowa	Longmonth Christian	Holly	Haxtun
Sanford	Miami-Yoder	Mile High Acad.	La Veta	Merino
Sierra Grande	PP Christian	Rocky Mtn. Lutheran	Stratton	Otis
	Simla		Manzanola	Peetz
	Cotopaxi		Springfield	Prairie
				Weldon-Valley
				Akron

1A REGIONAL QUALIFYING

1. Each district will qualify its top two finishers in each district to regionals.

2. The next six (6) teams in the RPI/MaxPreps rankings will also make regionals. If a district has fewer than 5 teams, then it will receive only one automatic qualifier and the remaining qualifier will be selected from the RPI rankings.

3. Districts champions will be seeded by RPI/MaxPreps 1-5, with the top 4 serving as regional hosts. The fifth district champion will be seeded 5th. The remaining teams will be seeded in RPI/MaxPreps order, avoiding first-round district match-ups.

1A District Information

<u>District Assignments</u>: Schools may elect to compete in a full schedule within their district to determine their seeds for the district tournament play or to establish some other method. This must be determined before the season begins and reported to the CHSAA by March 15. Also, multi-league districts must decide their tournament seeding procedures prior to the beginning of the season.

NOTE: Schools listed that are not planning on fielding a team should contact the CHSAA office immediately. In order to qualify for playoffs 1A schools must play a minimum of 12 games.

2A Classification Schools 101-270

Mile High	So. Peaks	Santa Fe	Lower Platte	Tri-Peaks
Clear Creek	Center	Crowley Co.	Holyoke	Buena Vista
Dawson	Custer Co.	Fowler	Sedgwick CO.	Ellicott
Denver Acad.	Del Norte	John Mall	Wiggins	CS Christian
Den. Christian	Monte Vista	Las Animas	Wray	St. Mary's
Estes Park	Sanford	Rocky Ford	Yuma	
Lyons	Sargent	Rye		Western Slope
FR Christian	South Park	Swink	Union Pacific	Grand Valley
Machebeuf	Trinidad		Burlington	Meeker
Skyview Academy	Ignacio	Frontier	Byers	Rangely
Gilpin County		KIPP Collegiate	Limon	
DaySpring Christian	Confluence	Platte Canyon		Black Forest
Longmont Christian	Campion Academy	Arrupe Jesuit	San Juan	Calhan
			Ignacio	Dolores Huerta
				Peyton

2A REGIONAL QUALIFYING

Thirty -two (32) teams qualify for the regional tournament based on RPI/Maxpreps. League Champions not in the top 32 would receive an automatic qualifying position. The eight (8) teams with the highest RPI/Maxpreps host regionals, the remaining twenty-four (24) teams will then be seeded by RPI /Maxpreps and then any first-round league match-ups will be adjusted. The bottom eight (8) teams may be moved for geographical purposes.

3A Classification Schools 271-630

Patriot	Frontier	Metropolitan	Western Slope	Tri-Peaks
Brush	Arvada	Colorado Academy	Aspen	Florence
Eaton	Bennett	Faith Christian	Basalt	James Irwin
Liberty Common	Bruce Randolph	Jefferson Academy	Cedaredge	La Junta
Platte Valley	DSST-Montview	Kent Denver	Coal Ridge	Lamar
Res. Christian	Englewood	Manual	Delta	Manitou Spgs
Sterling	Fort Lupton	Peak to Peak	Gunnison	Salida
Strasburg	Jefferson	Prospect Ridge	Moffat County	Woodland Park
University	Middle Park	Academy, The	North Fork	
Valley	Sheridan		Olathe	Intermountain
Weld Central		CSML North	Roaring Fork	Alamosa
Berthoud		Classical Acad		Bayfield
Highland				Centauri
Timnath				Montezuma Cortez
Wellington				Pagosa Springs

3A REGIONAL QUALIFYING

Thirty -two (32) teams qualify for the regional tournament based on RPI/Maxpreps. League Champions not in the top 32 would receive an automatic qualifying position. The eight (8) teams with the highest RPI/Maxpreps host regionals, the remaining twenty-four (24) teams will then be seeded by RPI /Maxpreps and then any first-round league match-ups will be adjusted. The bottom eight (8) teams may be moved for geographical purposes.

4A Classification Schools 631-1390

Jefferson Co.	Longs Peak	CS Metro So.	Denver Prep	Western Slope
Alameda	Fort Morgan	Canon City	Abraham Lincoln	Battle Mountain
Conifer	Frederick	Coronado	Denver North	Eagle Valley
D'Evelyn	Mountain View	Mesa Ridge	Denver West	Glenwood Springs
Evergreen	Niwot	Widefield	G. Washington	Palisade
Golden	Northridge	Palmer	John F. Kennedy	Rifle
Green Mountain	Riverdale Ridge		Northfield	Steamboat Springs
Littleton	Roosevelt	South Central	Thomas Jefferson	Summit
Pomona	Severance	Pueblo Centennial		
Standley Lake	Skyline	Pueblo Central	Pikes Peak	NCAC
Wheat Ridge	Thompson Valley	Pueblo County	Cheyenne Mountain	Greeley Central
		Pueblo East	Discovery Canyon	Holy Family
CS Metro North	Southwestern	Pueblo South	Lewis-Palmer	Longmont
Elizabeth	Durango		Palmer Ridge	Mead
Falcon	Montrose	Colorado	Lutheran	Silver Creek
Mitchell	Grand Junction	Aurora Central		Windsor
Sand Creek	Grand Junction Central	Skyview	Centennial	
Sierra		Thornton	Mullen	
		Gateway		

4A REGIONAL QUALIFYING

Thirty -two (32) teams qualify for the regional tournament based on RPI/Maxpreps. League Champions not in the top 32 would receive an automatic qualifying position. The eight (8) teams with the highest RPI/Maxpreps host regionals, the remaining twenty-four (24) teams will then be seeded by RPI /Maxpreps and then any first-round league match-ups will be adjusted. The bottom eight (8) teams may be moved for geographical purposes.

5A Classification Teams 1391+

Centennial	Continental	Denver	Jefferson Co.	Front Range
Arapahoe	Castle View	Denver East	Arvada West	Brighton
Cherokee Trail	Chaparral	Denver South	Bear Creek	Broomfield
Cherry Creek	Douglas County	Far Northeast	Chatfield	Boulder
Eaglecrest	Heritage	Hinkley	Columbine	Erie
Grandview	Highlands Ranch	Rangeview	Dakota Ridge	Fairview
Overland	Legend	Vista Peak	Lakewood	Fort Collins
Smoky Hill	Mountain Vista	Westminster	Ralston Valley	Fossil Ridge
	Ponderosa		Valor Christian	Horizon
Pikes Peak	Regis Jesuit	CSML		Legacy
Air Academy	Rock Canyon	Doherty	NCAC	Loveland
	ThunderRidge	Fountain-Fort Carson	Centaurus	Monarch
South Central		Liberty	Greeley West	Mountain Range
Pueblo West	Colorado	Pine Creek		Northglenn
	Adams City	Rampart	Southwestern	Poudre
		Vista Ridge	Fruita Monument	Prairie View
				Rocky Mountain

5A REGIONAL QUALIFYING

Thirty -two (32) teams qualify for the regional tournament based on RPI/Maxpreps. League Champions not in the top 32 would receive an automatic qualifying position. The eight (8) teams with the highest RPI/Maxpreps host regionals, the remaining twenty-four (24) teams will then be seeded by RPI /Maxpreps and then any first-round league match-ups will be adjusted. The bottom eight (8) teams may be moved for geographical purposes.

VI. <u>COMMITTEE MEMBERS</u>:

Aaron Riessen, Chair, Riverdale Ridge (2024 - 1) Bob Bentley, Sierra (2022) Tom Gregory, D20 (2023) Rob Johnson, Chaparral (2023) Roy Tripi, Thompson Valley (2023) Clint Wytulka, Nucla (2023) Erik Melgoza, Alamosa (2024) Brian Dermer, Merino (2024) Brady Nighswonger, Yuma (2024) Vince Orlando, Eaglecrest (2024)

CHSAA LEGISLATIVE COUNCIL COMMITTEE REPORT January 26, 2022

BASKETBALL

Sean O'Donnell, Pagosa Springs High School

Chair

I. MAJOR CHANGES FROM LAST YEAR'S REPORT:

A. All seeding will use the CHSAA Seeding & Selection Index (50% MaxPreps/50% RPI).
B. Created 6-classifications of playoff formats for boys and girls, including qualification protocols, bracket size, calendar, etc.

II. <u>RATIONALE</u>:

- A. Consistency with the CHSAA Board Policy and with other CHSAA team sports.
- B. First year offering 6-classifications. Needed to invent what it would look like.

III. FINANCIAL IMPACT:

- A. None
- B. None the same number of teams are still qualifying for the postseason.

IV. <u>DATES</u>:

2022-2023

1A-6A Regular season completed:
4A/5A/6A First Round Girls:
4A/5A/6A First Round Boys:
4A/5A/6A Sweet 16 Girls:
4A/5A/6A Sweet 16 Boys:
1A, 2A, 3A Districts completed:
1A/2A/3A Regionals (first two rounds):
4A/5A/6A Great 8:
1A-6A State Tournaments:

By Saturday of Week 33 (February 18, 2023) Tuesday of Week 34 (February 21, 2023) Wednesday of Week 34 (February 22, 2023) Friday of Week 34 (February 24, 2023) Saturday of Week 34 (February 25, 2023) By Saturday of Week 34 (February 25, 2023) Completed by Sat. of Week 36 (March 4, 2023) Thursday-Saturday, March 2-4, 2023 Thursday-Sat. of Week 36 (March 9-11, 2023)

CR 14

V. QUALIFYING FORMAT AND CONFERENCE ASSIGNMENT BY CLASS:

		En	rolln	nents 1-73			
District 1 (7)		District 2 (8)		District 3 (8)		District 4 (7)	
Caprock Acad - #WS	160	Cheraw – HP	62	Aguilar – FP	24	Briggsdale – NC	55
De Beque – WS	39	Chey. Wells – HP	45	Kim/Branson – AV	30	Fleming – NC	56
Dove Creek – SJ	73	Eads – HP	49	La Veta – FP	69	Longmont Chr.– MH	60
North Park – WS	42	Granada – HP	49	Manzanola – FP	55	Pawnee (B) – NC	13
Norwood – SJ	58	Kit Carson – HP	33	Primero – FP	42	Peetz – NC	32
Nucla – SJ	70	McClave – HP	56	South Baca – AV	57	Prairie – NC	58
Ouray – SJ	52	Plainview (B) - HP	15	Springfield – AV	60	Weldon Valley - NC	55
		Wiley - AV	58	Walsh – AV	24		
District 5 (8)		District 6 (7)		District 7 (9)		District 8 (10)	
Arick/Woodlin-YWKC	33	Antonito – SP	46	Colorado D&B – #BF	86	Bel. Christian-5280	53
Bethune – YWKC	40	Centennial – SP	60	Cr. Crk-Victor - #WC	87	Beth Eden – 5280	63
Hi-Plains-YWKC	29	Creede – SP	32	Deer Trail – UP	44	D Ac Torah-5280	28
Flagler - UP	38	Lake City-SP	19	Edison-BF	45	D. Jewish Day-5280	62
Idalia – YWKC	53	Moffat-SP	42	Genoa-Hugo – UP	50	D Waldorf-5280	68
Lib/Stratton – UP	48	Sangre de Cristo-SP	72	Hanover-BF	64	Flatirons Acad-5280	73
Lone Star – YWKC	41	Sierra Grande-SP	64	Kiowa-BF	60	FR Baptist – 5280	52
Otis - YWKC	54			Miami-Yoder - #BF	88	Mile High A5280	66
				Pikes Peak Chr. – BF	49	RM Lutheran–5280	57
						SM Waldorf-5280	61

Class 1A Districts (64 schools)

#-placed down by CLOC *-requested to play up

Districts/Regionals/State:

- 1. Identical format for boys & girls
- 2. District seeding will be done by the CHSAA Seeding & Selection Index (50% MaxPreps & 50% RPI). MaxPreps and RPI will be run through Districts.
- 3. District winners (8) advancing to the 32-team state bracket. District champions are guaranteed a top 8 (host slot) as long as they are in the top 16 of the CHSAA Seeding & Selection Index after Districts.
- 4. Remaining 24 teams are filled in by the CHSAA Seeding & Selection Index published after Districts.
- Seeding criteria for the 32-team state bracket CHSAA Seeding & Selection Index published after Districts. Seeds 9-24 are true seeded except to try and avoid league matchups in the first round only. Teams may be moved one spot up or down. Teams 25-32 may then be moved based upon geography and league matchups.
- 6. First two rounds of the state tournament (Regionals) will be hosted by the top seed in that quadrant of the bracket, over two days. (4- teams total). *It is strongly recommended that if a school has both girls and boys playing in Regionals, that the host school take this into consideration when scheduling (to try to allow schools to follow both genders).*
- 7. Teams will not be reseeded prior to the final week state championships (final 8)
- 8. Top 8 teams will advance. Class 1A Great 8 will play a consolation bracket.

(Enrollments: 74-190)

District 1 (10)		District 2 (8)		District 3 (4)		District 4 (8)	
Center – SP	133	Akron – LP	187	Dolores – SJ	153	Campion Academy - CON	146
Cotopaxi – WC	74	Caliche – LP	88	Mancos – SJ	130	Dayspring – MH	88
Custer County – WC	105	Haxtun – LP	80	Ridgway – SJ	100	Her. Christian-MH	84
Del Norte – SP	129	Holyoke – LP	172	Telluride – SJ #	289	Loveland Class–FH	92
Lake County – #FR	285	Merino – LP	91			Nederland – FH	131
Monte Vista – #SP	270	Sedgwick CO. – LP	116			Poudre Community – FH	
Sanford – SP	84	Wiggins – LP	191			Twin Peaks – FH	123
Sargent – SP	104	Wray – #LP	199			Union Colony – MH	193
South Park – WC	126						
Trinidad – #SP	240						
District 5 (7)		District 6 (8)		District 7 (7)		District 8 (9)	
Hayden – WS	109	Crowley Co. – SF	120	Addenbrooke–CON	142	Burlington – UP	203
Plateau Valley – WS	101	Fowler – SF	112	Denver Academy – MH	191	Byers – UP	157
Rangely – WS	125	Hoehne – SF	117	Denver Christian – MH	172	Calhan – BF	153
Soroco – WS	104	Holly – SF	93	Gilpin County – MH	133	CS School – BF	91
Vail Christian – WS	139	John Mall – SF	145	Goldenview Cl – FH	129	Dolores Huerta – #BF	223
Vail Mountain – WS	158	Las Animas – SF	138	FR Christian – MH	135	Elbert – BF	90
West Grand – WS	138	Swallows Ch. – SF	149	Vanguard Classical – FH	102	Evangelical Chris – BF	78
		Swink – SF	94			Limon – UP	128
						Simla – BF	90

- placed down by CLOC

* - requested to play up

Districts/Regionals/State:

- 1. Identical format for boys & girls
- District seeding will be done by the CHSAA Seeding & Selection Index (50% MaxPreps & 50% RPI). MaxPreps and RPI will be run through Districts.
- 3. District winners (8) advancing to the 32-team state bracket. District champions are guaranteed a top 8 (host slot) as long as they are in the top 16 of the CHSAA Seeding & Selection Index after Districts.
- 4. Remaining 24 teams are filled in by the CHSAA Seeding & Selection Index published after Districts.
- Seeding criteria for the 32-team state bracket CHSAA Seeding & Selection Index published after Districts. Seeds 9-24 are true seeded except to try and avoid league matchups in the first round only. Teams may be moved one spot up or down. Teams 25-32 may then be moved based upon geography and league matchups.
- 6. First two rounds of the state tournament (Regionals) will be hosted by the top seed in that quadrant of the bracket, over two days. (4- teams total). *It is strongly recommended that if a school has both girls and boys playing in Regionals, that the host school take this into consideration when scheduling (to try to allow schools to follow both genders).*
- 7. Teams will not be reseeded prior to the final week state championships (final 8)
- 8. Top 8 teams will advance. Class 2A Great 8 will play a consolation bracket.

3A Leagues/Districts

(Enrollments: 191-411)

(60 Schools)	
--------------	--

Metro – Conf – LP (8)		3A Frontier (8)		IM – SJ – SP (5)		Black Forest–Santa Fe(4)	
Faith Christian ^	344	Bennett	360	Bayfield- IM	372	Fountain Valley – BF	240
Lotus School – Conf	219	Bruce Randolph	360	Centauri – IM	301	Peyton – BF	235
Manual – Metro	294	Jefferson (G) #	420	Crested Butte – SP	243	Rocky Ford – SF	212
Prospect Ridge – Metro	404	KIPP Denver #	489	Ignacio – IM	220	Thomas MacLaren – BF	237
Stargate	425	Lake County	293	Montez-Cortez #IM	623		
St. Mary's Acad (G)– Metro	534	Pinnacle Charter #	541				
William Smith (B) – Conf	372	Platte Canyon	240				
Yuma – LP	251	Sheridan	348				
Patriot (9)		Tri-Peaks (12)		Western Slope (8)		Mile High – Foothills (6)	
Brush	411	Atlas Prep #	457	Aspen (G) #	554	Bishop Machebeuf – MH	333
Estes Park	350	Banning Lewis	295	Cedaredge	276	Clear Creek – MH	216
Frontier Academy	407	Buena Vista	299	Grand Valley	351	Dawson School – MH	234
Highland	285	CS Christian	258	Gunnison	394	Lyons – MH	202
Liberty Common	354	Ellicott	306	Meeker	197	Sky View Academy – MH	328
Platte Valley	336	Florence	338	North Fork	306	Windsor Charter – FH	302
Strasburg	309	James Irwin (G) #	441	Olathe	283		
Timnath #	500	Rye	216	Roaring Fork	385		
Wellington #	500	Salida	368				
		St. Mary's	258				
		The Vanguard	271				
		Woodland Park #	685				
# placed down by CLOC		* requested to r					

#-placed down by CLOC *-requested to play up

Districts/Regionals/State:

- 1. Identical format for boys & girls
- 2. District seeding will be done by the CHSAA Seeding & Selection Index (50% MaxPreps & 50% RPI). MaxPreps and RPI will be run through Districts.
- 3. District winners (8) advancing to the 32-team state bracket. District champions are guaranteed a top 8 (host slot) as long as they are in the top 16 of the CHSAA Seeding & Selection Index after Districts.
- 4. Remaining 24 teams are filled in by the CHSAA Seeding & Selection Index published after Districts.
- Seeding criteria for the 32-team state bracket CHSAA Seeding & Selection Index published after Districts. Seeds 9-24 are true seeded except to try and avoid league matchups in the first round only. Teams may be moved one spot up or down. Teams 25-32 may then be moved based upon geography and league matchups.
- 6. First two rounds of the state tournament (Regionals) will be hosted by the top seed in that quadrant of the bracket, over two days. (4- teams total). It is strongly recommended that if a school has both girls and boys playing in Regionals, that the host school take this into consideration when scheduling (to try to allow schools to follow both genders).
- 7. Teams will not be reseeded prior to the final week state championships (final 8)
- 8. Top 8 teams will advance. Class 3A Great 8 will play a modified consolation bracket. Teams losing on Thursday will not advance to Friday.

4A Leagues

(Enrollments: 412-938) (59 Schools)

Colorado (2)**		Confluence (7)**		CSML North (3)**		Denver Prep (3)**	
Gateway (G) #	1479	Aurora West	423	Classical Academy	596	Abraham Lincoln	898
Skyview (B) #	939	DSST: Byers	529	Elizabeth	655	Denver West	771
		DSST: College V	539	Sierra	848	John F. Kennedy	926
		DSST: Con. Green	589				
		DSST: GV Ranch	556			Longs Peak (4)**	
4A Frontier (7)		STEM High Ranch	585			Fort Morgan	938
Arrupe Jesuit	439	StrivePrep SMART	484			Northridge (B) #	1157
Arvada	768					Riverdale Ridge #	1185
DSST: Montview	577	Intermountain (2)**		4A/5A Jeffco (3)		Severance	720
Englewood	554	Alamosa	598	Alameda	692		
Ft. Lupton	682	Pagosa Springs	490	Conifer	873	Pikes Peak (1)**	
Jefferson (B)	420			D'Evelyn	631	Lutheran	598
Middle Park	426						
Metro (6)**		NCAC (1)**		Patriot (7)**		South Central (1)**	
Colorado Acad	412	Holy Family	691	Berthoud	690	Pueblo Central	743
Eagle Ridge Acad	522			Eaton	573		
Jefferson Acad	414			Resurrection Ch	303		
Kent Denver	481	Tri-Peaks (4)**		Sterling	464	Western Slope (8)**	
Peak to Peak	591	James Irwin (B)	441	University	601	Aspen (B)	554
The Academy	465	La Junta	427	Valley	547	Basalt	501
		Lamar	436	Weld Central	695	Coal Ridge	563
		Manitou Springs	474			Delta	601
						Moffat County	549
						Rifle	773
						Steamboat Spgs	839
						Summit #	952

#-placed down by CLOC ^-placed up by CLOC

*-requested to play up **Indicates mixed classification league

- 1. Identical format for boys and girls
- 2. A total of 32 teams will qualify for the single elimination bracket.
- 3. League champions earn an automatic berth in the playoffs as long as they win their league outright. Each league must have a minimum of 5 teams in it for an automatic berth.
- 4. MaxPreps and RPI will be run through the regular season.
- 5. The remaining teams will be added (up to 32) based on the CHSAA Seeding & Selection Index (50% MaxPreps/50% RPI).
- Seeding will be done by CHSAA Seeding & Selection Index (50% MaxPreps/50% RPI). Seeds 1-24 are true seeded except to try to avoid league matchups in the first round only (teams may be moved up or down one spot). Teams 25-32 may then be moved based upon geography and league matchups.
- 7. Higher seeds will host (First Round until Great 8)
- 8. Great 8 games and Final 4 + Championships will be played at a neutral site selected by the CHSAA.

5A Leagues

(Enrollments: 939-1452) (63 Schools)

Colorado (5) **		Continental (1)**		CSML North (3)**		CSML South (6)**	
Adams City #	1721	Ponderosa	1440	Falcon	1240	Canon City	1012
Aurora Central #	2007			Mitchell	1174	Coronado	1385
Gateway (B) #	1479			Sand Creek	1133	Harrison	1075
Skyview (G)	939					Mesa Ridge	1325
Thornton #	1608	Independent (1)				Palmer #	1622
		Northglenn (G) #	2064			Widefield	1255
5A Denver Prep (7)**				4A/5A Jeffco (9)**		Longs Peak (7)**	
Denver North	1150			Bear Creek (G) #	1514	Frederick	1181
George Washing (G)	1188			Dakota Ridge	1447	Mountain View	1165
Hinkley (G) #	2079	Western Slope (4)**		Evergreen	1096	Niwot	1177
Northfield	990	Battle Mountain	955	Golden	1372	Northridge (G)	1157
Regis Groff	1056	Eagle Valley	944	Green Mtn	1124	Roosevelt	1061
Thomas Jefferson	1235	Glenwood Springs	961	Littleton	1242	Skyline #	1465
Vista Peak	1407	Palisade	1087	Pomona	1317	Thompson Valley	1085
				Standley Lake	1318		
NCAC (6)**				Wheat Ridge	1179		
Centaurus #	1452						
Greeley Central #	1532	Pikes Peak (5)**		South Central (5)**		Southwestern (4)**	
Longmont	1252	Air Academy	1398	Pueblo Centennial	994	Central GJ	1639
Mead	1147	Cheyenne Mtn	1286	Pueblo County	1109	Durango	1227
Silver Creek	1349	Discovery Cany	1158	Pueblo East	986	Grand Junction	1452
Windsor	1377	Lewis-Palmer	1132	Pueblo South	943	Montrose	1321
		Palmer Ridge	1218	Pueblo West	1394		

#-placed down by CLOC ** Indicates mixed classification league

*-requested to play up

- 1. Identical format for boys and girls
- 2. A total of 32 teams will qualify for the single elimination bracket.
- 3. League champions earn an automatic berth in the playoffs as long as they win their league outright. Each league must have a minimum of 5 teams in it for an automatic berth.
- 4. MaxPreps and RPI will be run through the regular season.
- 5. The remaining teams will be added (up to 32) based on the CHSAA Seeding & Selection Index (50% MaxPreps/50% RPI).
- Seeding will be done by CHSAA Seeding & Selection Index (50% MaxPreps/50% RPI). Seeds 1-24 are true seeded except to try to avoid league matchups in the first round only (teams may be moved up or down one spot). Teams 25-32 may then be moved based upon geography and league matchups.
- 7. Higher seeds will host (First Round until Great 8)
- 8. Great 8 games and Final 4 + Championships will be played at a neutral site selected by the CHSAA.

6A Leagues

(Enrollments: 1453-up) (56 Schools)

Centennial (8)		Continental (10)**		CMSL (6)		6A Denver Prep (7)	
Arapahoe	2157	Castle View	2183	Doherty	1992	Denver East	2556
Cherokee Trail	2818	Chaparral	2193	Fountain-Ft Carson	1829	Denver South	1636
Cherry Creek	3806	Douglas County	1808	Liberty	1656	George Wash (B)	1188
Eaglecrest	3063	Heritage	1691	Pine Creek	1631	Far Northeast	2946
Grandview	2947	Highlands Ranch	1680	Rampart	1620	Hinkley (B)	2079
Mullen ^	882	Legend	2215	Vista Ridge	1603	Rangeview	2253
Overland	2379	Mountain Vista	2381			Westminster	2406
Smoky Hill	2160	Regis Jesuit	1830				
		Rock Canyon	2310				
		ThunderRidge	2042				
Front Range (16)		6A Jeffco (7)		NCAC (1)**		Southwestern (1)**	
Boulder	2153	Arvada West	1801			Fruita Monument	1796
Brighton	1816	Bear Creek (B)	1514	Greeley West	1666		
Broomfield	1559	Chatfield	1842				
Erie	1467	Columbine	1745				
Fairview	2131	Lakewood	2046				
Fort Collins	1856	Ralston Valley	1843				
Fossil Ridge	2118	Valor Christian	1188				
Horizon	2059						
Legacy	2445						
Loveland	1595						
Monarch	1664						
Mountain Range	1889						
Northglenn (B)	2064						
Poudre	1827						
Prairie View	1771						
Rocky Mountain	2024						

#-placed down by CLOC **Indicates mixed classification league

*-requested to play up

- 1. Identical format for boys and girls
- 2. A total of 32 teams will qualify for the single elimination bracket.
- 3. League champions earn an automatic berth in the playoffs as long as they win their league outright. Each league must have a minimum of 5 teams in it for an automatic berth.
- 4. MaxPreps and RPI will be run through the regular season.
- 5. The remaining teams will be added (up to 32) based on the CHSAA Seeding & Selection Index (50% MaxPreps/50% RPI).
- Seeding will be done by CHSAA Seeding & Selection Index (50% MaxPreps/50% RPI). Seeds 1-24 are true seeded except to try to avoid league matchups in the first round only (teams may be moved up or down one spot). Teams 25-32 may then be moved based upon geography and league matchups.
- 7. Higher seeds will host (First Round until Great 8)
- **8.** Great 8 games and Final 4 + Championships will be played at a neutral site selected by the CHSAA.

VII.

VI. <u>4A/5A/6A GREAT 8 FORMAT AT NEUTRAL SITE</u>

Thursday (8 games)	Friday (8 games)	Saturday (8 games)
5A Girls & Boys	4A Girls & Boys	6A Girls & Boys
2024		
Thursday (8 games)	Friday (8 games)	Saturday (8 games)
6A Girls & Boys	5A Girls & Boys	4A Girls & Boys
2025		
Thursday (8 games)	Friday (8 games)	Saturday (8 games)
4A Girls & Boys	6A Girls & Boys	5A Girls & Boys
4A/5A/6A STATE SCHEDULE	AT NEUTRAL SITE	
2023		Saturday (6 games)
2023 Thursday (6 games)	Friday (6 games)	Saturday (6 games) 4A – 6A Finals
2023	Friday (6 games)	
2023 <u>Thursday (6 games)</u> 4A Girls & Boys Semis (4)6A	Friday (6 games) Girls & Boys Semis (4)	
2023 <u>Thursday (6 games)</u> 4A Girls & Boys Semis (4)6A 5A Girls Semis (2)	Friday (6 games) Girls & Boys Semis (4)	4A – 6A Finals
2023 <u>Thursday (6 games)</u> 4A Girls & Boys Semis (4)6A 5A Girls Semis (2) 2024	Friday (6 games) Girls & Boys Semis (4) 5A Boys Semis (2)	4A – 6A Finals
2023 Thursday (6 games) 4A Girls & Boys Semis (4)6A 5A Girls Semis (2) 2024 Thursday (6 games)	Friday (6 games) Girls & Boys Semis (4) 5A Boys Semis (2) Friday (6 games)	4A – 6A Finals Saturday (6 games)
2023 Thursday (6 games) 4A Girls & Boys Semis (4)6A 5A Girls Semis (2) 2024 Thursday (6 games) 5A Girls & Boys Semis (4)	Friday (6 games) Girls & Boys Semis (4) 5A Boys Semis (2) Friday (6 games) 4A Girls & Boys Semis (4)	4A – 6A Finals Saturday (6 games)
2023 <u>Thursday (6 games)</u> 4A Girls & Boys Semis (4)6A 5A Girls Semis (2) 2024 <u>Thursday (6 games)</u> 5A Girls & Boys Semis (4) 6A Girls Semis (2)	Friday (6 games) Girls & Boys Semis (4) 5A Boys Semis (2) Friday (6 games) 4A Girls & Boys Semis (4)	4A – 6A Finals Saturday (6 games) 4A – 6A Finals
2023 Thursday (6 games) 4A Girls & Boys Semis (4)6A 5A Girls Semis (2) 2024 Thursday (6 games) 5A Girls & Boys Semis (4) 6A Girls Semis (2) 2025	Friday (6 games) Girls & Boys Semis (4) 5A Boys Semis (2) Friday (6 games) 4A Girls & Boys Semis (4) 6A Boys Semis (2) Friday (6 games)	Saturday (6 games)

VIII. OFFICIALS SELECTION (ALL CLASSES)

- A. The selection of 1A, 2A, and 3A **district/league** tournament officials will be the responsibility of the league assigners, in collaboration with site directors and the CHSAA office using the CHSAA "Arbiter Sports" online assignment system.
- B. Selection of officials for all other post-season games will be the responsibility of the CHSAA post season official's selection committee and the CHSAA office using the CHSAA "Arbiter Sports" online assignment system.

IX. <u>SEEDING (ALL CLASSES)</u>

All seeding for all classifications will be done by the CHSAA Seeding & Selection Index (50% RPI & 50% MaxPreps).

X. <u>COMMITTEE MEMBERS:</u>

Sean O'Donnell, (Chair), Pagosa Springs; John Baumgartner, Holyoke; Adam Kelsey, Denver South; Jeremy McCormick, Delta; Michael Page, Plateau Valley School District; Douglas Clinkscales, Manual; Bill Benton, Lewis Palmer; Patrick Simpson, Jeffco Schools; Sandra Rahe, Revere; Randy Holmen, Cheyenne Wells; Dave Robinson, Montezuma-Cortez; Eric Johnson, Windsor; Josh Polson, Belleview Christian. (Requires majority vote for approval)

BASKETBALL Report

(Jeffco)

AMEND THE BASKETBALL COMMITTEE REPORT:

The Jeffco League would like to remove the 6A Classification from the 2021 & 2022 CHSAA Basketball Committee Report. The removal of the 6A classification would return boys' and girls' basketball to a 5-classification system for the 2022-2024 cycle.

Rationale:

Geography would actually be beneficially impacted by going back to classifications that would have a relatively balanced number of teams in each classification and use the current 5 classification system that is currently in place.

Pros:

- 1. The 6A Classification does not solve a competitive balance issue in classifications. Remaining in the current classification allows for relatively equal numbers of schools in each class and will continue to present the balance we have in other team sports.
- 2. Provides consistency with the initial determination of what was an appropriate number of schools before a classification was added. Colorado has not reached the number of schools that had been approved by CLOC to add another classification in sports.
- 3. Eliminates the damage on multi-classification leagues and the creation of more multiclassification leagues that will/has resulted and create great challenges in large leagues, forcing schools to seek different leagues for only one sport and potentially create some significant geographic issues and financial barriers.
- 4. Removes the opportunity for other sports to try and create an additional classification.
- 5. The financial impact of splitting leagues would be mitigated by having schools stay consistent in all sports to the current 5 classification system.

Cons:

- 1. Late change will create some challenges to the scheduling for the next two-year cycle.
- 2. Schools that are currently the biggest schools in their classification would likely go back to being the smaller schools in the existing system.

CHSAA LEGISLATIVE COUNCIL COMMITTEE REPORT November 9, 2021

CROSS COUNTRY

Richie Madrid, Del Norte High School Chair

I. MAJOR CHANGES FROM LAST YEAR'S REPORT:

A. No major changes

II. <u>RATIONALE:</u>

A. No major changes

III. FINANCIAL IMPACT:

A. No major changes

IV. DATES:

Criteria for date selection:

Regionals – the **<u>Thursday-Saturday</u>** of Week 16. State – the Saturday of Week 17.

Regional Qualifying	October 20-22, 2022 October 19-21, 2023
State Championship	October 29, 2022 October 28, 2023

CR 15

Page 2

V. QUALIFYING FORMAT AND REGIONAL ASSIGNMENT BY CLASS:

2022 2A Cross Country Regions

(Enrollment – 1-327)

(81 Schools)

REGION 1 (18)	REGION 2 (22)
Aurora West College Prep	Addenbrooke Classical Academy
Byers	Banning Lewis
Clear Creek	CIVA Charter
Dawson School	Colorado Springs Christian
Fort Lupton	Colorado Springs School
Front Range Baptist	Denver Academy
Front Range Christian*	Denver Academy of Torah
Heritage Christian*	Denver Christian
Highland	Dolores Huerta (B)
Loveland Classical	Ellicott
Lyons	Fountain Valley
Merino	Golden View Classical Academy
Rocky Mountain Lutheran	Limon
Nederland	Lotus School for Excellence
Shining Mountain	Peyton*
Strasburg	Pikes Peak Christian
Twin Peaks Charter	Stratton Liberty
Vanguard Classical	Two Roads Charter
Windsor Charter	Vanguard
	Wiggins
REGION 3 (23)	Wray
Antonito	Yuma
Buena Vista*	
Centauri	REGION 4 (18)
Centennial	Caprock Academy
Centennial Center	Caprock Academy Colorado Rocky Mountain School
Center	Colorado Rocky Mountain School
Center Cripple Creek-Victor	Colorado Rocky Mountain School Crested Butte Community
Center Cripple Creek-Victor Custer County	Colorado Rocky Mountain School Crested Butte Community DeBeque
Center Cripple Creek-Victor Custer County Del Norte	Colorado Rocky Mountain School Crested Butte Community DeBeque Dolores
Center Cripple Creek-Victor Custer County Del Norte Hoehne	Colorado Rocky Mountain School Crested Butte Community DeBeque Dolores Grand Valley
Center Cripple Creek-Victor Custer County Del Norte Hoehne Kim Moffat Monte Vista	Colorado Rocky Mountain School Crested Butte Community DeBeque Dolores Grand Valley Ignacio - G Lake City Lake County
Center Cripple Creek-Victor Custer County Del Norte Hoehne Kim Moffat Monte Vista Platte Canyon	Colorado Rocky Mountain School Crested Butte Community DeBeque Dolores Grand Valley Ignacio - G Lake City Lake County Mancos
Center Cripple Creek-Victor Custer County Del Norte Hoehne Kim Moffat Monte Vista Platte Canyon Primero	Colorado Rocky Mountain School Crested Butte Community DeBeque Dolores Grand Valley Ignacio - G Lake City Lake County Mancos Meeker
Center Cripple Creek-Victor Custer County Del Norte Hoehne Kim Moffat Monte Vista Platte Canyon Primero Rocky Ford	Colorado Rocky Mountain School Crested Butte Community DeBeque Dolores Grand Valley Ignacio - G Lake City Lake County Mancos Meeker North Fork
Center Cripple Creek-Victor Custer County Del Norte Hoehne Kim Moffat Monte Vista Platte Canyon Primero Rocky Ford Rye	Colorado Rocky Mountain School Crested Butte Community DeBeque Dolores Grand Valley Ignacio - G Lake City Lake County Mancos Meeker North Fork Olathe
Center Cripple Creek-Victor Custer County Del Norte Hoehne Kim Moffat Monte Vista Platte Canyon Primero Rocky Ford Rye Sargent	Colorado Rocky Mountain School Crested Butte Community DeBeque Dolores Grand Valley Ignacio - G Lake City Lake County Mancos Meeker North Fork Olathe Ouray
Center Cripple Creek-Victor Custer County Del Norte Hoehne Kim Moffat Monte Vista Platte Canyon Primero Rocky Ford Rye Sargent Sierra Grande	Colorado Rocky Mountain School Crested Butte Community DeBeque Dolores Grand Valley Ignacio - G Lake City Lake County Mancos Meeker North Fork Olathe Ouray Rangely
Center Cripple Creek-Victor Custer County Del Norte Hoehne Kim Moffat Monte Vista Platte Canyon Primero Rocky Ford Rye Sargent Sierra Grande South Park	Colorado Rocky Mountain School Crested Butte Community DeBeque Dolores Grand Valley Ignacio - G Lake City Lake County Mancos Meeker North Fork Olathe Ouray Rangely Ridgway
Center Cripple Creek-Victor Custer County Del Norte Hoehne Kim Moffat Monte Vista Platte Canyon Primero Rocky Ford Rye Sargent Sierra Grande South Park St. Mary's (Springs)	Colorado Rocky Mountain School Crested Butte Community DeBeque Dolores Grand Valley Ignacio - G Lake City Lake County Mancos Meeker North Fork Olathe Ouray Rangely Ridgway Soroco*
Center Cripple Creek-Victor Custer County Del Norte Hoehne Kim Moffat Monte Vista Platte Canyon Primero Rocky Ford Rye Sargent Sierra Grande South Park St. Mary's (Springs) Springfield	Colorado Rocky Mountain School Crested Butte Community DeBeque Dolores Grand Valley Ignacio - G Lake City Lake County Mancos Meeker North Fork Olathe Ouray Rangely Ridgway Soroco* Telluride
Center Cripple Creek-Victor Custer County Del Norte Hoehne Kim Moffat Monte Vista Platte Canyon Primero Rocky Ford Rye Sargent Sierra Grande South Park St. Mary's (Springs)	Colorado Rocky Mountain School Crested Butte Community DeBeque Dolores Grand Valley Ignacio - G Lake City Lake County Mancos Meeker North Fork Olathe Ouray Rangely Ridgway Soroco*

Cross Country Committee Report November 9, 2021 Page 3

2022 3A Cross Country Regions

(Enrollment – 328-691) (69 Schools)

REGION 1 (13)	REGION 2 (14)	REGION 3 (13)
Aspen	Alamosa	Academy, The
Basalt	Bayfield	Arrupe Jesuit
Coal Ridge	Florence	Arvada
Colorado Academy	Gunnison	DSST: Conservatory Green
Delta*	Harrison	DSST: Green Valley Ranch
D'Evelyn	James Irwin*	DSST: Montview
DSST: College View	La Junta	Eagle Ridge Academy
Kennedy	Lamar	Faith Christian
Lincoln	Montezuma-Cortez	Holy Family
Middle Park	Pagosa Springs	Jefferson Academy
Moffat County	Manitou Springs	Peak to Peak*
Sheridan	Salida	Pinnacle, The
Strive Prep – SMART	Sierra	Prospect Ridge
	Woodland Park	Stargate
REGION 4 (14)	REGION 5 (14)	
Berthoud	Bennett	
Brush	Classical Academy, The	
Eaton	DSST: Byers	
Estes Park	Elizabeth	
Frontier Academy	Englewood	
Liberty Common	Gateway*	
Northridge*	Jefferson	
Platte Valley	Kent Denver	
Resurrection Christian	KIPP Denver Collegiate	
Sterling	Machebeuf	
Timnath	SkyView Academy	
University	STEM Highlands Ranch	
Valley	St. Mary's Academy (G)	
Wellington	Weld Central	

Cross Country Committee Report November 9, 2021 Page 4

2022 4A Cross Country Regions

(Enrollment – 692-1397) (66 Schools)

REGION 1 (13)	REGION 2 (13)	REGION 3 (13)
Battle Mountain	Alameda	Adams City
Central Grand Jct.	Aurora Central	Denver North
Conifer	Coronado	Denver West
Eagle Valley	Discovery Canyon	George Washington
Evergreen	Falcon	Golden*
Glenwood Springs*	Lewis-Palmer	Green Mountain
Grand Junction	Littleton*	Niwot
Bear Creek	Lutheran	Northfield
Mullen	Palmer	Regis Groff
Palisade	Palmer Ridge	Riverdale Ridge
Rifle	Sand Creek	Skyview
Steamboat Springs	Standley Lake	Thomas Jefferson
Summit	Wheat Ridge	Westminster
REGION 4 (14)	REGION 5 (13)	
Frederick	Canon City	
Fort Morgan*	Cheyenne Mountain	
Fort Morgan* Greeley Central	Cheyenne Mountain Durango	
Greeley Central	Durango	
Greeley Central Greeley West	Durango Mesa Ridge	
Greeley Central Greeley West Longmont	Durango Mesa Ridge Mitchell	
Greeley Central Greeley West Longmont Mead	Durango Mesa Ridge Mitchell Montrose	
Greeley Central Greeley West Longmont Mead Mountain View	Durango Mesa Ridge Mitchell Montrose Pueblo Centennial	
Greeley Central Greeley West Longmont Mead Mountain View Roosevelt	Durango Mesa Ridge Mitchell Montrose Pueblo Centennial Pueblo Central	
Greeley Central Greeley West Longmont Mead Mountain View Roosevelt Severance	Durango Mesa Ridge Mitchell Montrose Pueblo Centennial Pueblo Central Pueblo County*	
Greeley Central Greeley West Longmont Mead Mountain View Roosevelt Severance Silver Creek	Durango Mesa Ridge Mitchell Montrose Pueblo Centennial Pueblo Central Pueblo County* Pueblo East	
Greeley Central Greeley West Longmont Mead Mountain View Roosevelt Severance Silver Creek Skyline	Durango Mesa Ridge Mitchell Montrose Pueblo Centennial Pueblo Central Pueblo County* Pueblo East Pueblo South	

Cross Country Committee Report November 9, 2021 Page 5

2022 5A Cross Country Regions

(Enrollment – 1398-up) (57 Schools)

REGION 1 (11)	REGION 2 (11)	REGION 3 (11)
Chaparral	Arapahoe	Arvada West
Cherokee Trail	Chatfield	Boulder
Cherry Creek	Columbine	Broomfield
Grandview	Dakota Ridge	Denver East
Hinkley	Denver South*	Erie
Overland*	Fruita Monument	Fairview
Rangeview	Heritage	Legacy
Regis Jesuit	Highlands Ranch	Monarch*
Smoky Hill	Lakewood	Northglenn
Ponderosa	Mountain Vista	Ralston Valley
Vista Peak	Thunder Ridge	Pomona
REGION 4 (12)	REGION 5 (12)	
Brighton	Air Academy	
Centaurus	Castle View	
Eaglecrest	Doherty	
Far Northeast	Douglas County	
Fort Collins	Fountain Ft Carson	
Fossil Ridge	Legend	
Horizon*	Liberty*	
Loveland	Pine Creek	
Mountain Range	Rampart	
Poudre	Rock Canyon	
Prairie View	Valor Christian	
Rocky Mountain	Vista Ridge	

Bold and * - Indicates the school who is responsible for facilitating the selection of the regional site, time and site director. Regional sites will be alternated on a yearly basis. If a school has the asterisk this does not mean you have to host the regional, but you are responsible in getting the regional information to CHSAA and seeing that regional are set in all capacities.

2A Qualifying Procedure – Top 5 <u>(five)</u> teams - all athletes who finish in the top 15 places. Full teams must consist of 4 to 8 members (score "4"). Regionals take 20 teams.

3A, 4A, 5A Qualifying Procedure – Top 4 (four) teams - all athletes who finish in the top 15 places. Full teams must consist of 5 to 9 members (score "5"). Regionals take 20 teams.

Cross Country Committee Report November 9, 2021 Page 6

VI. INFORMATIONAL ITEMS:

- State Cross Country will be held at the Norris Penrose/Bear creek site for the next 4 years (2020 2023).
- Information and data around a possible addition of a 1A classification will be compiled during the 2022 season

VII. <u>COMMITTEE MEMBERS:</u>

Richie Madrid (Chair), Del Norte (2022); Brian Simpson, Montrose (2021); Amy Farmer, Hinkley (2022); Leslie Rosenbaum, Merino (2021); Chad Belveal, Falcon (2022); Scott Hodgson, Brush (2022); Scott Goheen, La Junta (2022); Mike Hawkes, Shining Mountain Waldorf (2023); Jerry McWhorter, D'Evelyn (2023); Andrew Drysdale, Regis Jesuit (2023)

FIELD HOCKEY

Lance McCorkle, Palmer Ridge

Chair

<u>CR 16</u> Report No.

I. MAJOR CHANGES FROM LAST YEAR'S REPORT:

- A. Beginning Fall 2022 the addition of four rostered players (in uniform) added to the Gatelist for a total of 25 players in uniform and 7 essential personnel (coach, manager, trainer, videographer, etc.). Currently teams are allowed 21 players in uniform and 7 essential personnel (coach, manager, trainer, videographer, etc.).
- B. Mercy Rule will no longer include removing players from the field when a certain goal differential is achieved. Currently the clock runs when a 5-goal differential is achieved, a player is removed from the field when a 6-goal differential is achieved, a second player is removed when a 7-goal differential is achieved, and a third player is removed when an 8-goal differential is achieved. Beginning in Fall 2022, the clock will run when a 5-goal differential is achieved and at no point will players be removed from the field on the 6, 7 and 8 goal differentials.
- C. Overtime procedure changed to golden goal for both regular and postseason games with the following format: **Regular season games** Ties in the regular season shall be broken by playing one 10-minute sudden victory overtime period with six field players and one goalkeeper (7v7) to determine a winner. If the game is tied at the conclusion of the 10-minute period, the game will end in a tie. **Postseason Games** If a postseason game is tied at the end of regulation play, teams will play up to two 10-minute sudden victory periods consisting of six field players and one goalkeeper (7v7). If the score remains tied at the conclusion of the second overtime, a one-on-one shootout will take place to determine the winner.
- D. Beginning Fall 2022, seeding of the State Tournament Bracket will mirror the capture process using the CHSAA Selection & Seeding Index. The CHSAA Board of Directors has implemented a 50/50 split between MaxPreps and RPI Rankings to capture all State Tournament Brackets. This same formula will be used to seed the bracket for consistency.

II. <u>RATIONALE:</u>

- A. Allows additional flexibility to schools with their rosters for postseason. Allows an athlete who may have been competing all year the opportunity to be on the postseason roster. Aligns the Gatelist with soccer.
- B. Committee felt strongly that removing players from the field changed the flow of the game for both teams, did not allow the team ahead to make substitutions allowing athletes that may not normally play in a varsity situation to play, and added to a potentially embarrassing experience for the team behind. Coaches Association will work on professional development with their coaches for mercy rule game situations to ensure that teams are not running up the score and are using the situation as an opportunity to play more student athletes.

- C. Align with the NCAA in their overtime procedure and increase the likelihood the game ends without the need for a one-on-one shootout.
- D. Avoids confusion for schools that see one ranking throughout the season and then a completely different ranking when the bracket is released. If the Board of Directors and the committee they put together believes that the CHSAA Selection & Seeding Index most accurately ranks the top teams in Colorado, it would only make sense to use it to seed the bracket as well.

III. FINANCIAL IMPACT:

- A. None
- B. None
- C. None
- D. None

IV. STATE TOURNAMENT:



Bracket

Home Sites

The higher seeded team will be the home team throughout the playoff bracket, and will host the 1st, 2nd, and Quarterfinal Round matches. The higher seed will be designated as the home team in semifinal and final matches.

It is required by the CHSAA that postseason host sites follow all CHSAA playoff requirements included but not limited to admission and all other amenities of a championship game, including bleacher seating, lighted venue and a secure playing field for players, coaches, and officials.

Enclosed fields with suitable seating and where an admission can be charged is the preferred venue for postseason games. Field conditions must meet minimum NFHS rules and recommendations regarding size of the field. Team bench areas located on the same side of the field are expected. The field should be secured in a manner to limit fan access to players, coaches, and officials. Please refer to the NFHS rule book for securing a field from spectators.

The CHSAA is responsible for the assignment of all MATCH OFFICIALS in the State Tournament. All post-season matches are to be played as per the specific bracket dates. Host schools are responsible for the payment of officials through the quarterfinals matches.

Schools hosting contests which are on the state championship bracket may pay a fee to the CHSAA in lieu of charging admission. This fee will be set by the CHSAA and will be based on an average of the 20% of the gross sent to the CHSAA in previous playoffs. When paying this fee, hosting schools are still responsible for any travel guarantee due to the opponent, officials' payments and other costs associated with hosting these contests. Pre-approval from CHSAA is required for implementation.

Post Season Dates – Times

CHSAA will establish match dates. It is the desire of the CHSAA that schools **mutually establish** match times that best accommodate the interests of each school and community. Schools must consider the conditions in which the match will be played and make the best decision to accommodate the schools involved. The CHSAA will not mandate schools to play matches in conditions that are not in the best interest of the schools involved. <u>NOTE</u>: All **mutually established** match times are subject to final approval by the CHSAA office as needed. When <u>mutual</u> agreement for the match time cannot be reached, the following statements will apply:

- a. When postseason matches are to be played on a Saturday, 11:00 a.m. or 1:00 p.m. is the preferred scheduled time.
- b. When postseason matches are to be played on a weekday, 3:30 or 4:00 p.m. are preferred times for non-lighted fields. The preferred time is 6:00 p.m. for lighted fields.
- c. The Assistant Commissioner shall have the sole province to designate match times and sites, including when a school district is hosting more than one match. Conflicts, which could have a venue, academic or financial impact on the match, will be considered.
- d. All schools, both home and visitor, will be provided the opportunity to supply input in the match time scheduling process.
- e. The CHSAA postseason calendar will be adhered to when match conditions permit.

V. QUALIFYING FORMAT:

The seeding committee will be made up of the Field Hockey Committee Chair, League President, and the CHSAA Commissioner overseeing Field Hockey.

In addition to the Conference Champion, the CHSAA Selection & Seeding Index (50/50 Split MaxPreps & RPI Rankings) will be utilized to capture at-large qualifiers to the State Tournament bracket. The CHSAA Selection & Seeding Index will seed teams 1-12. There will be no movement on the bracket based on the CHSAA Selection & Seeding Index except in seeds 9-12 based on geography.

What happens if two teams are tied in the final CHSAA Selection & Seeding Index standings?

We have created a tiebreaker for this unlikely scenario. It is as follows:

- 1. Head-to-Head result between the two teams
- 2. Highest ranked team in the MaxPreps Rankings
- 3. Highest ranked team in the RPI Rankings
- 4. Coin flip

VI. FIELD HOCKEY POLICIES:

Mercy Rule

- a. Once a 5-goal differential between the teams is reached, the official clock will run for the remainder of the game after goals and referee's disciplinary action. The clock will only stop for a team or injury timeout. The clock will continue to run even if the goal differential goes below 5 goals.
- b. The game <u>WILL NOT</u> be ended early due to goal differential.

Tiebreaking Procedure in Regular Season (League & Non-League Games) - Ties in the regular season shall be broken by playing one (1) golden goal 10-minute period. Teams play a 10-minute overtime period with a team of six field players and one goalkeeper (7v7). The teams do not change goals at the end of the regular game. The winner of the coin toss chooses whether to take possession of the ball. The overtime is considered over when someone scores or the time has expired. Games may end in a tie, but only after the 10-minute period has been played.

Tiebreaking Procedure in Postseason Games

- 1. Play a 10-minute golden goal overtime period with teams of **six** field players and one goalkeeper (**7v7**).
- If no one has scored at the end of the first overtime period the teams will change ends and will play a second 10-minute golden goal overtime period with six field players and one goalkeeper (7v7). If no one scores in either the first or second overtime periods, move to One-on-One's.
- 3. One-on-One A series of five shots on goal shall be taken by individual players in a oneon-one situation (attackers vs. goalkeeper). To begin this procedure, the attacker stands

Field Hockey Committee Report November 30, 2021 Page 5

on the 25-yard line and the goalkeeper stands on the goal line. Play continues for 10 seconds with follow-up shots permitted.

<u>Maximum Student Participation</u>: A student may not participate in more than 72 quarters exclusive of state qualifying games. Example: A player who played 16 JV quarters and 60 Varsity quarters would've violated this rule.

<u>Maximum Team Contests</u>: No member school shall permit any of its field hockey teams to participate in more than 15 games exclusive of state playoffs.

NO Overtime for JV/Sub-Varsity: If tied at the end of regulation, the game will end in a tie.

If any member schools elect to play junior varsity schedules ONLY, they will not be included in the CHSAA state championship postseason tournament.

FIELD HOCKEY CUMULATIVE YELLOW CARDS

- A field hockey player who receives a third, fourth, fifth, etc., yellow card during the regular season will not be eligible to compete in the next regular season contest of the same level following the game in which she received the third, fourth, fifth, etc. yellow card.
- At the end of the regular season, all yellow cards accumulated to that time will be cleared.
- Each player who accumulates a third, fourth, fifth, etc. yellow card during any portion of the playoffs (district, regional or state level competition) will be suspended from competition for the next contest of the same level following the game in which she received her third, fourth, fifth, etc. yellow card. The player may complete the game in which she received the third yellow card.

VII. **PARTICIPATING SCHOOLS** (16): (Based on previous participation and declarations)

ArapahoeDenver EastPalmer RidgeBoulder Valley School DistrictGrandviewPoudre School DistrictCherry CreekKent DenverRegis JesuitCheyenne MountainLibertySmoky HillColorado AcademyMountain VistaSt. Mary's Academy

VIII. INFORMATIONAL ITEMS:

Dakota Ridge

A. Officials Report - The CFHUA President Larry Zappone informed the committee that CFHUA had 5 new registered officials for the 2021 Season with 22 total active. There were 318 games this season and we had two officials assigned to EVERY game. CFHUA will be active in recruiting officials in the winter and spring. Encourage coaches to

Field Hockey Committee Report November 30, 2021 Page 6

evaluate their contest officials. CFHUA plans for more training of officials in the spring and summer.

B. Coaches Association Report – Kathy James (President, Kent Denver) will be retiring at the end of the school year. The Committee thanked her for her contribution to the sport. She is excited about the growth of the sport and potential for new programs being added.

IX. <u>COMMITTEE MEMBERS:</u>

Lance McCorkle, Chair, Palmer Ridge; Brynn Thomas, Cherry Creek; Michael Tasker, Denver East; Jessica Nerkowski, Liberty High School; Jeff Hollway, Kent Denver; Jon Hill, Colorado Academy.

CHSAA LEGISLATIVE COUNCIL COMMITTEE REPORT FORM 2021-2022

FOOTBALL COMMITTEE

Chair: Chris Noll

CR <u>17</u> Report No.

I. MAJOR CHANGES FROM LAST YEAR'S REPORT:

- A. Make '21 Summer Camp rules permanent. Choice of 10-day contact camp between Memorial Day and August 1st, or, start fall practice one week earlier with an additional scrimmage date.
- B. Postseason format:
 - 5A, 4A, 3A, 8man high seed hosts until finals.
 - 2A & 6man high seed hosts semi-finals.
 - 1A higher seeds host round one and home team at each subsequent playoff game shall be that team which has had the fewer home games during the state playoffs. If both teams have had an equal number of home games the team with the higher designation will host that game.
- C. Updated seeding criteria:
 - Two sources of data will be collected and used when seeding teams for the playoff bracket: RPI Ranking System and MaxPreps with each source of data collected at the end of the regular season will be equally weighted. Packard Poll and Coaches Poll are eliminated from seeding criteria data.

II. <u>RATIONALE:</u>

- A. More options for schools that have student-athletes that participate in multiple sports to attend other camps/clinics during the summer.
- B. Survey data from membership.
- C. Reliability and long-range viability of each data point eliminated.

III. FINANCIAL IMPACT:

- A. None
- B. Potential for more travel throughout the postseason for 4A, 3A, 8man. Potential for more postseason travel in 2A and 6man semi-finals.

C. None

IV. INFORMATIONAL ITEMS:

A. Scrimmage verbiage to be changed to each student-athlete is allowed one scrimmage date (or two if electing fall camp vs. summer contact camp).

V. QUALIFYING FORMAT AND LEAGUE ASSIGNMENT BY CLASS

F A	
SА	

5A League One	5A League Two	5A League Three	5A League Four	5A League Five	5A League Six	5A League Seven *
Lakewood	Legacy	Boulder	Cherry Creek	Mountain Vista	Douglas County	Westminster
Pomona	Horizon	Fairview	Eaglecrest	Rock Canyon	Legend	Denver East
Columbine	Mullen	Fossil Ridge	Grandview	Castle View	Chaparral	Overland
Arvada West	Brighton	Rocky Mountain	Cherokee Trail	Highlands Ranch	Pine Creek	Northglenn
Ralston Valley	Prairie View	Fort Collins	Arapahoe	ThunderRidge	Regis Jesuit	Doherty
Chatfield	Rangeview	Poudre	Smoky Hill	Valor Christian	Fountain Fort Carson	Mountain Range

Following the end of the regular season, the procedures listed below will be utilized to capture the playoff bracket and serve as the criteria used for seeding the bracket.

The top 24 teams in the classification based on the final RPI/MaxPreps rankings will qualify for the postseason bracket. Each conference champion will automatically be placed on the playoff bracket. Conference champions are determined by the conference Bylaws or policies. If a conference champion is not ranked in the top 24 based on the final RPI/MaxPreps ranking, they will replace the lowest ranked team that is not a conference champion in the top 24.

*Only the league champion in league seven is eligible for the postseason.

** The higher seed shall host until the finals.

4A League One	4A League Two	4A League Three	4A League Four	4A League Five	4A League Six	4A League Seven	4A League Eight *
Loveland	Erie	Palmer Ridge	Pueblo West	Ponderosa	Dakota Ridge	Broomfield	Centaurus
Skyline	Longmont	Vista Ridge	Montrose	Thomas Jefferson	Golden	Fruita	Thornton
Windsor	Monarch	Rampart	Mesa Ridge	Vista PEAK	Standley Lake	Heritage	Widefield
GJ Central	Greeley West	Air Academy	Falcon	Denver South	Bear Creek	Aurora Central	Liberty
Greeley Central	Silver Creek	Cheyenne Mountain	Coronado	* Far Northeast	Grand Juntion	Adams City	Gateway
							Palmer
	•						Hinkley

4A

Following the end of the regular season, the procedures listed below will be utilized to capture the playoff bracket and serve as the criteria used for seeding the bracket.

The top 24 teams in the classification based on the final RPI/MaxPreps rankings will qualify for the postseason bracket. Each conference champion will automatically be placed on the playoff bracket. Conference champions are determined by the conference Bylaws or policies. If a conference champion is not ranked in the top 24 based on the final RPI/MaxPreps ranking, they will replace the lowest-ranked team that is not a conference champion in the top 24.

*Far Northeast must qualify via RPI/MaxPreps only in 5A and would play in the 5A postseason.

**Only the league champion in league eight is eligible for the postseason.

***The higher seed shall host until the finals.

3A League One	3A League Two	3A League Three	3A League Four	3A League Five	3A League Six	3A League Seven
Pueblo South	Discovery Canyon	Palisade	Green Mountain	Lutheran	Mead	Resurrection Christian
Harrison	Pueblo East	Durango	Evergreen	Holy Family	Frederick	Roosevelt
Lewis-Palmer	Canon City	Glenwood Springs	Conifer	Fort Morgan	Denver North	Severance
Pueblo Central	Pueblo County	Battle Mountain	Wheat Ridge	Kennedy	George Washington	Thompson Valley
Pueblo Centennial	Sand Creek	Eagle Valley	Skyview	Northfield	R Ridge	Mtn View
Sierra	Mitchell	Summit	Littleton	Lincoln	Niwot	Northridge

Following the end of the regular season, the procedures listed below will be utilized to capture the playoff bracket and serve as the criteria used for seeding the bracket.

The top 16 teams in the classification based on the final RPI/MaxPreps rankings will qualify for the postseason bracket. Each conference champion will automatically be placed on the playoff bracket. Conference champions are determined by the conference Bylaws or policies. If a conference champion is not ranked in the top 16 based on the final RPI/MaxPreps ranking, they will replace the lowest-ranked team that is not a conference champion in the top 16.

*The higher seed shall host until the finals.

2A League One	2A League Two	2A League Three	2A League Four	2A League Five	2A League Six	2A League Seven	
Platte Valley	Sterling	Eaton	Classical Academy	Bayfield	Moffat	Lamar	
Bennett	University	Faith	Elizabeth	Pagosa	Rifle	La Junta	
D'Evelyn	Brush	Berthoud	Kent	Salida	Basalt	Florence	
Valley	Weld	Academy	Englewood	Cortez	Aspen	Alamosa	
Prospect Ridge	Arvada	Fort Lupton	Alameda	Delta	Grand Valley	Woodland Park	
Wellington	Timnath	Steamboat	D West		Coal Ridge	Manitou Springs	

Following the end of the regular season, the procedures listed below will be utilized to capture the playoff bracket and serve as the criteria used for seeding the bracket.

The top 16 teams in the classification based on the final RPI/MaxPreps rankings will qualify for the postseason bracket. Each conference champion will automatically be placed on the playoff bracket. Conference champions are determined by the conference Bylaws or policies. If a conference champion is not ranked in the top 16 based on the final RPI/MaxPreps ranking, they will replace the lowest-ranked team that is not a conference champion in the top 16.

*In the opening round of the state playoffs, the teams with the higher designation (No. 1 higher than No. 2) will host. The home team at each subsequent playoff game shall be that team which has had the fewer home games during the state playoffs. If both teams have had an equal number of home games, then the team with the higher designation will host that game.

**Semi-final games shall be hosted by the higher-seeded team.

1A League One	1A League Two	1A League Three	1A League Four	1A League Five	1A League Six
Gunnison	Ignacio	CSCS	Limon	Strasburg	Highland
Roaring Fork	Trinidad	Peyton	Wray	Platte Canyon	Flatirons Academy
Olathe	Centauri	Banning Lewis	Wiggins	Clear Creek	Estes Park
Meeker	Monte Vista	Ellicott	Holyoke	Middle Park	Manual
Buena Vista	Del Norte	Rye	Burlington	Jefferson	Sheridan
Cedaredge	Center	Rocky Ford	Yuma	Denver Christian	Pinnacle Charter
North Fork					

Following the end of the regular season, the procedures listed below will be utilized to capture the playoff bracket and serve as the criteria used for seeding the bracket.

The top 16 teams in the classification based on the final RPI/MaxPreps rankings will qualify for the postseason bracket. Each conference champion will automatically be placed on the playoff bracket. Conference champions are determined by the conference Bylaws or policies. If a conference champion is not ranked in the top 16 based on the final RPI/MaxPreps ranking, they will replace the lowest-ranked team that is not a conference champion in the top 16.

*In the opening round of the state playoffs, the teams with the higher designation (No. 1 higher than No. 2) will host. The home team at each subsequent playoff game shall be that team which has had the fewer home games during the state playoffs. If both teams have had an equal number of home games the team with the higher designation will host that game.

8Man

8 Man League One	8 Man League Two	8 Man League Three	8 Man League Four	8 Man League Five	8 Man League Six	8 Man League Seven
Dolores	Hayden	Calhan	Akron	Belleview Christian	Crowley County	Holly
Dove Creek	Plateau Valley	Elbert	Caliche	Byers	Custer County	Las Animas
Mancos	Rangely	Pikes Peak Christian	Dayspring Christian	Front Range Christian	Prepatory	McClave
Norwood	Soroco	Simla	Haxtun	Gilpin County	Fowler	Swink
Sanford	Vail Christian	South Park	Merino	Justice	Hoehne	Springfield
Sargent	West Grand	St. Mary's	Sedgwick County	Lyons	John Mall	Wiley

Following the end of the regular season, the procedures listed below will be utilized to capture the playoff bracket and serve as the criteria used for seeding the bracket.

The top 16 teams in the classification based on the final RPI/MaxPreps rankings will qualify for the postseason bracket. Each conference champion will automatically be placed on the playoff bracket. Conference champions are determined by the conference Bylaws or policies. If a conference champion is not ranked in the top 16 based on the final RPI/MaxPreps ranking, they will replace the lowest-ranked team that is not a conference champion in the top 16.

*The higher seed shall host until the finals.

6 Man League One	6 Man League Two	6 Man League Three	6 Man League Four	6 Man League Five
Briggsdale	Arickaree	Cripple Creek / Victor	Cheraw	Branson/Kim
Fleming	Bethune	Colo School D&B	Cheyenne Wells	Cotopaxi
North Park	Flagler	Deer Trail	Eads	La Veta
Pawnee	Genoa-Hugo	Edison	Granada	Mountain Valley
Peetz	Hi Plains	Hanover	Kit Carson	Primero
Prairie	Idalia	Kiowa	Walsh	Sangre de Cristo
Weldon Valley	Otis	Manzanola		Sierra Grande
	Stratton	Miami-Yoder		

Following the end of the regular season, the procedures listed below will be utilized to capture the playoff bracket and serve as the criteria used for seeding the bracket.

The top 16 teams in the classification based on the final RPI/MaxPreps rankings will qualify for the postseason bracket. Each conference champion will automatically be placed on the playoff bracket. Conference champions are determined by the conference Bylaws or policies. If a conference champion is not ranked in the top 16 based on the final RPI/MaxPreps ranking, they will replace the lowest-ranked team that is not a conference champion in the top 16.

*In the opening round of the state playoffs, the teams with the higher designation (No. 1 higher than No. 2) will host. The home team at each subsequent playoff game shall be that team which has had the fewer home games during the state playoffs. If both teams have had an equal number of home games, then the team with the higher designation will host that game.

**Semi-final games shall be hosted by the higher-seeded team.

VI. <u>COMMITTEE MEMBERS</u>:

- Chris Noll, Colo Spring Dist 11, Chair
- Danny Filleman, Regis Jesuit (2023)
- Marty Tonjes, Horizon HS (2022)
- John Sullivan, Vista Peak HS (2022)
- Jeff Cranson, Greeley West (2024)
- Autumn Sereno, Green Mountain HS (2022)
- Joe Roskam, Sierra (2024)
- Luke DeWolfe, Steamboat Springs (2023)
- Frank Reeves, East Grand Schools (2023)
- Chris Medina, Lamar (2024)
- Greg Jones, Monte Vista (2023)
- Jared Hinton, Gunnison (2023)
- Mark Lowther, Fowler (2023)
- Richard Hargrove, Springfield (2024)
- Scott Sorenson, Peetz HS (2022)
- Trey Eder, Eads (2024)

CHSAA LEGISLATIVE COUNCIL COMMITTEE REPORT October 12, 2021

GOLF

Chad Eisentrager, Mead High School Chair

CR 18

I. Major Changes/Recommendations:

A. To establish a Team IWR ranking, each varsity golf team must have recorded a minimum of six 18-hole rounds by the Monday, three weeks before the start of the regional tournaments. Both individual and team IWRs will be calculated using the best six 18-hole rounds established at that time. The Top 8 IWR 3A and 4A teams will be determined on that Monday at 7p. The 8 teams will then be distributed competitively in each of their classification's regions. Geographical considerations will be the top priority. **Exception**: During the girls season only, if a significant number of scheduled events for all teams have been reduced because of weather related issues, the minimum number of required rounds needed to establish an IWR ranking will be adjusted by the Golf Committee on that Monday.

B. Exempt to state any Top 6 IWR regular season player who competed in at least 6 CHSAA regular season varsity events but missed the cut in his or her regional tournament to participate at state.

II. RATIONALE:

A. 1. A precise deadline was needed for when an IWR ranking would be calculated. 2. Weather always negatively impacts the girls' season.

B. This outcome would be rare but establishes a reasonable but difficult way to exempt a deserving golfer to the state competition.

III. FINANCIAL IMPACT:

A. None B. None.

IV. Points of Emphasis:

A. Regional tournaments should be posted in the bulletin at least 10 days prior to their scheduled play date so that teams can reasonably arrange practice round.

B. Regional tournaments with significant travel for the majority of teams should be scheduled on Monday with practice rounds on Sunday

C. 'When a player reaches the green to putt, all coaching must cease until the players have holed out. Read this statement at all pre-round coach and player meetings.

IV. INFORMATIONAL ITEMS Added to the bulletin:

Adding more qualifiers was discussed. The Colorado Golf Association as well as other state associations golf championships qualify 84 participants to their state culminating event. Changing the scoring format to 5 score 4 would require a restructure of regional tournaments. Adding a 5th member to a regional team would increase the number of participants at a regional and further hinder securing regional golf courses. The following statistics indicate a well-represented state championship: 2020 Girls State----3A - 36 Schools 13 Teams 5 with(4) 8 with(3) 17 with(2) 6 with(1) 4A - 44 Schools 15 Teams 21(1) 11(2) 6(3) 6(4) 5A - 34 Schools 16 Teams 8(4) 8(3) 10(2) 8(1) and 2021 Boys State---- 3A - 41 Schools, 13 Teams 18 (1) - 10(2) - 6(3) - 7(4) 4A Total 37 Schools 15(1) 7(2) 5(3) 10(4) 5A - Total 36 Schools 11(1) 10(2) 7(3) 8(4)

V. Dates and Sites:

- A. Rules of Thumb for Setting State Championship Dates:
- B. Boys Monday/Tuesday following 8th weekend of competition.
 Girls Monday, Tuesday, or Wednesday following the week of regional tournaments during the Memorial Day week.

2022-2023

Fall	
A. Boys' regional tournaments:	September 20-24, 2022
B . Boys' state championship:	October 3-4, 2022
	3A – Pinehurst - Lakewood
	4A – Pelican Lakes – Greeley
	5A – TBD
Spring	
A. Girls' regional tournaments:	May 22-24, 2023
B. Girls' state championship:	May 30-31, 2023
	3A - TBD
	4A - TBD
	5A - TBD

VI. QUALIFYING FORMAT AND REGIONAL ASSIGNMENTS:

A. Girls and Boys Golf Qualifying:

1. Qualifying Formats

- a. Classification Boys, 3A (1-742): 4A (743-1520); 5A (1521 and up).
- b. Classification Girls, 3A (1-742); 4A (743-1520); 5A (1521 and up).

2. Teams and Individual Qualifiers

- a. There are 84 state qualifiers for 3A, 4A, and 5A. Each regional tournament will have
 2 full teams and 13 individuals not on a team. 5A Boys and Girls Regionals are seeded from league standings.
- b. The 4th Team Qualifier for all classes, boys and girls, the highest scoring member of a qualifying team must score 10 strokes or less from that of the last individual qualifier not on a team to qualify with his team. If the highest scoring member of the team(s) that qualifies is more than 10 strokes from the last individual qualifier's score, the 4th team member will be dropped and replaced by the next highest individual not on a team from that regional tournament. A team can compete for team points as a 3-member team.
- c. A team competing in the state championship is an <u>automatic qualifying team</u> for placing 1st or 2nd in their regional championship; or is an <u>individual qualifying team</u> because 3 or 4 of its team members qualified through one of the 13 individual qualifiers in a regional championship. An automatic qualifying team may substitute for one its top three regional play members for any reason. The substitute may be any school team member from its automatic qualifying team. The 4th member of the automatic qualifying team became a member of the automatic qualifying team because he or she posted a regional score within ten strokes of the 13th individual qualifier in the regional championship and therefore may not be replaced/substituted. An individual qualifying team may not substitute for one of its qualifying team members. If an individual qualifying team member's spot becomes available, a substitute shall be the 1st or 2nd alternate or the individual with next best posted score from in the region.

B. Boys and Girls Regions (If your team is missing from a region, contact Tom at (trobinson@chsaa.org)

77 Region 1 (20) **Region 2 (19) Region 4 (18) Region 3 (20)** High Plains - 2 Metro – 6 Lower Platte - 4 Tri-Peaks-2 Co Academy-412 Buena Vista-299 Eads-49 Akron-87 Chevenne Wells-45 Kent Denver- 481 Holvoke-172 Salida-368 Lutheran-598 Wray-199 Intermountain – 4 Machebeuf-333 Yuma-251 W. Slope - 10 Alamosa-598 Peak to Peak- 591 Aspen-554 Prospect Ridge-404 Basalt-501 Del Norte-129 Metro - 2 Monte Vista-270 SkyView A-328 Faith Christian-344 Cedaredge-276 Pagosa Springs-493 Jefferson Academy-414 Coal Ridge-563 Mile High - 4 Delta-601 Gunnison-394 <u>Santa Fe – 3</u> Dawson-234 Patriot – 5 Fowler-112 D Academy-191 Brush-411 Moffat Cty-549 Rocky Ford-212 D Christian-172 Eaton-573 Meeker-197 Swink-94 FR Christian-135 Frontier Academy-407 Vail Christian-139 Vail Mountain-158 Sterling-464 Tri-Peaks – 4 Tri-Peaks - 3 Strasburg-309 C.S. Christian-258 Florence-338 La Junta-427 DHPH-223 Longs Peak-4 San Juan Basin-2 Lamar-436 James Irwin-441 Berthoud-690 Ouray-52 Trinidad-240 St Mary's CS-258 Severance-720 Telluride-270 Timnath-500 <u>Santa Fe – 2</u> Wellington-500 Intermt-1 Swallows Academy-149 CSML-N - 1 Montezuma-Cortez-623 Rve-216 Elizabeth-655 **Union Pacific-3** Burlington-203 Northern- 1 Limon-128 Southern Peaks- 1 Colorado - 1 Holy Family-676 Creede-32 Englewood-554 Stratton/Liberty-48 Mile High - 2 EMAC-1 **YWKC - 2** Fishers Peak-2 Estes Park-350 Gateway-1479 La Veta-69 Liberty - Joes-15 Res Christian-303 Otis/Wash Cty-54 Primero-41 <u>Jeffco – 2</u> Arkansas V - 1 Arvada-768 D'Evelyn-607 Kim/Branson-19 5280 - 1 **Course Selection Sites** DPS - 1 Manitou Spgs-474 **Region** 1 Denver West-771 Pueblo/Alamosa **Region 2** Denver Metro/CO Spgs **Region 3 Denver Metro/I-76 Region 4** I-70/D Metro

2022-2024 (Cycle) Class 3A Boys Regions - Enrollment: 1-772

2022-2024 (Cycle) Class 3A Girls Regions - Enrollment: 1-772

2022-202	4(Cycle) Class 3A Girl	s Regions Enrollme	ent: 1-772	
Region 1 (13)	Region 2 (14)	Region 3 (12)	Region 4 (11)	
0 ()	5 ()			
<u>Santa Fe – 4</u>	<u>Metro – 6</u>	Lower Platte – 3	Western Slope - 7	Course Selection Sites
Fowler-112	Denver Christian-172	Holyoke – 172	Aspen-554	Region 1
Rye-216	Faith Christian-344	Yuma-251	Coal Ridge-563	Pueblo/Alamosa
Swink-94	Prospect Ridge-404	Wray-199	Delta-601	Region 2
Swallows Academy-149	Kent Denver-484	Washington Cty-54	Grand Valley-329	Denver Metro/CO Spgs
	Lutheran-598		Gunnison-394	Region 3
<u> Tri-Peaks – 5</u>	SkyView Acad-328	Metro - 1	Meeker-197	Denver Metro/I-76
Florence- 338	Colorado Acad-412	J Academy-423	Moffat Cty-549	Region 4
La Junta-427		Peak to Peak-593	Vail Mtn- 158	Glenwood/D Metro
Lamar-436	Tri Peaks – 4			
Salida- 368	CSCS-258	Mile High - 2	Metro - 1	
Trinidad- 240	James Irwin-441	Estes Park-383	Machebeuf-362	
	St. Mary's HS- 258	Res Christian-298		
Union Pacific - 1	DHPH-223		Intermtn – 3	
Burlington-209		Patriot - 2	Alamosa-598	
	CSML-N-1	Brush-447	Monte Vista-270	
<u>High Plains-1</u>	Elizabeth-655	Strasburg-319	M Cortez-623	
Kit Carson-45				
	EMAC-1	Longs Peak - 2		
Metro-1	Gateway-1479	Berthoud-677		
J. Academy-414		Severance-330		
	JEFFCO - 2			
<u>5280 - 1</u>	Arvada-768	DPS - 1		
Manitou Spgs-474	D'Evelyn-607	Denver West-771		
		Liberty Commons		

2022-2024 (Cycle) Class 4A Boys Regions – Enrollment: 773-1619

77						
Region 1 (19)	Region 2 (18)	Region 3 (20)	Region 4 (20)	Course Selection Sites		
	<u> </u>			Region 1:		
				Pueblo/CO Spgs Metro		
				Region 2:		
				Denver Metro/CO Spgs		
				Metro		
				Region 3:		
				F Collins/Denver Metro		
CSML-S - 7	Jeffco – 10	NCAC - 9	Southwestern – 3	Region 4:		
Canon City-1012	Bear Creek-1514	Centaurus-1403	Central-GJ- 1588	Glenwood/Metro Denver		
Coronado-1385	Conifer-873	Erie-1467	G Junction-1639 pd			
Harrison-1075	Dakota Ridge-1447	Greeley Cen-1532	Montrose-1321			
Mesa Ridge-1325	Evergreen-1096	Greeley W-1666 pd				
Palmer-1622	Golden-1372	Longmont-1252	Western Slope - 7			
Widfield-1255	Green Mtn-1124	Mead-1147	Battle Mtn955			
Woodland Park-685		Silver Ck1349	Eagle Valley-944			
		Shiver CK1079	Glenwood Springs-			
	Pomona-1317	Skyline-1465	961			
South Central – 6	Standley Lake-1318	Windsor-1377	Palisade- 1087			
P Centennial-994	Wheat Ridge-1179	Willdoor 1077	Rifle-773			
P Central-800	wheat Ruge 1175	Longs Peak - 8	Steamboat-839			
P County-1109	Pikes Peak – 6	Frederick-1181	Summit-952			
P East-986	Air Academy-1398	Fort Morgan-938	Summe-952			
P South-943	C Mountain-1286	Mtn. View-1165	Denver - 6			
P West-1394	D Canvon-1158	Niwot-1177	D. North-1150			
1 West 1051	Lewis Palmer-1132	Northridge-1157	D South-1636			
CSML-N - 5	Palmer Ridge-1218	Riverdale R-1185	G.Washington-1188			
Falcon-1240	Vista Ridge-1603	Roosevelt-1061	Kennedy-926			
Classical A-596	Viola laage 1000	Thomp.Vy-1085	Northfield-990			
Mitchell-1174	EMAC - 2		T.Jefferson-1235			
Sand Creek-1133	Aurora Central-2007 pd	EMAC - 3				
Sierra-875	Thornton-1608	Vista Peak- 1407	Centennial - 1			
Sierra or e		Adams City-1721 pd	Mullen- 882			
		Hinkley-2079 pd	mulicii 662			
Continental – 1			Southwestern - 1			
Ponderosa-1440			Durango-1227			
Tonacioba Trio			Durungo 1221			
			Front Range - 2			
		-				
			Broomfield-1559			
			Loveland-1595			

2022-2024 (Cycle) Class 4A Girls Regions – Enrollment: 773-1619

Region 2 (19)	Region 3 (20)	Region 4 (19)	
	Northern CO – 8	Western Slope - 7	
D North- 1150	Centaurus-1403	Battle Mtn 955	Course Selection Sites
D South- 1636	Erie-1467	Eagle Valley-944	Region 1 Pueblo/Co Spgs
G Washington-1188	Greeley Central-1545	Glenwood Spgs-961	Region 2 Metro Den/Co Spgs
Kennedy-926	Greeley West-1666	Montrose-1321	Region 3 North I25/Denver
,			Region 4 Denver/Glenwood
T.Jefferson-1235		Palisade-1087	
		Steamboat- 839	
Jeffco – 6			
Arvada-817		Jeffco-6	1
	Windsor-1377		1
-		Conifer-873	1
Green Mtn-1124	Longs Peak - 8		
Littleton-1242	Frederick-1181	Golden-1372	
Standley Lake-1318		Pomona-1317	
,	Mtn. View-1165	WRidge-1179	
CSML-N - 5	Niwot-1177	U	
Classical A-596	Northridge-1157	EMAC - 2	
Falcon-1240	Riverdale Ridge-1185	Vista Peak-1383	
Mitchell-1174	Roosevelt-1061		
Sand Creek-1133	Thomp.Vv-1085	Centennial - 1	
Sierra-875			
	East Metro South-(3)		
Continental 1		Southwestern - 3	
Ponderosa-1440			
Front Dongo (1)	110111011-1008		
	Front Dongo (1)	Durango-1227	
BLOOUIIIeid-1228			
	Loveland-1595		
			<u> </u>
	Jeffco - 6Arvada-817Dakota Ridge- 1460D'Evelyn-607Green Mtn-1124Littleton-1242Standley Lake-1318CSML-N - 5Classical A-596Falcon-1240Mitchell-1174Sand Creek-1133	T.Jefferson-1235 Longmont-1252 Mead-1147 Jeffco – 6 Silver Ck1349 Arvada-817 Skyline-1465 Dakota Ridge- 1460 Windsor-1377 D'Evelyn-607 Image: Ck1381 Green Mtn-1124 Longs Peak - 8 Littleton-1242 Frederick-1181 Standley Lake-1318 Fort Morgan-938 Mtn. View-1165 Mtn. View-1165 CSML-N - 5 Niwot-1177 Classical A-596 Northridge-1157 Falcon-1240 Riverdale Ridge-1185 Mitchell-1174 Roosevelt-1061 Sand Creek-1133 Thomp.Vy-1085 Sierra-875 East Metro South-(3) Continental - 1 A Central-2007 Ponderosa-1440 Hinkley- 2079 Thornton-1608 Front Range (1)	T.Jefferson-1235 Longmont-1252 Palisade-1087 Mead-1147 Steamboat- 839 Jeffco - 6 Silver Ck1349 Arvada-817 Skyline-1465 Jeffco-6 Dakota Ridge- 1460 Windsor-1377 Bear Creek-1514 D'Evelyn-607 Conifer-873 Green Mtn-1124 Longs Peak - 8 Evergreen-1096 Littleton-1242 Frederick-1181 Golden-1372 Standley Lake-1318 Fort Morgan-938 Pomona-1317 Mtn. View-1165 WRidge-1179 Mtn. View-1165 CSML-N - 5 Niwot-1177 Classical A-596 Northridge-1157 Falcon-1240 Riverdale Ridge-1185 Vista Peak-1383 Mitchell-1174 Roosevelt-1061 Sand Creek-1133 Thomp.Vy-1085 Centennial - 1 Sierra-875 Mullen-852 East Metro South-(3) Mullen-852 Ponderosa-1440 Hinkley- 2079 Central GJ-1588 Thornton-1608 Grand Junction-1252 Front Range (1) Durango-1227

2022-2024(Cycle) Boys 5A Classification and Qualifying Format

(45)/(1620-up)

SOUTHERN-12 Centennial=*Host League 2 automatic teams/13 individuals not on a team	CENTRAL-13 Denver=*Host League 2 automatic teams/13 individuals not on a team	NORTHERN-13 East Metro=*Host League 2 automatic teams/13 individuals not on a team	WESTERN-13 Jefferson County=*Host League 2 automatic teams/13 individuals not on a team
CEN1-	DEN1-	PIP1-	CON1-
SO1-	NCAA1-	FR1-	JEFF1-
CON2-	CEN2-	CEN3-	PIP2-
PIP3-	CON3-	CON4-	CEN4-
CON6-	PIP4-	PIP5-	CON5-
FR3-	CON7-	CON8-	CON9-
FR7-	FR4-	FR5-	FR2-
EMAC3-	CEN6-	FR9-	FR6-
EMAC7-	FR8-	EMAC1-	EMAC2-
JEFF2-	FR12-	EMAC5-	JEFF5-
JEFF6-	EMAC4-	SO2-	FR10-
CEN5-	JEFF3-	JEFF4-	EMAC8
	CON10-	CEN7	JEFF9-
NO1: Northern1			
DEN: Denver	NO2:Northern2		
SOU: Southwestern	CEN: Centennial	CON: Continental	PIP: Pikes Peak
	EMA: East Metro	JEF: Jefferson County	
-			
	<u>Continental (10)</u>	Front Range (10)	<u>Jeffco (6)</u>
Arapahoe-2251	Castle View-2183	Boulder-2153	Arvada West-1801
Cherokee Trail-2953	Chaparral-2193	Fairview-2131	Chatfield-1842
Cherry Creek-3806	Douglas County-1808	Ft. Collins-1856	Columbine-1745
Eaglecrest-3063	Heritage-1691	Fossil Ridge-2118	Lakewood- 2046
Grandview-2947	Highlands Ranch-1680	Horizon-2059	Ralston Valley-1843
Overland-2379	Legend-2215	Legacy-2445	Valor Christian- 1188
Smoky Hill-2160	Mountain Vista-2381	Monarch- 1664	
	Regis Jesuit-1830	Mountain Range-1889	Southwestern (1)
<u>Pikes Peak (5)</u>	Rock Canyon-2310	Poudre-1827	Fruita-1796
Doherty-1992	ThunderRidge-2042	Rocky Mountain-2024	ł 🛛
Fountain-Ft. Carson-1829			
Liberty-1656	<u>Denver (1)</u>	East Metro-(5)	
Pine Creek-1631	Denver East-2556		
Rampart-1620		Brighton- 1816	
Rampart 1020			
		Northglenn-2064	
		Northglenn-2064 Westminster-2406	

2022-2024(Cycle) Girls 5A Classification and Qualifying Format

(45)/(1620-up)

SOUTHERN-12 Centennial=*Host League 2 automatic teams/13 individuals not on a team	CENTRAL-11 Denver=*Host League 2 automatic teams/13 individuals not on a team	NORTHERN-12 East Metro=*Host League 2 automatic teams/13 individuals not on a team	WESTERN-11 Jefferson County=*Host League 2 automatic teams/13 individuals not on a team
CEN1	DEN1	EMA1	JEF1
DEN2	CEN2	CEN3	EMA2
EMA3	EMA4	EMA5	JEF5
JEF2	JEF3	JEF4	CEN4
PIP1	PIP2	PIP3	PIP4
CEN5	CEN6	CEN7	FRO2
JEFF6-	SOU1	FRO1	FRO6
PIP5-	FRO4	FRO5	CON4
FRO3-	FRO8	CON3	CON8
FR07-	CON2	CON7	CON10
CON1-	CON6	CON9	NCAA1
CON5-		CSML So1	
NCAA: Northern Colorado	CENI: Contonnial	CON: Continental	PIP: Pikes Peak
DEN: Denver SOU: Southwestern	CEN: Centennial	JEF: Jefferson County	
	EMA: East Metro Continental (10)	Front Range (8)	FRO: Front Range
Centennial (7) Arapahoe-2251	Castle View-2187	Boulder-2086	Arvada West-1784
Cherokee Trail-2953	Chaparral-2259	Fairview-2174	Chatfield-1806
Cherry Creek-3806	Douglas County-1863	Fossil Ridge-2041	Columbine-1703
Eaglecrest-3063	Heritage-1692	Horizon-2008	Lakewood- 2077
Grandview-2947	Highlands Ranch-1688	Legacy-2410	Ralston Valley-1819
Overland-2379	Legend-2211	Monarch-1706	Valor Christian- 1180
Smoky Hill-2160	Mountain Vista-2332	Mountain Range-1989	
,	Regis Jesuit-1876	Rocky Mountain-2014	
Pikes Peak (5)	Rock Canyon-2266		
Doherty-1992	ThunderRidge-2030		
Fountain-Ft. Carson-1829		East Metro (5)	Southwestern (1)
Liberty-1656	Denver (1)	Brighton-1783	Fruita-1827
Pine Creek-1631	Denver East-2644	Northglenn-2064	
Rampart-1620		Prairie View- 1905	
		Westminster- 2396	
		Rangeview-2227	

Each 5A regional tournament will be made up of schools placed by their league finish. <u>The deadline for the submission of league finishes is at least one week prior to the start of regional tournaments.</u> Each region will have two (2) automatic team qualifiers and thirteen (13) individuals not on a team. A league or league school is responsible for hosting the regional tournament as noted on the regional template. It is recommended that an intra-league rotation of hosts schools be set-up and filed with the CHSAA Golf Commissioner.

*The league hosting rotation is shown below. Each League will develop an individual hosting school rotation.

- 2015-2016, 2017-2018, 2019-2020 (odd years), etc. <u>Pikes Peak, Centennial, Front Range</u>.
 - 2016-2017, 2018-2019, 2020-2021 (even years), etc. <u>Continental, Denver, East Metro</u>
- 2016-2017, 2017-2018, 2019-2020, 2020-2021, etc. <u>Jeffco</u> (two years in succession)
 2015-2016, 2018-2019, 2021-2022, etc. <u>Southwestern</u> (every three years)

VII. <u>POLICIES</u> (Boys & Girls): underline below is new or an emphasis.

- No more than two CHSAA registered coaches may coach anytime during the players' round tee to green. When a player has reached the green to putt, he or she may not be coached. If a coach is not wearing a coach's tag, he or she is deemed a spectator and must not be coaching any player or walking in the fairway.
- Schools that qualify three golfers as individuals to the state tournament may compete as a team, but no substitutions can be made for these golfers because in actuality their status is that of individual qualifiers.
- C. The CJGA will provide rules officials for all regional and state tournaments.
- D. All competitors must wear a golf-type shirt with a collar and sleeves (no sleeves required for girls). A mock-turtle neck shirt can be worn in lieu of a collared shirt. School identification must be on the shirt.
- E. Competitors may wear tailored shorts or slacks in all events, but they must be of the dress variety. Denim blue jeans, cutoffs, spandex, physical education or running-shorts, or short-shorts will not be allowed. During the regular and postseason, slacks, shorts, or skirts must have a hemline no shorter than the student's fingertips when their arms are down by their side. If the player is not in compliance when checking in for a tee time, the starter can have the player change the illegal attire or be disqualified. Coaches are responsible for their player's attire.
- F. Golfers may not use caddies or motorized carts. Noisemakers and radios are not allowed. A range finder device designed only for measuring distances may be used. Players may share a range finder device.
- G. Players will follow the CHSAA Code of Ethics as it relates to the non-use of chemicals, alcohol, tobacco and other mood-altering substances. They will also be expected to follow the highest standards of sporting behavior; gambling, club throwing, and the use of abusive language will not be tolerated.
- H. Any negative sporting behavior will be dealt with in the following manner during a meet: First Offense - a warning will be given
 Second Offense - disqualification from the event
 NOTE: Any act deemed to be flagrant could result in an immediate disqualification.
- I. An observer, who may be a parent, is required to follow each playing group. The observer is charged with entering scores on the CHSAA Golf App.
- J. This is a team competition with a concurrent individual competition. Should a team member incur a penalty of disqualification for breach of the USGA Rules of Golf, the golfer is disqualified from the individual competition but may compete as a team member.
- K. Coaching/Giving Advice is allowed on the course as per Item A only. It is the responsibility of players to know the rules and any breech of the rules of giving advice or giving information is subject to loss of two strokes.
- L. Regional tournaments may use the team wave format as an alternative method of pairing golfers.

- M. The CHSAA supports and encourages team play in golf.
- N. The 4th qualifying golfer on a team within 10 strokes of the last qualifying individual golfer is part of team concept advocated by the CHSAA in all its sports and activities.
- O. Tournament directors are encouraged to contact the CGA to get advice on controlling pace of play. The CGA will help setup the course. Note that coaches are not to collect score cards.
- P. For regional tournaments the regional host must secure backup dates.
- Q. Players should ensure that any electronic device taken onto the course does not distract other players. The use of an electronic device such as a mobile phone, hand-held computer, calculator, television or radio is not of itself a breach of USGA Rule 14-3 and can be used for: matters unrelated to golf (e.g., to call home); accessing information on advice-related matters produced prior to the start of the player's round (e.g., an electronic yardage book, swing tips); accessing (but not interpreting or processing) playing information from previous rounds (e.g., driving distances, individual club yardages, etc.); obtaining information related to the competition being played (e.g., the leaderboard or projected "cut"). During the stipulated round the penalty is: First offense – Warning; Subsequent Offense – Disqualification/Removal from the course.
- R. "Advice" is any counsel or suggestion that could influence a player in determining his play, the choice of a club or the method of making a stroke.

Information on the Rules, distance or matters of public information, such as the position of hazards or the flagstick on the putting green, is not advice.

Players on a team are not considered to be partners no matter if they are in a group, together or not, they may share information but may not share advice. Player A can give advice to a coach that can be relayed to Player B but the advice cannot be shared between A and B directly.

VII. 2020-2021 RECOMMENDATIONS/POINTS OF EMPHASIS (Boys & Girls):

- A. In the continued interest of growing girls' golf, school districts should make every effort to form separate school golf programs.
- B. Regional and state tournament directors must have adequate forecaddies and other volunteers.
- C. During both the regular and playoff season, golf coaches should coach and supervise his or her golf team while on the course. Tournament directors should create duties for coaches during the event who are not coaching their golfers. The golf committee strongly recommends against coaches playing a round of golf at high school matches and tournaments unless it is a coaching exercise with his or her players.
- D. Regional directors should rank order teams by the total score of three of the four golfers received prior to the regional tournament and then set tee times using the wave format.
- E. Regional tournament directors must list two alternates when reporting the results of the tournament to CHSAA. Alternate Ties must be played off.
- F. Standards of integrity and the rules of game will be addressed at all levels for all tournament play during both the regular and playoff season. Because golf etiquette is second nature to the sport of golf, a "care of the course" effort should be the concluding activity of every tournament. A hole should be assigned to each team and all divots replaced or filled in with sand and all pitch marks on the green repaired.
- G. Coach should ask the PGA professional at the site of where the team practices and plays so he or she can conduct an etiquette seminar and rules seminar for the golf team(s).
- H. State course set-up changes and updates must be shared with coaches by the Sunday coaches' meeting.
- I. Courses selected for a state championship must work diligently to make the event the best possible and should include a dinner with a notable keynote speaker who can provide inspiration and congratulations to the participants and coaches.

- J. At all mandatory rule meetings, the CGA/CWGA will provide all golf coaches with enough rule books for their teams. All golfers should have a rule book. The Golf Committee strongly recommends that all golf coaches and players take the USGA online rules test prior to the start of the season.
- K. All regions should have a written plan of the rotation of schools hosting the regional tournament.
- L. Hosts of championship events should plan a dinner to attract all coaches to the rules meeting. The dinners engender good will and camaraderie.
- M. State tournament sites should have adequate banquet facilities to service golfers making the turn without significant delays.
- N. An alternate will be allowed to play in the state championship only if to replace a scratched state qualifier from that alternate's regional tournament. A second alternate will be allowed to play only if the first alternate agreed to scratch or was already placed in the tournament.
- O. Media coverage of the sport of golf is essential. Those persons in charge of league statistics and tournament scoring results should be in constant contact with newspapers in their area.
- P. It is highly recommended that 5A league play be completed at least one week before the Monday of the start of regional tournaments.
- Q. If a regional or state tournament is held at a private course it must first guarantee that practice rounds be made available both the Saturday and Sunday before the tournament. It is recommended that a practice round be offered prior to the weekend of the tournament.

VIII. <u>Golf Committee Members:</u>

Chad Eisentrager, Chair, Mead Andy Parks, Rampart Derek Cordes, Castle View Dave Hunn, Berthoud Jessica Noffsinger, Frontier Academy Sara Crawford, Kit Carson Alan Gonzales, Lakewood

CHSAA LEGISLATIVE COUNCIL COMMITTEE REPORT November 16, 2021

GYMNASTICS

Lisa Sparrow, Overland High School

Chair

CR 19

- I. <u>MAJOR CHANGES FROM LAST YEAR'S REPORT:</u> A. No Major Changes
- II. <u>RATIONALE:</u> A. None
- III. <u>FINANCIAL IMPACT:</u> A. None

IV.	DATES:	<u>2022</u>
	4A, 5A Regionals completed on	October 27-29
	4A, 5A State Meet	November 3-5

V. GIRLS' QUALIFYING FORMAT, 1A-4A SCHOOLS:

A. 4A Qualifying Standards

Regionals will be seeded by a committee made up of members of the gymnastics committee.

Each 4A school will be placed in a 5A region but will compete as a 4A school for team and individual qualification.

The seeding criteria is: Average of the 3 highest team scores submitted to CHSAA through the Saturday of Week 15 will be used for placement in the rotation located under the 5A qualifying criteria. Note: The 6 4A teams that have the highest average score <u>will be</u> placed as shown. Teams seeded below 6 <u>can</u> be placed in a regional based on geography, missed school time or other special needs.

4A INDIVIDUAL QUALIFYING

The top three (3) individuals on each event from each regional, not on a state qualifying team plus the top nine (9) individuals on each event regardless of regional (not on a state qualifying team) will qualify for the state tournament (3 groups of 6 individuals – 18 total)

4A TEAM QUALIFYING

Nine (9) teams will qualify to compete at the state championships. The top team score in each regional plus the next six (6) best team scores regardless of regional shall qualify for state.

CLASS 4A TEAMS (1 – 1610) (17 teams listed alphabetical)

t. Morgan – 938	Palmer Ridge – 1218
ireen Mountain – 1124	Pueblo Central – 800
one Star – 41	Rampart – 1620
oveland – 1595	Standley Lake – 1318
lorthfield - 990	Thomas Jefferson – 1235
liwot – 1177	
	reen Mountain – 1124 one Star – 41 oveland – 1595 lorthfield - 990

Page 2

VI. <u>CLASS 5A TEAMS (1698 – up)</u>

A. 5A Qualifying Standard

Regionals will be seeded by a seeding committee made up of members of the Gymnastics Committee.

The seeding criteria is: Average of the 3 highest team scores submitted to CHSAA through the Saturday of Week 15 will be used for placement in the following rotation:

Host	ТВА	ТВА	ТВА
	1 st highest average	2 nd highest average	3 rd highest average
	6 th highest average	5 th highest average	4 th highest average
	7 th highest average	8 th highest average	9 th highest average
	12 th highest average	11 th highest average	10 th highest average
	13 th highest average	14 th highest average	15 th highest average
	18 th highest average	17 th highest average	16 th highest average
	19 th highest average	20 th highest average	21 st highest average
	24 th highest average	23 rd highest average	22 nd highest average
	25 th highest average	26 th highest average	27th highest average
	30 th highest average	29 th highest average	28 th highest average.
	31 st highest average	32 nd highest average	33 rd highest average

Note: The 15 5A teams that have the highest average score <u>will be</u> placed as seeded above. Teams seeded below 16 <u>can</u> be placed in a regional based on geography, missed school time or other special needs.

REGIONAL HOSTS: TBD

All regionals will be on Thursday, Friday, & Saturday October 27-October 29, 2022.

CLASS 5A TEAMS (1692 – up) (15 teams listed alphabetical)

Arvada West – 1801	De
Broomfield – 1559*	He
Chatfield – 1842	La
Cherry Creek – 3806	Μ
Columbine – 1745	0

Denver East – 2556 Heritage – 1691 Lakewood – 2046 Mountain Range – 1889 Dverland – 2379 Pomona – 1317* Ponderosa – 1440* Rock Canyon – 2310 Rocky Mountain – 2024 Thornton – 1608

*-play up requested

5A INDIVIDUAL QUALIFYING

The top two (2) individuals on each event from each regional, not on a state qualifying team plus the top six (6) individuals on each event regardless of regional (not on a state qualifying team) will qualify for the state tournament (2 groups of 6 Individuals per event – 12 total).

5A TEAM QUALIFYING

Ten (10) teams will qualify to compete at the state championships. The top team score in each regional plus the next 7 best team scores regardless of regional shall qualify for state.

IX. STATE ASSOCIATION ADOPTION OF NF PLAYING RULES:

Block Style of Competition Tie Breaker System Only 6 team members may compete regardless of how many qualify Gymnastics Committee Report

November 16, 2021

Page 3

X. INFORMATIONAL ITEMS:

- 1. All teams must submit a team roster to the CHSAA Office by September 6. Any individual must compete in a minimum of five meets during the regular season to be eligible to compete in the regional and state meets. Waivers for injuries and other issues can be filed with the Assistant Commissioner in charge of gymnastics.
- 2. All regionals shall use the same computer scoring system.
- 3. The 16th qualifier in each event (4A and 5A) will warm-up for finals in the event of an injury to a top 15 athlete.
- 4. Competitors Scores, per rule 3-2-1. The CHSAA has determined that no more than 6 per event shall count toward team scores. Those 6 competitors shall be identified prior to competition.
- 5. Coaches are responsible for entering all regular season gymnastics meet scores on CHSAANow. The site will be monitored to ensure all scores are posted.

XI. <u>COMMITTEE MEMBERS:</u>

Lisa Sparrow, Overland; Maxine Ehrmann, Thornton (adv.); Taelore Fehr, Green Mountain; Sarah Stenerson, Pueblo Central; Jo-Di Tapia, CHSGGJA; Bob Gorman, Mountain Range; Marissa Purcell, Niwot; Jordan Ivey, Ponderosa.

ICE HOCKEY

Larry Bull, Cherry Creek Schools

Chair

<u>CR 20</u> Report No.

I. MAJOR CHANGES FROM LAST YEAR'S REPORT:

- A. Beginning Winter 22-23, seeding of the State Tournament Bracket will mirror the capture process in each classification (4A & 5A) using the CHSAA Selection & Seeding Index. The CHSAA Board of Directors has implemented a 50/50 split between MaxPreps and RPI Rankings to capture all State Tournament Brackets. This same formula will be used to seed the bracket for consistency.
- B. Beginning Winter 22-23, Mandatory cross-over games between the 4A Mountain League and one (rotating) 4A League each cycle.
- C. Beginning Winter 22-23, at the conclusion of regulation in the postseason only, there will be an ice resurface before the start of overtime if the game is tied. Teams will play three 8-minute 5v5 sudden victory overtime periods before the next ice resurface, where they would return playing 4v4 sudden victory periods of 8 minutes. There would continue to be three overtime periods before each ice resurface.

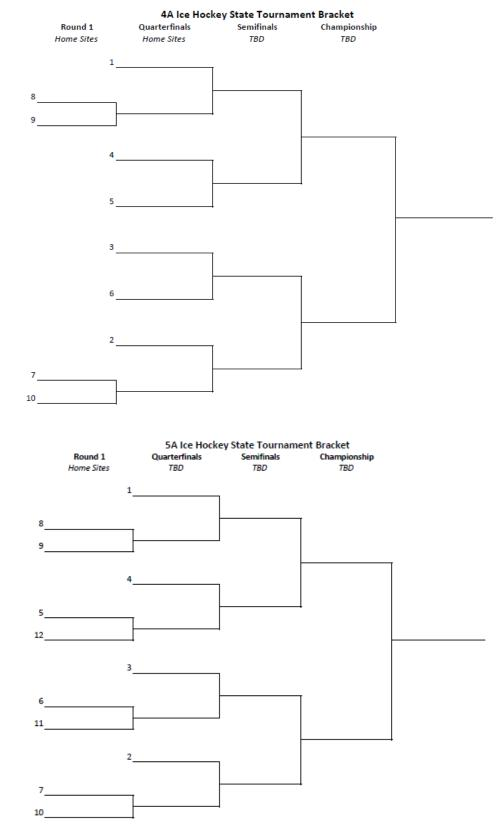
II. <u>RATIONALE</u>:

- A. Avoids confusion for schools that see one ranking throughout the season and then a completely different ranking when the bracket is released. If the Board of Directors and the committee they put together believes that the CHSAA Selection & Seeding Index most accurately ranks the top teams in Colorado, it would only make sense to use it to seed the bracket as well.
- B. Mountain League schools continuously struggle to find non-league games each season. Requiring one 4A League to cross-over and play the 4A Mountain League ensures a near full schedule for the Mountain League. With the rotation of leagues, no school will travel to one particular Mountain League school more than once in a four-year period.
- C. Ice quality in overtime was not to the standard of the level of a postseason contest. Resurfacing allows for fresh ice to start overtime. The addition of one additional 5v5 overtime period allows for the game to end in a more natural format.

III. FINANCIAL IMPACT:

- A. None
- B. Potential for added travel costs to 4A non-Mountain League schools that were not already playing Mountain League schools in their non-league. Potential cost savings for Mountain League schools that struggled to find non-league games and were forced to travel for non-league opponents.
- C. Depending on the facility, teams could need additional ice reservation time for playoffs.

IV. STATE TOURNAMENT:



Home Sites

The higher seeded team will host 4A/5A First round and 4A Quarterfinal round games. The higher seeded team will be designated as the home team throughout the playoffs.

Although it is necessary that one team be designated as the home team at common sites, it shall be kept in mind that the game belongs equally to both competing schools. It is strongly advised that a pre-game planning meeting be held to cover all details connected with the staging of every postseason contest.

Post Season Dates – Times

CHSAA will establish contest dates throughout the playoffs and times in all neutral site venues (5A Quarterfinals, 4A/5A Semifinals and Finals). When games hosted by a school, it is the desire of the CHSAA that schools **mutually establish** game times that best accommodate the interests of each school and community. <u>NOTE</u>: All **mutually established** game times are subject to final approval by the CHSAA office as needed. When <u>mutual</u> agreement for the match time cannot be reached, the following statements will apply:

- a. The Assistant Commissioner shall have the sole province to designate contest times and sites, including when a school district is hosting more than one contest. Conflicts, which could have a venue, academic or financial impact on the contest, will be considered.
- b. All schools, both home and visitor, will be provided the opportunity to supply input in the contest time scheduling process with the exception of 5A Quarterfinals and 4A/5A Semifinals and Finals.

V. QUALIFYING FORMAT AND ASSIGNMENT BY CLASS:

The seeding committee will be made up of one (1) administrator from each league in each classification. The administrator shall be selected by the league president and nominated to the CHSAA office for approval.

Teams are required to play each team in their conference twice with both games counted toward the final regular season standings to determine the conference champion. Each conference will be responsible for their regular season schedule. Games will be scheduled on a two-year cycle with reverse home and away contests or home/home and away/away contract.

Each league will receive one automatic qualifier. In addition to league automatic qualifiers, the CHSAA Selection & Seeding Index will be utilized to capture at-large qualifiers to the State Tournament bracket. League automatic qualifiers not ranked in the top 12 teams by CHSAA Selection & Seeding Index in 5A and the top 10 in 4A, will replace the lowest ranked non-automatic qualifiers in the top 12 (5A) and top 10 (4A) in CHSAA Selection & Seeding Index. The CHSAA Selection & Seeding Index will seed teams 1-12 in 5A and 1-10 in 4A. There will be no movement 1-4 for 4A/5A on the bracket based on the CHSAA Selection & Seeding Index. The placement of 5A teams listed 5-12 and 4A teams listed 5-10 may be moved on the bracket due

to geography and first round league opponents. The Seeding Committee will avoid league matchups in the 1st Round ONLY.

- A designated liaison will forward the final conference regular season standings to CHSAA on Saturday, February 18 (by 10:00 p.m.) for placement on the play-off bracket.
- The highest ranked team using the new seeding formula will be the home team for all rounds.
- League Champions are crowned by using the total point accumulation system of 2 points for a win, 1 point for a tie, 0 points for a loss in their league games.

What happens if two teams are tied in the final CHSAA Selection & Seeding Index standings?

We have created a tiebreaker for this unlikely scenario. It is as follows:

- 1. Head-to-Head result between the two teams
- 2. Highest ranked team in the MaxPreps Rankings
- 3. Highest ranked team in the RPI Rankings
- 4. Coin flip

VI. <u>ICE HOCKEY POLICIES:</u>

Mercy Rule – The goal differential rule is in effect for all regular season and CHSAA bracket postseason tournament games with the exception of the State Semifinal and Championship games. A running clock shall be used when the goal differential reaches 6 goals. The clock will only be stopped during the mercy rule for: injury; end of period. If the goal differential is reduced to 5 goals, the regular game timing resumes. During the period of the use of running game clock, the penalty should begin at the next drop of the puck and count down to the end of the penalty time assessed.

Overtime Procedure – With the scored tied at the conclusion of regulation time: There will be an ice resurface, followed by an (8) eight-minute sudden victory (first goal scored) period. If the score remains tied following the first (8) eight-minute overtime period, a one-minute intermission will follow. Teams will change ends, followed by an (8) eight-minute sudden victory (first goal scored) period. If the score remains tied following the second (8) eight-minute overtime period, a one-minute intermission will follow. Teams will change ends, followed by an (8) eight-minute sudden victory (first goal scored) period. If the score remains tied following the second (8) eight-minute overtime period, a one-minute intermission will follow. Teams will change ends, followed by an (8) eight-minute sudden victory (first goal scored) period. If the tie is not broken, the teams will have a full intermission and ice resurface. When the teams return to the ice, the period(s) will remain sudden victory (8) minute periods playing 4-on-4 for all remaining overtime period(s). Ice resurfacing will take place following three (8) eight-minute overtime periods.

Regular Season Overtime Procedure – There will be a 1-minute break (stay on same side). One 5-minute sudden victory overtime period (first goal scored). After this 5-minute overtime period still tied the game will end in a tie. NO OVERTIME for JV games.

Minimum Student Participation – Athletes, must be eligible, on the roster, in uniform, and on the bench for all three periods to meet the CHSAA 13-game per athlete minimum game requirement to compete in playoffs. This includes the goalie and the back-up goalies.

Do sub-varsity games count toward my total games in uniform?

Yes, if a player has participated in a combination of 13 sub-varsity and varsity contests, they will be postseason eligible.

If the player has participated in only sub-varsity contests, they will need to have participated in 65% of the scheduled sub-varsity contests to be postseason eligible and not have participated at any level of club winter hockey.

Maximum Team Contests – No member school shall permit their varsity ice hockey team to participate in more than 19 games during a season, exclusive of the state tournament. No sub-district or district tournaments may be scheduled (CHSAA Bylaw 3600 Page 119 of CHSAA Handbook). Sub-varsity teams may schedule a maximum of 15 games.

Players can compete in 72 total periods (combined varsity/sub-varsity) for the regular season. Example: A player who played 21 JV periods and 54 Varsity periods (75 total periods) would've violated this rule.

Length of Game – REGULAR SEASON VARSITY GAME: Three (3) seventeen-minute periods.

REGULAR SEASON SUB-VARSITY GAME: Three (3) fifteen-minute periods. One ice-resurface (between 1st and 2nd periods) can be eliminated if both coaches agree it is in the best interest of the contest. There will be no overtime periods at the sub-varsity level.

VII. 2022-2024 ICE HOCKEY LEAGUES

<u>North</u>		<u>South</u>		<u>Mountain</u>	
Air Academy	1398	Cheyenne Mountain	1286	Aspen	554
Colorado Academy	412	Palmer*	1622	Battle Mountain	955
Kent Denver	481	Pueblo County	1109	Crested Butte	243
Liberty*	1656	Rampart*	1620	Glenwood Springs	961
Mullen	882	Woodland Park	685	Steamboat Springs	839
				Summit	952

4A CLASSIFICATION

*Placed Down

5A CLASSIFICATION

League 1		League 2		League 3	
Centaurus	1453	Castle View	2183	Cherry Creek	3806
Doherty	1992	Chaparral	2193	Denver East	2556
Lewis Palmer	2350	Chatfield	1842	Fort Collins	1856
Pine Creek	1631	Dakota Ridge	1447	Monarch	1664
Resurrection Christian %	303	Heritage	1691	Ralston Valley	1843
Standley Lake %	1318	Mountain Vista	2381	Regis Jesuit	1830
				Valor Christian [^]	1188
^ Requested up		% Placed up			

VIII. INFORMATIONAL ITEMS

- A. Officials' Report Encouraging coaches to keep open lines of communication with the officials.
- B. Coaches' Report Coaches Association fee is \$150 moving forward.

IX. COMMITTEE MEMBERS:

Larry Bull, Cherry Creek School District (Chair); Travis Avery, Summit; Terita Walker, Denver East; Andrew Marshall, Air Academy; Emerald Murphy, Centaurus; Craig Denney, Glenwood Springs

BOYS LACROSSE

Mike Jacobsma, Dawson School Chair

<u>CR 21</u> Report No.

I. MAJOR CHANGES FROM LAST YEAR'S REPORT:

A. Beginning Spring 2023, seeding of the State Tournament Bracket will mirror the capture process in each classification (4A & 5A) using the CHSAA Selection & Seeding Index. The CHSAA Board of Directors has implemented a 50/50 split between MaxPreps and RPI Rankings to capture all State Tournament Brackets. This same formula will be used to seed the bracket for consistency.

II. <u>RATIONALE</u>:

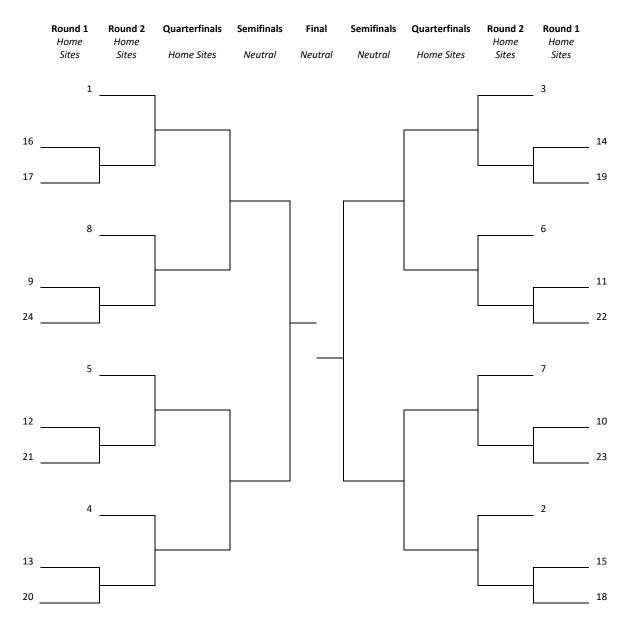
A. Avoids confusion for schools that see one ranking throughout the season and then a completely different ranking when the bracket is released. If the Board of Directors and the committee they put together believes that the CHSAA Selection & Seeding Index most accurately ranks the top teams in Colorado, it would only make sense to use it to seed the bracket as well.

III. FINANCIAL IMPACT:

A. None

Boys Lacrosse Committee Report January 25, 2022 Page 2

IV. STATE TOURNAMENT:



4A/5A Boys Lacrosse State Playoff Bracket

Boys Lacrosse Committee Report January 25, 2022 Page 3

Home Sites

In all classifications the higher seeded team will be the home team throughout the playoff bracket, and will host the 1st, 2nd, and Quarterfinal Round matches. The higher seed in all classifications will be designated as the home team in semifinal and final matches.

It is required by the CHSAA that 4A/5A Quarterfinal post-season host sites follow all CHSAA playoff requirements including, but not limited to charging admission and all other amenities of a championship game, including bleacher seating, lighted venue and a secure playing field for players, coaches and officials.

The CHSAA is responsible for the assignment of officials in ALL ROUNDS of the state tournament. All post-season matches are to be played as per the specific bracket dates in each classification. Host schools are responsible for the payment of officials through the quarterfinal matches in each classification.

It is the responsibility of each league representative to correctly list the Automatic Qualifiers from their respective league in applicable classifications and verify that they appear on the tournament bracket.

Schools hosting contests which are on the state championship bracket may pay a fee to the CHSAA in lieu of charging admission (except for 4A/5A Quarterfinals). This fee will be set by the CHSAA and will be based on an average of the 20% of the gross sent to the CHSAA in previous playoffs. When paying this fee, hosting schools are still responsible for any travel guarantee due to the opponent, officials' payments and other costs associated with hosting these contests. Pre-approval from CHSAA is required for implementation.

Post Season Dates – Times

CHSAA will establish match dates. It is the desire of the CHSAA that schools **mutually establish** match times that best accommodate the interests of each school and community. Schools must consider the conditions in which the match will be played and make the best decision to accommodate the schools involved.

<u>NOTE</u>: All **mutually established** match times are subject to final approval by the CHSAA office as needed. When <u>mutual</u> agreement for the match time cannot be reached, the following statements will apply:

- a. When post-season matches are to be played on a Saturday, 1:00 or 3:00 p.m. is the preferred scheduled times.
- b. When post-season matches are to be played on a weekday, 4:00 p.m. is the preferred time for non-lighted fields. The preferred time is 6:00 p.m. for lighted fields.
- c. The Commissioner shall have the sole province to designate match times and sites, including when a school district is hosting more than one match. Conflicts, which could have a venue, academic or financial impact on the match, will be considered.

- d. All schools, both home and visitor, will be provided the opportunity to supply input in the match time scheduling process.
- e. The CHSAA post-season calendar will be adhered to when match conditions permit. When available, host schools shall attempt to locate an artificial turf site that will be as an alternative to stay on schedule.

V. QUALIFYING FORMAT AND ASSIGNMENT BY CLASS:

The seeding committee will be made up of one (1) administrator from each league in each classification. The administrator shall be selected by the league president and nominated to the CHSAA office for approval.

In addition to league automatic qualifier, the CHSAA Selection & Seeding Index (50/50 Split MaxPreps & RPI Rankings) will be utilized to capture at-large qualifiers to the State Tournament bracket. League automatic qualifiers not ranked in the top 24 teams by the CHSAA Selection & Seeding Index in 4A/5A will replace the lowest ranked non-automatic qualifiers in the top 24 in the CHSAA Selection & Seeding Index. The CHSAA Selection & Seeding Index will seed teams 1-24 in 4A/5A. There will be no movement 1-16 for 4A/5A on the bracket based on the CHSAA Selection & Seeding Index. The placement of 4A/5A teams listed 17-24 may be moved on the bracket due to geography and first round league opponents. The Seeding Committee will avoid league matchups in the 1st Round ONLY.

4A/5A Playoff Qualifying Procedures – Each league will receive one automatic qualifier. League automatic qualifiers not ranked in the top 24 teams by the CHSAA Selection & Seeding Index, will replace the lowest ranked non-automatic qualifiers in the top 24 in CHSAA Selection & Seeding Index. The CHSAA Selection & Seeding Index will seed teams 1-24. There will be no movement for teams 1-16 on the bracket based on the CHSAA Selection & Seeding index. The placement of teams listed 17-24 may be moved on the bracket due to geography and first round league opponents. The Seeding Committee will avoid league matchups in the 1st Round ONLY.

What happens if two teams are tied in the final CHSAA Selection & Seeding Index standings?

We have created a tiebreaker for this unlikely scenario. It is as follows:

- 1. Head-to-Head result between the two teams
- 2. Highest ranked team in the MaxPreps Rankings
- 3. Highest ranked team in the RPI Rankings
- 4. Coin flip

VI. BOYS LACROSSE POLICIES:

Mercy Rule – The goal differential rule is in effect for all regular season and CHSAA bracket postseason tournament games except for the State Championship game. A running clock shall be used when the goal differential reaches 12 goals in the second half (including penalties). The

clock will only be stopped during the mercy rule for: team timeout, officials' timeout, injury or end of period. If the goal differential is reduced to fewer than 12 goals, then normal play will resume.

Overtime Procedure – In the event of a tie at the end of regulation, play shall be continued, after a 2-minute intermission with sudden victory overtime. In sudden victory overtime, the teams shall play periods of four minutes each until a goal is scored. The game ends upon the scoring of the first goal. There will be a 2-minute intermission between sudden victory periods.

NO overtime for JV/Sub-Varsity: If tied at the end of regulation, the game will end in a tie.

Interruption of Game – If a game is interrupted by events beyond the control of the responsible authorities, it shall be continued from the point of interruption unless there are conference, league, or state association rules to cover the situation. Both teams are permitted to make roster changes. By mutual agreement of the opposing coaches and approval of the referee, any period may be shortened, or the game terminated.

Maximum Student Participation – A student may not participate in more than 72 periods (across all levels) exclusive of district and state tournaments. Example: A player who played 20 JV periods and 60 Varsity periods would've violated this rule.

Maximum Team Contests – No member school shall permit its Boys Lacrosse team to participate in more than 15 regular season games. Further, no member school shall permit its lacrosse team as a representative of the school to play after the state championship tournament has been completed (CHSAA Bylaw 2300.1 & 3920).

Length of Game - The regulation playing time of a high school varsity Boys Lacrosse game should be four periods of 12 minutes.

There shall be 2-minute intervals between the first and second periods and between the third and fourth periods of the game. The intermission between the second and third periods (halftime) shall be 10 minutes.

Uniforms – The home team must wear white or light-colored jerseys; the visiting team must wear dark colored jerseys. If your school has only one set of uniforms, it is then your responsibility to bring pull-over practice vest pennies.

VIII. 2022-2024 BOYS' LACROSSE LEAGUES

	4A CLASSIFICATION	
<u>Foothills</u>	<u>Metro</u>	<u>Northern</u>
Conifer	Clear Creek	Dawson
Dakota Ridge	Denver North	Erie
Evergreen	Englewood	Holy Family
Golden	Middle Park	Jefferson Academy
Green Mountain	Northfield	Resurrection Christian
Mullen	Palmer	Thompson Valley
	Pueblo West	Windsor
	Rangeview	
	St. Mary's	
	STEM HR	
	The Vanguard	
<u>Southern</u>	Western	<u>Mountain</u>
Air Academy	Aspen	Crested Butte
Cheyenne Mountain	Battle Mountain	Durango
Littleton	Eagle Valley	Fruita Monument
Lutheran	Glenwood Springs	Grand Junction
Ponderosa	Steamboat Springs	Montrose
Thomas Jefferson	Summit	Telluride
	Vail Mountain	
	5A CLASSIFICATION	
League #1	League #2	League #3
Arvada West	Chatfield	Castle View
Boulder	Columbine	Chaparral
Douglas County	Fairview	Highlands Ranch
Eaglecrest	Lakewood	Legend
Heritage	Monarch	Mountain Vista
Lewis Palmer	Mountain Range	Regis Jesuit
Pine Creek	Ralston Valley	Rock Canyon
Prairie View	Rocky Mountain	ThunderRidge
Smoky Hill		Valor Christian
League #4		
Arapahoe		
Cherry Creek		
, Cherokee Trail		

Cherry Creek Cherokee Trail Colorado Academy Denver East Denver South Grandview

Kent Denver

IX. INFORMATIONAL ITEMS

- A. Officials' Report Reduced membership fees because no season in 2020. No rules changes and expecting a reduction of 10 officials due to COVID and other reasons.
- B. Coaches' Report End of season All-Star game TBD.

X. <u>COMMITTEE MEMBERS:</u>

Mike Jacobsma (Dawson School), Chair; Joseph Simboli (The Vanguard School); Matt Bocklet (Cherry Creek); Nate Smith (Englewood); Bobby Ecker (Vail Mountain); Karl Buck (Overland); Jason Klimczak (Thomas Jefferson); Chris Murray (Telluride)

CHSAA LEGISLATIVE COUNCIL COMMITTEE REPORT April 21, 2022

GIRLS LACROSSE

Richard Judd, Kent Denver Chair

<u>CR 22</u> Report No.

I. MAJOR CHANGES FROM LAST YEAR'S REPORT:

A. Beginning Spring 2023, seeding of the State Tournament Bracket will mirror the capture process in each classification (4A & 5A) using the CHSAA Selection & Seeding Index. The CHSAA Board of Directors has implemented a 50/50 split between MaxPreps and RPI Rankings to capture all State Tournament Brackets. This same formula will be used to seed the bracket for consistency.

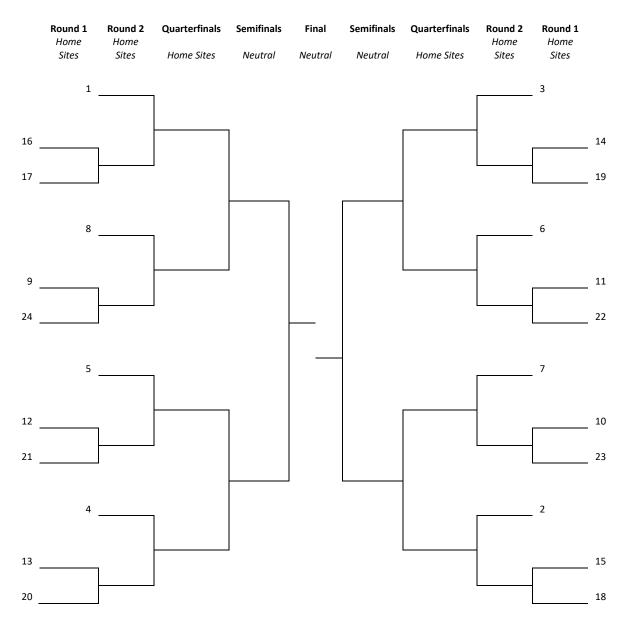
II. <u>RATIONALE</u>:

A. Avoids confusion for schools that see one ranking throughout the season and then a completely different ranking when the bracket is released. If the Board of Directors and the committee they put together believes that the CHSAA Selection & Seeding Index most accurately ranks the top teams in Colorado, it would only make sense to use it to seed the bracket as well.

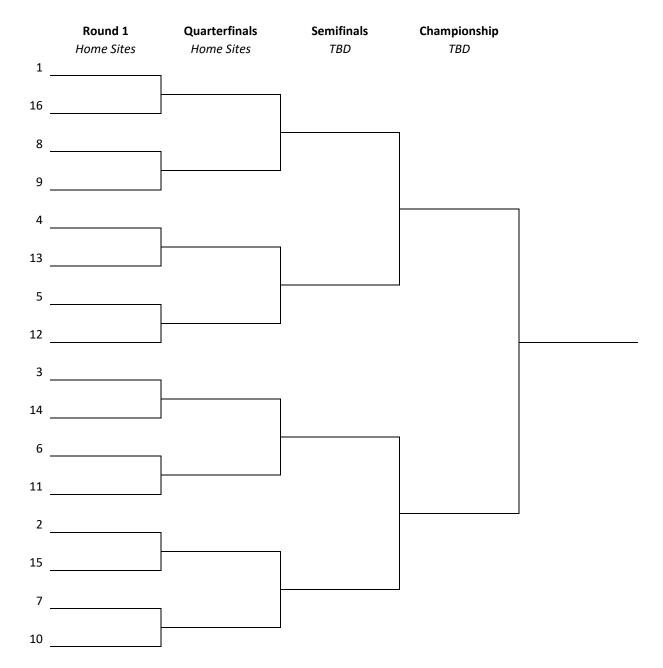
III. FINANCIAL IMPACT:

A. None

IV. STATE TOURNAMENT:



4A Girls Lacrosse State Playoff Bracket



5A Girls Lacrosse State Playoff Bracket

Home Sites

In all classifications the higher seeded team will be the home team throughout the playoff bracket, and will host the 1st, 2nd, and Quarterfinal Round matches. The higher seed in all classifications will be designated as the home team in semifinal and final matches.

It is required by the CHSAA that 4A/5A Quarterfinal post-season host sites follow all CHSAA playoff requirements including, but not limited to charging admission and all other amenities of a championship game, including bleacher seating, lighted venue and a secure playing field for players, coaches and officials.

The CHSAA is responsible for the assignment of officials in ALL ROUNDS of the state tournament. All post-season matches are to be played as per the specific bracket dates in each classification. Host schools are responsible for the payment of officials through the quarterfinal matches in each classification.

It is the responsibility of each league representative to correctly list the Automatic Qualifiers from their respective league in applicable classifications and verify that they appear on the tournament bracket.

Schools hosting contests which are on the state championship bracket may pay a fee to the CHSAA in lieu of charging admission (except for 4A/5A Quarterfinals). This fee will be set by the CHSAA and will be based on an average of the 20% of the gross sent to the CHSAA in previous playoffs. When paying this fee, hosting schools are still responsible for any travel guarantee due to the opponent, officials' payments and other costs associated with hosting these contests. Pre-approval from CHSAA is required for implementation.

Post Season Dates – Times

CHSAA will establish match dates. It is the desire of the CHSAA that schools **mutually establish** match times that best accommodate the interests of each school and community. Schools must consider the conditions in which the match will be played and make the best decision to accommodate the schools involved.

<u>NOTE</u>: All **mutually established** match times are subject to final approval by the CHSAA office as needed. When <u>mutual</u> agreement for the match time cannot be reached, the following statements will apply:

- a. When post-season matches are to be played on a Saturday, 1:00 or 3:00 p.m. is the preferred scheduled times.
- b. When post-season matches are to be played on a weekday, 4:00 p.m. is the preferred time for non-lighted fields. The preferred time is 6:00 p.m. for lighted fields.
- c. The Commissioner shall have the sole province to designate match times and sites, including when a school district is hosting more than one match. Conflicts, which could have a venue, academic or financial impact on the match, will be considered.

- d. All schools, both home and visitor, will be provided the opportunity to supply input in the match time scheduling process.
- e. The CHSAA post-season calendar will be adhered to when match conditions permit. When available, host schools shall attempt to locate an artificial turf site that will be as an alternative to stay on schedule.

V. QUALIFYING FORMAT AND ASSIGNMENT BY CLASS:

The seeding committee will be made up of one (1) administrator from each league in each classification. The administrator shall be selected by the league president and nominated to the CHSAA office for approval.

In addition to league automatic qualifier, the CHSAA Selection & Seeding Index (50/50 Split MaxPreps & RPI Rankings) will be utilized to capture at-large qualifiers to the State Tournament bracket. League automatic qualifiers not ranked in the top 24 teams by the CHSAA Selection & Seeding Index in 4A and the top 16 in 5A will replace the lowest ranked non-automatic qualifiers in the top 24 (4A) and 16 (5A) in the CHSAA Selection & Seeding Index. The CHSAA Selection & Seeding Index will seed teams 1-24 in 4A and 1-16 in 5A. There will be no movement 1-16 for 4A and 1-8 for 5A on the bracket based on the CHSAA Selection & Seeding Index. The placement of 4A teams listed 17-24 and 5A teams listed 9-16 may be moved on the bracket due to geography and first round league opponents. The Seeding Committee will avoid league matchups in the 1st Round ONLY.

What happens if two teams are tied in the final CHSAA Selection & Seeding Index standings?

We have created a tiebreaker for this unlikely scenario. It is as follows:

- 1. Head-to-Head result between the two teams
- 2. Highest ranked team in the MaxPreps Rankings
- 3. Highest ranked team in the RPI Rankings
- 4. Coin flip

VI. GIRLS LACROSSE POLICIES:

Mercy Rule – If a team is leading by 10 or more goals, the clock will continue to run after goals and when there is a foul called in the critical scoring area during the last two minutes of each half. If time runs out prior to the complete administration of a free position, then it shall not be administered. If the difference becomes less than 10 goals, the clock will resume stopping for fouls in the critical scoring area.

Overtime Procedure – When the score is tied at the end of regular playing time and overtime is to be played, both teams will have a five-minute rest and toss a coin (visiting captain calls) for choice of ends. The alternate possession shall continue from regulation. The game will be restarted by a center draw. The winner will be decided by "sudden victory." The team scoring the

first goal wins the game. Each overtime period shall be two three-minute halves. The clock stops on official time-outs or fouls in the critical scoring area. After the first half of the overtime period, teams shall change ends with no delay for coaching. The game will be restarted by a center draw. If the teams are still tied after six minutes have elapsed, the teams will have a three-minute rest and change ends. Play will continue with "sudden victory" until a winning goal is scored. Each overtime period shall be two three-minute halves. After the first half of the overtime period, teams shall change ends with no delay for coaching.

NO overtime for JV/Sub-Varsity: If tied at the end of regulation, the game will end in a tie.

Interruption of Game – Once play begins the officials shall have the authority to interrupt or suspend the game due to dangerous weather or field conditions. The official's decision is final. A game is considered legal and complete if 80 percent of playing time has elapsed. An interrupted game continued on the same day shall be restarted from its point of interruption.

Maximum Student Participation – A student may not participate in more than <u>36</u> halves (across all levels) exclusive of the state tournament. Example: A player who played 18 JV halves and 20 Varsity halves would've violated this rule.

Maximum Team Contests – No member school shall permit its Girls Lacrosse team to participate in more than 15 regular season games. Further, no member school shall permit its lacrosse team as a representative of the school to play after the state championship tournament has been completed (CHSAA Bylaw 2300.1 & 3920).

Length of Game – The maximum regulation playing time is 50 minutes divided into two halves, or such time as agreed upon by the coaches. Halftime will be 10 minutes but may be less than 10 minutes if agreed upon by the coaches prior to the start of the game. Players must change ends to begin the second half.

Uniforms – Jerseys shall be of contrasting colors for opposing teams. The coaches/schools shall agree upon uniform colors prior to the day of the game. If both teams have uniform jerseys of the same or similar color, the home team shall be obligated to change or wear numbered pinnies of a contrasting color. Home team jerseys shall be light and visitor jerseys shall be dark.

2022-2024 GIRLS' LACROSSE LEAGUES VI.

Z-ZUZ4 GIRLS LACRUSSE	LEAGUES				
4A CLASSIFICATION					
WEST (6)	EAST (6)	NORTH (7)			
Conifer	Cherokee Trail*	Dawson			
Evergreen	Eaglecrest*	Denver North			
Golden	Heritage*	Holy Family			
Green Mountain	Overland*	Horizon			
Mullen	Rangeview*	Mead			
St. Mary's Academy	Smoky Hill*	Northfield			
		Thompson Valley			
SOUTH (6)	MTN EAST (6)	MTN WEST (5)			
Castle View*	Aspen	Durango			
Denver South*	Battle Mountain	Montrose			
Liberty*	Eagle Valley	Telluride			
Palmer	Roaring Fork	Fruita Monument*			
Pueblo West	Steamboat Springs	Grand Junction			
Rampart	Summit				
		*Placed Down			
	5A CLASSIFICATION				
SOUTH (7)	WEST (7)	EAST (7)			
Air Academy*	Chatfield	Arapahoe			
Chaparral	Colorado Academy^	Cherry Creek			

Chaparral Cheyenne Mountain* Palmer Ridge* Pine Creek **Rock Canyon** ThunderRidge

Colorado Academy^ Columbine Dakota Ridge* Kent Denver^ **Ralston Valley** Valor Christian[^]

Cherry Creek **Denver East**

Fairview Grandview **Regis Jesuit^ Rocky Mountain**

^Requested up *Placed up

VIII. INFORMATIONAL ITEMS

- A. Officials' Report Officials training started back in October/November. Number of total officials is 30 for 2022 season.
- B. Coaches' Report Coaches looking forward to changes in postseason qualifiers. Rules videos on rSchool so no need for a preseason coach meeting on the rules.

IX. <u>COMMITTEE MEMBERS:</u>

Richard Judd, Kent Denver (Chair); Wes Smock, Grandview; LiAnne Thiessen, Liberty; Kelli Logan, St. Mary's Academy; Madison Hathaway, Grand Junction; Conrad Crist, Rocky Mountain; Melynda Brown, Mullen

CHSAA LEGISLATIVE COUNCIL COMMITTEE REPORT March 29, 2022

SKIING

Luke DeWolfe, Steamboat Springs High School Chair

I. MAJOR CHANGES FROM LAST YEAR'S REPORT:

A. None

II. <u>RATIONALE:</u>

A. None

III. FINANCIAL IMPACT:

A. None

IV. <u>DATES</u>:

Rules of Thumb: Thursday & Friday of Week 33 or 34

State Race: February 16-17, 2023 – Site Host: Summit High School

V. <u>SCHOOLS (16)</u>:

Aspen	Eagle Valley	Platte Canyon
Battle Mountain	Evergreen	Poudre SD
Clear Creek	Lake County	Ridge View Academy
Colorado Rocky Mtn.	Middle Park	Steamboat Springs
Durango	Nederland	Summit
		Vail Mountain

VI. <u>STATE QUALIFYING</u>:

QUALIFYING REQUIREMENTS ALPINE

To qualify for state championships for Alpine in a specific discipline (GS or Slalom), a skier needs to be <u>eligible</u> and <u>qualified</u> in that specific discipline.

Eligible means that a skier must race in at least 2 out of the 3 races in that discipline.

<u>Qualified</u> means that in at least one race from that discipline the racer must finish in the top 1/4 of the starting field (cumulative times from both runs if there are two). A skier may qualify in one or both disciplines. If the skier qualified in only one discipline, then the skier can only compete in that discipline at the state ski meet.

Bye to State skiers: Each school is guaranteed a minimum of three skiers in each discipline. If the student-athlete does not meet the above qualifying requirement. All skiers given a "bye to state" will be seeded after skiers who have met the qualifying requirements. All "bye to state" skiers must be <u>eligible</u>.

CR 23

Skiing Committee Report March 29, 2022 Page 2

QUALIFYING REQUIREMENTS NORDIC

To qualify for state championships for Nordic in a specific discipline (Classic or Freestyle), a skier needs to be <u>eligible</u> and <u>qualified</u> in that specific discipline.

<u>Eligible</u> means that a skier must race in and finish at least 2 races in that discipline. These races may be an individual race or a relay in which the skier competes in that discipline.

Qualified means that in at least one state qualifier race from that discipline the racer must finish in the top 45% of the finishing field. Before the season begins, coaches will agree on which races count as state qualifiers and which do not. A skier may qualify in one or both disciplines. If the skier qualified in only one discipline, then the skier can only compete in that discipline at the state ski meet.

Bye to State skiers: Each school is guaranteed a minimum of three skiers in each discipline. If a team does not have three student-athletes who meet the above qualifying requirement, the school may enter as many eligible skiers as necessary to get to three competitors in a discipline. All skiers given a "bye to state" will be seeded after skiers who have met the qualifying requirements. All "bye to state" skiers must be eligible.

VII. INFORMATIONAL ITEMS:

- A. The State Ski Championships will have a Championship Committee made up of the nordic and alpine race directors, the host school's athletic director, and the CHSAA representative, who will have authority over the championships with regards to scheduling and venue changes.
- B. Alpine coaches that submit late or incorrect race entries during the regular season and post season will be responsible for a fine (1st \$20, 2nd \$40, 3rd \$60). This fine must be paid prior to participating at the State Championships.
- C. CHSAA allows the use of single pole GS gates as this aligns with USSA and FIS rules.
- D. In Alpine, DQ's will be listed after both genders have completed their 1st run of the day. Once posted, coaches will have 15 minutes to protest.
- E. Helmets designed and manufactured for the particular discipline of ski racing being contested are required for all competitors and forerunners in all events and official training. Telemark skiers who are racing must comply with the hard sided helmet rule.
- F. Bibs are the responsibility of the participant. If an individual shows up to a race without their bib, they will not be able to participate. If the bib is completely lost, it's up to the school to obtain a permanent replacement for this individual.
- G. If you do not start in the first run (DNS), you do not get a second run. During regular season only, if you were a DQ or DNF, you will be allowed a second run. If you were ejected based on unsportsmanlike behavior during the first run, you will not be allowed a second run, and based on CHSAA Ejection Policies, you will not be allowed to ski at the next race.

Skiing Committee Report March 29, 2022 Page 2

- H. Alpine races must be set to regulation specifications and courses set separately for each gender for regular season and state championships.
- I. The CHSAA Fall League Meeting will be the first Friday in October at Summit High School. This will be used to finalize the regular season schedule and obtain the mandatory rules review.

VII. ALPINE EXCEPTIONS TO USSA RULES

Alpine will use USSA Rules exclusively except for the exceptions listed below.

- A. Race bibs shall be issued by the school and shall be the proper color and number sequence. Each racer must have an assigned number and no duplication of numbers will be allowed (i.e. a girl cannot have the same number of a boy).
- **B.** Ski Length CHSAA does not have a rule about ski length, radius or style (i.e. twin tips, or telemark skis).
- **C.** CHSAA athletes shall be held to a higher standard for disqualification on swearing, tobacco use, inappropriate behavior, drugs, alcohol, etc. The venue where these standards apply shall include (but not limited to) the race arena, lifts, lodges, and parking lots.
- D. Hiking is only allowed in Slalom events (regular season & state). You can replace a ski and hike to the missed gate as long as the racer is not passed by another skier, or interferes with another racer. Hiking is never allowed for Giant Slalom due to safety concerns.

COMMITTEE MEMBERS:

Luke DeWolfe, Steamboat, Chair, Ryan Knorr, Durango; Gentry Nixon, Battle Mountain; Travis Avery, Summit; Carey Christiansen, Poudre; Paul Steiner, Eagle Valley; Advisory Members: Bob Feroldi, Platte Canyon (Alpine); Karl Remsen, Lake County (Nordic).

CHSAA LEGISLATIVE COUNCIL COMMITTEE REPORT April 21, 2022

SOCCER

Dan Knab, Resurrection Christian Chair

CR 24 Report No.

I. MAJOR CHANGES FROM LAST YEAR'S REPORT:

- A. Mercy Rule will no longer include removing players from the field when a certain goal differential is achieved. Currently the clock runs when a 7-goal differential is achieved, a player is removed from the field when an 8-goal differential is achieved, and a second player is removed when a 9-goal differential is achieved. If a 10-goal differential is achieved and one half of play is complete, the game will end at that time. Beginning in Fall 2022, the clock will run when a 7-goal differential is achieved, and if a 10-goal differential is achieved and one half of play is complete, the game will end at that time. Players will no longer be removed from the field on the 8 and 9 goal differentials.
- B. Game Minimum added to all classifications. Currently only 2A has a game minimum of 12 games (10 against NFHS Opponents) to be eligible for the postseason. A reasonable attempt to play all games must be made. Beginning in Fall 2022, all schools in the 2A-5A classifications will have a game minimum of 12 games (10 against NFHS Opponents) to be eligible for the postseason. A reasonable attempt to play all games must be made.
- C. Beginning Fall 2022 the addition of two non-rostered personnel added to the Gatelist for a total of 25 players in uniform and 7 essential personnel (coach, manager, trainer, videographer, etc.). Currently teams are allowed 25 players in uniform and 5 essential personnel (coach, manager, trainer, videographer, etc.).
- D. Beginning Fall 2022, the number of automatic qualifiers into the postseason adjusted to one (1) automatic qualifier for leagues with 3 or more teams within their classification (2A-5A). Currently, leagues with 3-6 teams have one (1) automatic qualifier advancing to the State Tournament bracket (3A-5A); leagues with 7 or more teams have two (2) automatic qualifiers advancing to the State Tournament bracket (3A-5A). No league (2A-5A) will have more than one (1) automatic qualifier into the postseason beginning Fall 2022.
- E. Beginning Fall 2022, seeding of the State Tournament Bracket will mirror the capture process in each classification (2A-5A) using the CHSAA Selection & Seeding Index. The CHSAA Board of Directors has implemented a 50/50 split between MaxPreps and RPI Rankings to capture all State Tournament Brackets. This same formula will be used to seed the bracket for consistency.

II. <u>RATIONALE</u>:

A. Committee felt strongly that removing players from the field changed the flow of the game for both teams, did not allow the team ahead to make substitutions allowing athletes that may not normally play in a varsity situation to play, and added to a potentially embarrassing situation for

the team behind. Coaches Association will work on professional development with their coaches for mercy rule game situations to ensure that teams are not running the score up and are using the situation as an opportunity to play more student athletes.

- B. Committee felt the potential existed for schools to strategically play fewer games to manipulate the CHSAA Selection & Seeding Index, whether through their original schedule or by not rescheduling postponed games. Having the minimum set at 12 gives some flexibility to schools while still allowing for enough games to get an accurate MaxPreps/RPI ranking. CHSAA Assistant Commissioner will have the ability to waive the game minimum in circumstances where a reasonable attempt was made to play 12 games.
- C. Will give added flexibility to schools to get an essential member of their program into the game on the Gatelist.
- D. Having a bracket that includes representation from across the state is important. Allowing every League Champion to have an automatic qualifier accomplishes this. One auto qualifier from each league more aligns with all other CHSAA sports for added consistency.
- E. Avoids confusion for schools that see one ranking throughout the season and then a completely different ranking when the bracket is released. If the Board of Directors and the committee they put together believes that the CHSAA Selection & Seeding Index most accurately ranks the top teams in Colorado, it would only make sense to use it to seed the bracket as well.

III. FINANCIAL IMPACT:

- A. None
- B. For most schools that currently play at least 12 games there will be none. If you were a school in the past that played fewer than 12 games, there will be additional cost around playing more games.
- C. None
- D. None
- E. None

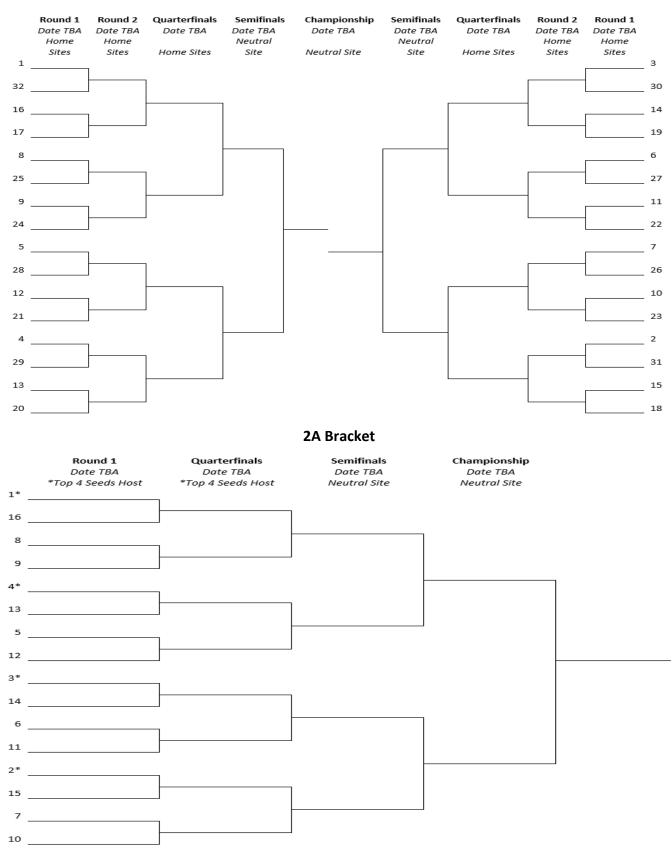
Soccer Committee Report

December 7, 2021

Page 3

IV. STATE TOURNAMENT:

3A-5A Bracket



Home Sites

In all classifications the higher seeded team will be the home team throughout the playoff bracket, and in 3A-5A will host the 1st, 2nd, and Quarterfinal Round matches. In the 2A classification, the top 4 seeded teams will host 1st and Quarterfinal Round matches on Friday/Saturday opening weekend. The higher seed in all classifications will be designated as the home team in semifinal and final matches.

It is required by the CHSAA that 3A-5A Quarterfinal post-season host sites follow all CHSAA playoff requirements including, but not limited to charging admission and all other amenities of a championship game, including bleacher seating, lighted venue and a secure playing field for players, coaches and officials.

The host school is responsible for MATCH OFFICIALS in all 1st Round matches (exception is 2A, where CHSAA will assign officials for the entire tournament). The CHSAA is responsible for the assignment of MATCH OFFICIALS in the 2nd Round of the state tournament to the finals in 3A-5A. All boys & girls post-season matches are to be played as per the specific bracket dates in each classification. Host schools are responsible for the payment of officials through the quarterfinals matches in each classification.

It is the responsibility of each league representative to correctly list the Automatic Qualifier from their respective league in applicable classifications and verify that they appear on the tournament bracket.

Schools hosting contests which are on the state championship bracket may pay a fee to the CHSAA in lieu of charging admission (except for 2A 1st/QF Round and 3A-5A Quarterfinals). This fee will be set by the CHSAA and will be based on an average of the 20% of the gross sent to the CHSAA in previous playoffs. When paying this fee, hosting schools are still responsible for any travel guarantee due to the opponent, officials' payments and other costs associated with hosting these contests. Pre-approval from CHSAA is required for implementation.

Post Season Dates – Times

CHSAA will establish match dates. It is the desire of the CHSAA that schools **mutually establish** match times that best accommodate the interests of each school and community. Schools must consider the conditions in which the match will be played and make the best decision to accommodate the schools involved. <u>NOTE</u>: All **mutually established** match times are subject to final approval by the CHSAA office as needed. When <u>mutual</u> agreement for the match time cannot be reached, the following statements will apply:

- a. When post-season matches are to be played on a Saturday, 1:00 or 3:00 p.m. is the preferred scheduled times.
- b. When post-season matches are to be played on a weekday, 3:00 p.m. (Boys) / 4:00 p.m. (Girls) is the preferred time for non-lighted fields. The preferred time is 6:00 p.m. for lighted fields.

- c. The Commissioner shall have the sole province to designate match times and sites, including when a school district is hosting more than one match. Conflicts, which could have a venue, academic or financial impact on the match, will be considered.
- d. All schools, both home and visitor, will be provided the opportunity to supply input in the match time scheduling process.
- e. The CHSAA post-season calendar will be adhered to when match conditions permit. When available, host schools shall attempt locate an artificial turf site that will be as an alternative to stay on schedule.

V. QUALIFYING FORMAT AND ASSIGNMENT BY CLASS:

The seeding committee will be made up of one (1) administrator from each league in each classification. The administrator shall be selected by the league president and nominated to the CHSAA office for approval.

Each league/region is responsible for creating a plan to determine the league's/region's automatic qualifier(s). The plan for each league/region is due to CHSAA at the start of the season.

In addition to league automatic qualifier, the CHSAA Selection & Seeding Index (50/50 Split MaxPreps & RPI Rankings) will be utilized to capture at-large qualifiers to the State Tournament bracket. League automatic qualifiers not ranked in the top 32 teams by the CHSAA Selection & Seeding Index in 3A-5A and the top 16 in 2A, will replace the lowest ranked non-automatic qualifiers in the top 32 (3A-5A) and top 16 (2A) in , the CHSAA Selection & Seeding Index. The CHSAA Selection & Seeding Index will seed teams 1-32 in 3A-5A and 1-16 in 2A. There will be no movement 1-16 for 3A-5A and 1-4 for 2A on the bracket based on the CHSAA Selection & Seeding Index. The placement of 3A-5A teams listed 17-32 and 2A teams listed 5-16 may be moved on the bracket due to geography and first round league opponents. The Seeding Committee will avoid league matchups in the 1st Round ONLY.

2A Playoff Qualifying Procedures – Each league will receive automatic qualifiers based on the number of teams listed in the league within their classification (i.e. multi-class leagues). Leagues with three (3) or more teams will have one (1) automatic qualifier advancing to the State Tournament bracket. Each league must start and finish the season with at least three (3) playoff eligible teams within their classification to have an automatic qualifier. League automatic qualifiers not ranked in the top 16 will replace the lowest ranked non-automatic qualifiers in the top 16 in CHSAA Selection & Seeding Index. The CHSAA Selection & Seeding Index will seed teams 1-16. There will be no movement for teams seeded 1-4 on the bracket. The placement of teams listed 5-16 may be moved on the bracket due to geography and first round league opponents. The Seeding Committee will avoid league matchups in the 1st Round ONLY.

3A-5A Playoff Qualifying Procedures – Each league will receive automatic qualifiers based on the number of teams listed in the league within their classification (i.e. multi-class leagues). Leagues with three (3) or more teams will have one (1) automatic qualifier advancing to the State Tournament bracket. Each league must start and finish the season with at least three (3) playoff

eligible teams within their classification to have an automatic qualifier. League automatic qualifiers not ranked in the top 32 will replace the lowest ranked non-automatic qualifiers in the top 32 in CHSAA Selection & Seeding Index. The CHSAA Selection & Seeding Index will seed teams 1-32. There will be no movement for teams seeded 1-16 on the bracket. The placement of teams listed 17-32 may be moved on the bracket due to geography and first round league opponents. The Seeding Committee will avoid league matchups in the 1st Round ONLY.

Multi-Class Leagues/Regions – Teams that are playing in multi-class leagues (2A-5A) will have the opportunity to qualify for the State Tournament bracket through the final CHSAA Selection & Seeding Index if there are not at least 3 teams from that league represented in the classification.

What happens if two teams are tied in the final CHSAA Selection & Seeding Index standings?

We have created a tiebreaker for this unlikely scenario. It is as follows:

- 1. Head-to-Head result between the two teams
- 2. Highest ranked team in the MaxPreps Rankings
- 3. Highest ranked team in the RPI Rankings
- 4. Coin flip

Postseason Eligibility

Schools in the 2A-5A classifications will have a game minimum of 12 games (10 against NFHS Opponents) to be eligible for the postseason. A reasonable attempt to play all games must be made.

VI. SOCCER POLICIES:

Mercy rule

- A. During the pre-game meeting with the referees and the head coaches from both teams, the following material will be defined regarding the mandatory Mercy Rule.
 - 1. The head referee will facilitate the meeting of the coaches and will inform both teams that the game will be played under the mandatory Mercy Rule.
- B. Once a 7-goal differential between two teams is achieved, the referee will inform both coaches that the Mercy Rule had been invoked and the referee and/or timekeeper will let the official clock run during penalty kicks, after goals, and during referee disciplinary actions.
- C. Game termination once a 10-goal differential is reached, and the first half of play has been completed; the referee will end the game during regular and post-season play.

Tied Games – Overtime Procedures for Regular Season

If the match is tied at the end of the regulation time, (2) 10-minute sudden victory (Golden Goal) overtime periods will be played. Shootouts or penalty kicks may not be used to determine winners in regular season games. If the tie is not broken after the (2) 10-minute sudden victory (Golden Goal) overtime periods, the game will be recorded as a tie. Contests that are part of a CHSAA sanctioned tournament may use a shootout to advance a team in the bracket. The official game result, as it relates to record/standings, will still be entered as a tie in MaxPreps.

Soccer Committee Report December 7, 2021

Page 7

Suspended Games – During the regular season, if one half of play has been completed, the contest will be declared official. If one half of play has not been completed, it will be restarted from the point of interruption.

NO Overtime for JV/Sub-Varsity: If tied at the end of regulation, the game will end in a tie.

<u>Maximum Student Participation</u> - A student may not participate in more than <u>36</u> halves (across all levels) exclusive of regional and state tournaments. Example: A player who played 18 JV halves and 20 Varsity halves would've violated this rule.

<u>Maximum Team Contests</u> - No member school shall permit its soccer team to participate in more than <u>15 regular season soccer games</u>. Further, no member school shall permit its soccer team as a representative of the school to play after the state championship tournament has been played.

If some member schools elect to play junior varsity schedules ONLY, they will not be included in the CHSAA state post season tournaments.

Boys 5A Soccer Leagues 2022 59 schools – Enrollment: 1479-up

Front Range South (8)

1 qualifier Boulder Broomfield Fairview Horizon Legacy Monarch Mountain Range

Northglenn

Centennial (7)

1 qualifier

Eaglecrest

Grandview

Overland

Arapahoe

Smoky Hill

Denver (8)

Cherry Creek

Cherokee Trail

Continental (10)

<u>Jeffco (8)</u>

1 qualifier Mountain Vista Chaparral Rock Canyon Castle View Legend ThunderRidge Douglas County Regis Jesuit Highlands Ranch Heritage

<u>CSML (6)</u>

1 qualifier Doherty Fountain-Fort Carson Liberty Pine Creek Rampart Vista Ridge 1 qualifier Lakewood Ralston Valley Chatfield Arvada West Columbine Bear Creek Pomona^A Valor Christian ^A

Northern CO (2)

Greeley Central Greeley West

Colorado (3)

1 qualifier Aurora Central Adams City Gateway

Front Range North (7) 1 qualifier 1 qualifier **Denver East** Brighton **Denver South** Fort Collins Far Northeast Fossil Ridge Westminster Loveland Rangeview Poudre Hinkley Vista PEAK^ **Prairie View** Westminster **Rocky Mountain**

^ requested up

Boys 4A Soccer Leagues 2022-2024 68 Schools – Enrollment: 801-1478

CSML South (5)	Longs Peak (9)
1 qualifier	1 qualifier
Widefield	Frederick
Mesa Ridge	Fort Morgan
Coronado	Mountain View
Canon City	Niwot
Palmer #	Northridge
	Riverdale Ridge
<u>CSML North (4)</u>	Thompson Valley
1 qualifier	Skyline
Mitchell	Severance
Sand Creek	
Falcon The Classical Academy	<u>Jeffco (9)</u>
^	1 qualifier
	Standley Lake
<u>Pikes Peak (6)</u>	Golden
1 qualifier	Wheat Ridge
Air Academy	Littleton
Cheyenne Mountain	Evergreen
Discovery Canyon	Green Mountain
Lewis-Palmer	D'Evelyn ^
Palmer Ridge	Conifer

Denver (7) 1 qualifier George Washington Denver North Thomas Jefferson John F. Kennedy Abraham Lincoln Regis Groff (KIPP NE/Strive-Rise) Northfield

Northern CO (6)

1 qualifier Centaurus Longmont Windsor Holy Family^ Silver Creek Mead

South Central (5)

1 qualifier Pueblo West Pueblo Centennial Pueblo East Pueblo South Pueblo County

Western Slope (6)

1 qualifier Battle Mountain Eagle Valley **Glenwood Springs** Palisade Steamboat Springs Summit

Continental (1)

Ponderosa

Lutheran ^

Centennial (1)

Mullen

Dakota Ridge

Front Range North (1)

Erie

^ requested up # placed down

Southwestern (5) 1 qualifier

Durango Grand Junction Central – GJ # Montrose Fruita Monument #

Colorado (3)

1 qualifier Skyview Thornton # Alameda ^

Boys 3A Soccer Leagues 2022-2024 57 Schools – Enrollment: 352-800

<u>Tri-Peaks (6)</u>	<u>Confluence (7)</u>	<u>Frontier (9)</u>	<u>Metro (9)</u>
1 qualifier	1 qualifier	1 qualifier	1 qualifier
Atlas Prep	DSST Green Valley Ranch	DSST Montview	Peak to Peak
James Irwin Charter	DSST Conservatory Green	Pinnacle Charter	Kent Denver
Lamar	Strive Prep Smart	KIPP Denver Collegiate	Jefferson Academy
Manitou Springs	DSST Byers	Arrupe Jesuit	Prospect Ridge
Salida	DSST College View	Bruce Randolph	Colorado Academy
Woodland Park	Aurora West College Prep	Middle Park	Stargate School
	STEM Highlands Ranch	Arvada	Faith Christian ^
<u>Western Slope (8)</u>		Fort Lupton	Eagle Ridge Academy
1 qualifier	Patriot (8)	Englewood	The Academy
Aspen	1 qualifier		
Basalt	Valley	Longs Peak ()	<u>Southwest (4)</u>
Coal Ridge	Sterling	Roosevelt #	1 qualifier
Delta	Frontier Academy		Montezuma-Cortez
Gunnison	Liberty Common	CSML North (2)	Alamosa
Moffat County	Weld Central	Sierra #	Pagosa Springs
Rifle	Berthoud	Elizabeth	Bayfield
Roaring Fork	Timnath		
	Wellington	CSML South (1)	South Central (1)
<u>Denver (1)</u>		Harrison #	Pueblo Central

<u>Denver (1)</u>

Denver West

^ requested up # placed down

Boys 2A Soccer Leagues 2022-2024 41 Schools - Enrollment: 1-351

Black Forest (8)

Ellicott

Mile High West (9)

Mile High East (9)

1 qualifier 1 qualifier **Dolores Huerta** Dawson Fountain Valley Thomas MacLaren CO Springs School The Vanguard **Colo Springs Christian** St. Mary's

Frontier (4)

1 qualifier Lake County Jefferson # Bennett # Sheridan

Patriot (1)

Estes Park

Union Colony Loveland Classical **Campion Academy** Nederland Heritage Christian Front Range Baptist Twin Peaks Charter Windsor Charter

Intermountain (5)

Caprock Academy

CO Rocky Mtn. School

1 qualifier

Ridgway

Telluride

Crested Butte

1 qualifier Beth Eden Baptist Mile High Academy Rocky Mountain Lutheran **Denver Academy Denver Christian** Front Range Christian Vanguard Classical SkyView Academy Bishop Machebeuf Denver Jewish Day (JV)*

Confluence (3)

1 qualifier Lotus School Addenbrooke Classical William Smith #

Western Slope (1)

Vail Mountain

placed down *Does not qualify for postseason

Metro (1)

Manual

Girls 5A Soccer Leagues 2023 57 Schools – Enrollment: 1479-up

Front Range South (8)

<u>Centennial (7)</u>

Continental (10)

<u>Jeffco (8)</u>

1 qualifier

Lakewood

Chatfield

Ralston Valley

Arvada West

1 qualifier 1 qualifier Cherry Creek Boulder Broomfield Cherokee Trail Fairview Eaglecrest Horizon Grandview Overland Legacy Monarch Arapahoe **Mountain Range** Smoky Hill Northglenn Denver (7) Front Range North (7) 1 qualifier 1 qualifier Denver East Brighton Denver South Fort Collins Far Northeast

1 qualifier Mountain Vista Chaparral Rock Canyon Castle View Legend ThunderRidge Douglas County Highlands Ranch Heritage

Regis Jesuit[^]

Southwestern (1)

Fruita Monument

Colorado (2)

Adams City

Aurora Central

Columbine ge Bear Creek nty Pomona^ anch Valor Christian^

<u>CSML (6)</u>

1 qualifier Doherty Fountain-Fort Carson Liberty Pine Creek Rampart Vista Ridge

Northern CO (1)

Greeley West

Hinkley

Rangeview

Vista PEAK[^]

Westminster

^ requested up

Fossil Ridge

Prairie View

Rocky Mountain

Loveland

Poudre

Girls 4A Soccer Leagues 2023 64 Schools – Enrollment: 801-1478

- Longs Peak (9)
- 1 qualifier Frederick Roosevelt Mountain View Niwot Northridge Thompson Valley Riverdale Ridge Severance Skyline
- Pikes Peak (6)
- 1 qualifier Air Academy Cheyenne Mountain Palmer Ridge Discovery Canyon Lewis-Palmer Lutheran^

CSML North (3)

1 qualifier TCA ^ Falcon Sand Creek

requested up# placed down

CSML South (5)

1 qualifier

Widefield

Palmer #

Mesa Ridge

Canon City

Coronado

Denver (5)

1 qualifier George Washington Denver North Thomas Jefferson John F. Kennedy Northfield

Western Slope (6)

1 qualifier Battle Mountain Eagle Valley Glenwood Springs Palisade Steamboat Springs Summit

Southwestern (4)

1 qualifier Durango Grand Junction Central (GJ) # Montrose

<u>Jeffco (9)</u>

- 1 qualifier Standley Lake Golden Wheat Ridge Littleton Evergreen Green Mountain D'Evelyn ^
 - Dakota Ridge Conifer

Colorado (3)

1 qualifier Thornton # Skyview Gateway #

Northern CO (6)

1 qualifier Mead Centaurus Holy Family^ Windsor Silver Creek Greeley Central #

South Central (5)

1 qualifier Pueblo West Pueblo Centennial Pueblo East Pueblo South Pueblo County

Continental (1)

Ponderosa

Centennial (1)

Mullen

Front Range North (1)

Erie

Girls 3A Soccer Leagues 2023 63 Schools – Enrollment: 352-800

Metro (10)

1 qualifier Peak to Peak St. Mary's Academy Kent Denver Jefferson Academy Prospect Ridge Colorado Academy Stargate School Faith Christian ^ Eagle Ridge Academy The Academy

Longs Peak (1)

Fort Morgan #

CSML South (1)

Harrison #

CSML North (3)

1 qualifier Mitchell # Sierra # Elizabeth

Frontier (9)

1 qualifier DSST Montview **Pinnacle Charter KIPP** Denver Collegiate Arrupe Jesuit Middle Park Bennett Arvada Englewood Fort Lupton

Patriot (9)

- 1 qualifier Valley Sterling Frontier Academy Liberty Common **Resurrection Christian^** Timnath Wellington Weld Central
- Berthoud

Western Slope (8)

1 qualifier

Coal Ridge

Moffat County

Roaring Fork

Aspen

Basalt

Delta

Rifle

Confluence (7)

1 qualifier DSST Green Valley Ranch DSST Conservatory Green Strive Prep Smart **DSST Byers DSST College View** Aurora West College Prep STEM Highlands Ranch

Southwest (4)

1 qualifier Bayfield Montezuma-Cortez Alamosa Pagosa Springs

Denver (3)

1 qualifier Abraham Lincoln # Regis Groff (KIPP NE/Strive-Rise) # **Denver West**

Colorado (1) Alameda

^ requested up # placed down

Longmont #

Pueblo Central

Vail Mountain ^ Tri-Peaks (5)

- 1 qualifier Manitou Springs Salida Atlas Prep James Irwin Charter Woodland Park
- Northern CO (1)

South Central (1)

Girls 2A Soccer Leagues 2023 53 Schools – Enrollment: 1-351

Black Forest (6)

1 qualifier Rye Fountain Valley Thomas MacLaren Dolores Huerta Prep Colorado Springs School Evangelical Christian

Grand Valley

Mile High West (10)

1 qualifier Dawson Clear Creek Loveland Classical Campion Academy Nederland Twin Peaks Charter Union Colony Front Range Baptist Windsor Charter Gilpin County 1 qualifier CO Rocky Mountain Vail Christian Rangely Grand Valley

Intermountain North (4)

Mile High East (10)

1 qualifier

Mile High Academy Front Range Christian Denver Jewish Day Flatirons Academy Belleview Christian Rocky Mtn Lutheran Denver Christian Vanguard Classical Bishop Machebeuf SkyView Academy 1 qualifier Ignacio Telluride Crested Butte Del Norte Ridgway

Intermountain South (5)

Frontier (4)

1 qualifier Lake County Sheridan Bruce Randolph # Jefferson #

<u> Metro (1)</u>

Manual

Patriot (1)

Estes Park

Tri-Peaks (9)

1 qualifier Trinidad Lamar # Ellicott Banning Lewis Prep Buena Vista The Vanguard CO Springs Christian Florence St. Mary's

Confluence (3)

1 qualifier Addenbrooke Classical William Smith # Lotus School

placed down

- A. Officials Report Jason Hampton (HSSO). Just under 300 registered officials for the beginning of the 2021-2022 school year. HSSO had 30 newly registered officials and of the 30 new officials, most had high level of college/club experience. Majority of HS games throughout all classifications were covered by enough officials. Officials liked the new game report form.
- B. A better distribution of games throughout the week is something that is requested from Jason Hampton and HSSO officials. There was talk among committee members about if it was possible to schedule games by conferences and what days they play during the week.
- C. Coaches Association Report Sean Stedeford (CHSCA President from Colorado Academy) discussed the new All-State process. Overall, a success with over 300 nominations received. Membership is over 160. CHSCA Soccer coaches were not in favor of removing the Coach Poll as part of the Seeding Process. CHSCA would like to see further discussion on yellow card accumulation and concerns over season length for girls in the spring.

VIII. <u>COMMITTEE MEMBERS:</u>

Dan Knab, (Resurrection Christian), Chair; **Kelly Presser** (Rocky Mountain Lutheran); **Larry Harding** (Golden); **Kevin Ray** (Fountain Valley); **Mike Lovinguth** (Arrupe Jesuit); **Carol Sams** (Grand Junction); **Damian Brown** (Montbello); **Ty Gordon** (Frederick).

CHSAA LEGISLATIVE COUNCIL COMMITTEE REPORT January 4, 2022

SOFTBALL COMMITTEE

Chair: Stevel Longwell

CR <u>25</u> Report No.

I. MAJOR CHANGES FROM LAST YEAR'S REPORT:

- A. Minimum games for postseason eligibility (17 for 3A, 19 for 4A/5A)
- B. 4A/5A Single field two-day format option for hosting regional
- C. MaxPreps and RPI will be used for seeding.
- D. State warm-up area adjusted and team speakers/music adjusted to after previous game concludes and in/out.

II. <u>RATIONALE:</u>

- A. Minimum games allows for consistency in data points for seeding.
- B. Allows for home/district facilities to be used and avoid costs of facility rentals.
- C. Elimination of Coaches Poll for seeding.
- D. Keeping the "batter's eye" area behind center field clear, this provides for ease of warm-ups in the right and left field areas behind the temporary fencing and eliminates potential safety issues with warm-ups in areas with close proximity to spectators.

III. FINANCIAL IMPACT:

- A. None.
- B. Financial savings if allowed to host at school site instead of facility rentals.
- C. None.
- D. None.

IV. INFORMATIONAL ITEMS:

- A. Move away from Final Four plaques to Regional Champion plaques
- В.
- C.

V. QUALIFYING FORMAT AND LEAGUE ASSIGNMENT BY CLASS

A. Class 3A (1-630)				
Denver Metro (6)	Tri Peaks (9)	Patriot (12)	Lower Platte (5)	Frontier (9)
Denver West	Alamosa	Brush	Burlington	Middle Park
Faith Christian	Dolores Huerta	Eaton	Holyoke	Centaurus
Manual	Florence	Lyons	Limon	Sheridan
Peak to Peak	James Irwin	Platte Valley	Wray	Englewood
Strive Prep-Smart	La Junta	Resurrection Chr.	Yuma	Fort Lupton
The Academy	Lamar	Sterling		Platte Canyon
	Rocky Ford	Strasburg	CSML North (4)	Arrupe Jesuit
Western Slope (7)	Wiley	University	Classical Academy	Jefferson
Aspen	Woodland Park	Valley	Mitchell	Arvada
Basalt		Weld Central	Sand Creek	
Cedaredge	Colorado (3)	Wellington	Sierra	Denver Public (4)
Delta	Aurora Central	Timnath		Hinkley
Gunnison	Adams City		CSML South (1)	Thomas Jefferson
Meeker	Gateway		Harrison	John F. Kennedy
Montezuma-Cortez				Abraham Lincoln

<u>Regional Qualification</u>: Thirty-two (32) teams advance to the regional bracket through league play and RPI/MaxPreps. All league champions are automatic qualifiers. In order to qualify as a league, the league must have a minimum of five teams.

Schools in a multiple-class league may earn an automatic qualifier for their classification only if they win the league outright. This will mean that if a 3A or 5A school wins the multi-class league title, any 4A school in that league can only qualify for the 4A regionals through RPI/MaxPreps.

The top 32 teams in the classification based on the final RPI/MaxPreps rankings will qualify for the postseason bracket. Each conference champion will automatically be placed on the playoff bracket. Conference champions are determined by the conference Bylaws or policies. If a conference champion is not ranked in the top 32 based on the final RPI/MaxPreps ranking, they will replace the lowest-ranked team that is not a conference champion in the top 32.

<u>Regional Seeding</u>: The regionals will be seeded by a committee of administrators appointed by the CHSAA assistant commissioner responsible for softball and will utilize the following process:

All qualifying teams will be ranked using RPI and MaxPreps, with each holding equal value. The eight teams that rank highest by seeding criteria will host the regional tournaments. The remaining teams will be placed on the bracket, using the same system as above, avoiding first round league match-up. The committee may elect to move the bottom eight teams for geographical purposes.

<u>3A State Qualification</u>: The regional teams shall play a single elimination regional tournament to determine the state qualifiers.

A. Class 4A Leagues (6	31-1439)		
Colorado (3)	Lange Beak (0)	CC Matra Ca. (E)	CENAL
	Longs Peak (9)	CS Metro So. (5)	<u>CSML</u>
Boulder	Frederick	Canon City	Pine Creek
Thornton	Mountain View	Coronado	
Skyview	Niwot	Mesa Ridge	South Central (6)
	Northridge	Palmer	Pueblo Centennial
Centennial (1)	Riverdale Ridge	Widefield	Pueblo Central
Mullen	Roosevelt		Pueblo County
	Severance	CS Metro No. (2)	Pueblo East
Patriot (1)	Skyline	Elizabeth	Pueblo South
Berthoud	Thompson Valley	Falcon	Pueblo West
Jefferson Co. (9)	NCAA (7)	Denver Prep (6)	Pikes Peak (6)
Alameda	Greeley Central	Far Northeast	Air Academy
Conifer	Greeley West	Denver North	Cheyenne Mountain
D'Evelyn	Holy Family	G. Washington	Discovery Canyon
Evergreen	Longmont	Northfield	Lewis-Palmer
Golden	Mead	Vista Peak	Palmer Ridge
Green Mountain	Silver Creek	Westminster	Lutheran
Pomona	Windsor		
Standley Lake		Western Slope (3)	Southwestern (3)
Wheat Ridge	Front Range (1)	Eagle Valley	Durango
	Fairview	Palisade	Montrose
		Rifle	Grand Junction

<u>Regional Qualification</u>: Thirty-two (32) teams advance to the regional bracket through league play and RPI/MaxPreps. All league champions are automatic qualifiers. In order to qualify as a league, the league must have a minimum of five teams.

Schools in a multiple-class league may earn an automatic qualifier for their classification only if they win the league outright. This will mean that if a 3A or 5A school wins the multi-class league title, any 4A school in that league can only qualify for the 4A regionals through RPI.

The top 32 teams in the classification based on the final RPI/MaxPreps rankings will qualify for the postseason bracket. Each conference champion will automatically be placed on the playoff bracket. Conference champions are determined by the conference Bylaws or policies. If a conference champion is not ranked in the top 32 based on the final RPI/MaxPreps ranking, they will replace the lowest-ranked team that is not a conference champion in the top 32.

<u>Regional Seeding</u>: The regionals will be seeded by a committee of administrators appointed by the CHSAA assistant commissioner responsible for softball and will utilize the following process:

All qualifying teams will be ranked using RPI and MaxPreps, with each holding equal value. The eight teams that rank highest by seeding criteria will host the regional tournaments. The remaining teams will be placed on the bracket, using the same system as above, avoiding first-round league match-up. The committee may elect to move the bottom eight teams for geographical purposes.

<u>4A State Qualification</u>: The regional teams shall play a modified double-elimination regional tournament to determine the state qualifiers.

C. Class 5A Leagues (1440+)		
Centennial (7)	Continental (11)	Denver (3)
Arapahoe	Castle View	Denver East
Cherokee Trail	Chaparral	Rangeview
Cherry Creek	Douglas County	Denver South
Eaglecrest	Heritage	
Grandview	Highlands Ranch	CSML
Overland	Legend	Doherty
Smoky Hill	Mountain Vista	Ftn-Ft Carson
	Regis Jesuit	Liberty
Front Range (14)	Rock Canyon	Rampart
Brighton	ThunderRidge	Vista Ridge
Broomfield	Ponderosa	
Erie		Southwestern (2)
Fort Collins	Jefferson Co. (8)	Fruita Monument
Fossil Ridge	Arvada West	Central Gr. Jct.
Horizon	Bear Creek	
Legacy	Chatfield	
Loveland	Columbine	
Monarch	Dakota Ridge	
Mountain Range	Lakewood	
Poudre	Ralston Valley	
Rocky Mountain	Valor Christian	
Northglenn		
Prairie View		

<u>Regional Qualification</u>: Thirty-two (32) teams advance to the regional bracket through league play and RPI/MaxPreps. All league champions are automatic qualifiers. In order to qualify as a league, the league must have a minimum of five teams.

Schools in a multiple-class league may earn an automatic qualifier for their classification only if they win the league outright. This will mean that if a 3A or 5A school wins the multi-class league title, any 4A school in that league can only qualify for the 4A regionals through RPI.

The top 32 teams in the classification based on the final RPI/MaxPreps rankings will qualify for the postseason bracket. Each conference champion will automatically be placed on the playoff bracket. Conference champions are determined by the conference Bylaws or policies. If a conference champion is not ranked in the top 32 based on the final RPI/MaxPreps ranking, they will replace the lowest-ranked team that is not a conference champion in the top 32.

<u>Regional Seeding</u>: The regionals will be seeded by a committee of administrators appointed by the CHSAA assistant commissioner responsible for softball and will utilize the following process:

All qualifying teams will be ranked using RPI and MaxPreps, with each holding equal value. The eight teams that rank highest by seeding criteria will host the regional tournaments. The remaining teams will be placed on the bracket, using the same system as above, avoiding first-round league match-up. The committee may elect to move the bottom eight teams for geographical purposes.

<u>5A State Qualification</u>: The regional teams shall play a modified double-elimination regional tournament to determine the state qualifiers.

VI. <u>COMMITTEE MEMBERS</u>:

Steve Longwell, Eaton Kevin Bendjy, Denver North (2022) Dirk Pedersen, Limon (2022) Kristen Shirk, Legend (2022) Danielle Villegas, Pueblo County (2022) Bobby Matthews, Niwot (2023) Joe Generose, Standley Lake (2024) Denny Squibb, Fruita Monument (2024)

CHSAA LEGISLATIVE COUNCIL COMMITTEE REPORT December 16, 2021

SPIRIT

Chris Stine, Loveland High School

Chair

I. <u>MAJOR CHANG</u>ES

• Dance performance boundary specifications (50x50) will be changed to 52x54, and the accompanying out-of-bounds penalties will be eliminated beginning with the 2022 season

II. <u>RATIONALE</u>

• The adjustment of these performance boundaries will bring the CHSAA dance division into alignment with other local and national dance competitions. This change will also facilitate a safer performance environment by making the performance boundaries consistent across competitions.

III. FINANCIAL IMPACT

• No financial impact

IV. DATES

State Championship – December 8-10, 2022

State Championship – December 7-9, 2023

V. <u>COMPETITIVE DIVISIONS</u>

2A Cheer & Pom Division	All-Class Jazz Division
3A Cheer & Pom Division	4A COED Cheer Division
Game Day – Non-Tumble 2A/3A Division - 4A/5A Division	5A COED Cheer Division
4A Cheer & Pom Division	2A/3A Co-ed Division
5A Cheer & Pom Division	All-Class Hip-Hop

CR 26

VI. CLASSIFICATION OF SCHOOLS:

62 schools						
Banning Lewis [∨]	295	Grand Valley [∨]	351	Rocky Ford	212	
Byers	157	Hanover	61	Rocky Mountain Lutheran	57	
Calhan	153	Hi-Plains	29	Rye	216	
Centennial	60	Hoehne	117	Sanford	84	
Center	133	Holyoke	172	Sargent	104	
Cheyenne Wells	45	Justice	88	Sierra Grande	64	
Clear Creek	216	La Veta	69	Simla	90	
Co. Springs Christian	258	Las Animas	138	SkyView Academy [∨]	328	
Cripple Creek-Victor	87	Liberty (Joes)	15	South Baca	57	
Crowley County	120	Limon	128	South Park	126	
Denver Christian	172	Lotus School For Exc.	219	Springfield	60	
Dolores	163	Lyons	202	Stratton	48	
Dolores Huerta Prep	223	Manzanola	55	Swink	94	
Dove Creek	73	Meeker	197	Timnath [∨]	500	
Eads	49	Monte Vista	270	Trinidad	240	
Elbert	90	Peyton	235	Vail Christian	139	
Ellicott∨	306	Pikes Peak Christian	49	Wellington ^v	500	
Flagler	38	Plainview	16	West Grand	138	
Front Range Christian	135	Platte Canyon	240	Wiley	58	
Genoa-Hugo	50	Primero	41	Yuma	251	
Gilpin County	133	Rangely	125			

Class 2A (1-270)

V - Placed Down

Spirit Committee Report December 16, 2021 Page 3

CLASSIFICATION OF SCHOOLS (Continued):

Class 3A (271-630)							
52 schools							
Alamosa	598	Fort Lupton [∨]	682	Platte Valley	336		
Arvada∨	768	Gunnison	394	Prospect Ridge Academy	404		
Aspen	554	Highland	285	Resurrection Christian	303		
Aurora West College Prep	423	James Irwin	441	Salida	368		
Bayfield	372	Jefferson	420	Sheridan	348		
Bennett	360	Kennedy∨	926	St. Mary's^	258		
Bishop Machebeuf	333	La Junta	427	Stargate	425		
Brush	411	Lake County	293	STEM Highlands Ranch	585		
Buena Vista	299	Lamar	436	Sterling	464		
Centauri	301	Manitou Springs	474	Strasburg	309		
Coal Ridge	563	Manual	294	Strive Prep - SMART	484		
DSST: Byers	529	Middle Park	426	The Academy	465		
DSST: Conservatory Green	589	Moffat County	549	The Vanguard	271		
DSST: Green Valley Ranch	556	Montezuma-Cortez	623	University	601		
Englewood	554	North Fork	298	Valley	547		
Estes Park	350	Pagosa Springs	490	Windsor Charter	302		
Faith Christian	344	Pinnacle Charter	541	Woodland Park [∨]	685		
Florence	338						

Class 3A (271-630)

V - Placed Down ^ - Placed Up

VI. CLASSIFICATION OF SCHOOLS (Continued):

Class 4A (631-1340) 68 schools

Adams City ^v	1721	Grand Junction [∨]	1452	Pueblo County	1109
Alameda	692	Grand Junction Central ^V	1639	Pueblo East	986
Aurora Central∨	2007	Green Mountain	1124	Pueblo South	943
Battle Mountain	955	Harrison	1075	Regis Groff	1056
Berthoud	690	Holy Family	676	Rifle	773
Canon City	1012	Lewis-Palmer	1132	Riverdale Ridge	1185
Centaurus∨	1453	Littleton	1242	Roosevelt	1061
Cheyenne Mountain	1286	Longmont	1252	Sand Creek	1133
Conifer	873	Lutheran^	598	Severance	720
Coronado ^v	1385	Mead	1147	Sierra	848
Denver West	771	Mesa Ridge	1325	Skyline ^v	1465
D'Evelyn	631	Mitchell	1174	Skyview	939
Discovery Canyon	1158	Montbello	1100	Standley Lake	1318
Durango	1227	Montrose	1321	Steamboat Springs	839
Eagle Valley	944	Mountain View	1165	The Classical Acad. [^]	596
Elizabeth	655	Mullen	882	Thomas Jefferson	1235
Erie [∨]	1467	Niwot	1177	Thompson Valley	1085
Evergreen	1096	Northfield	990	Thornton [∨]	1608
Falcon	1240	Northridge	1157	Weld Central	695
Fort Morgan	938	Palisade	1087	Wheat Ridge	1179
Frederick	1181	Palmer Ridge	1218	Widefield	1255
Gateway∨	1479	Pueblo Centennial	994	Windsor∨	1377
Glenwood Springs	961	Pueblo Central	800		

Placed Down
 Placed Up

CLASSIFICATION OF SCHOOLS (Continued):

Class 5A (1341-Up) 63 schools

Air Academy	1398	Fossil Ridge	2118	Overland	2379
Arapahoe	2157	Fountain-Fort Carson	1829	Palmer	1622
Arvada West	1801	Fruita Monument	1796	Pine Creek	1631
Bear Creek	1514	George Washington [^]	1188	Pomona^	1317
Boulder	2153	Golden	1372	Ponderosa	1440
Brighton	1816	Grandview	2947	Poudre	1827
Broomfield	1559	Greeley Central	1532	Prairie View	1771
Castle View	2183	Greeley West	1666	Pueblo West	1394
Chaparral	2193	Heritage	1691	Ralston Valley	1843
Chatfield	1842	Highlands Ranch	1680	Rampart	1620
Cherokee Trail	2818	Hinkley	2079	Rangeview	2253
Cherry Creek	3806	Horizon	2059	Regis Jesuit - Girls	1456
Columbine	1745	Lakewood	2046	Rock Canyon	2310
Dakota Ridge	1447	Legacy	2445	Rocky Mountain	2024
Denver North^	1150	Legend	2215	Silver Creek^	1349
Denver South	1636	Liberty	1656	Smoky Hill	2160
Doherty	1992	Loveland	1595	ThunderRidge	2042
Douglas County	1808	Monarch	1664	Valor Christian [^]	1188
Eaglecrest	3063	Mountain Range	1889	Vista PEAK	1407
Fairview	2131	Mountain Vista	2381	Vista Ridge	1603
Fort Collins	1856	Northglenn	2064	Westminster	2406

Placed DownPlaced Up

VII. INFORMATIONAL ITEMS:

VIII. <u>COMMITTEE MEMBERS</u>:

Chris Stine, Chair, Loveland High School (1st term, 2024); Liz Heidrick, North Fork (2022); Geo Vaiana, Ralston Valley (2023); Gina Harris, Denver Christian (2023); Cassy Chavez, Pueblo West (2023); Lisa Carpenter, Salida (2023); Jim Porter, Coronado (2024); Christina Leone, Rock Canyon (2024)

SWIMMING AND DIVING

Scott Cohen, Smoky Hill High School

Chair

CR 27 Report No.

I. MAJOR CHANGES FROM LAST YEAR'S REPORT:

A. Beginning Winter 22-23, the Girls State Meet schedule will start on the Wednesday after Leagues and conclude on Saturday with two sessions of diving and one session of swimming prelims on Wednesday and one morning session and one afternoon session Thursday-Saturday. This will eliminate the need for a second week of State Swim and Dive and reduce the total number of days from five to four.

II. <u>RATIONALE:</u>

A. Each year one classification of Swim and Dive had to wait a week and a half after Leagues for their State Meet. Adjusting the schedule allows for fewer total days of the event and the ability to complete it all in one week.

III. FINANCIAL IMPACT:

A. None for member schools and reduced cost for the Association with one fewer day required during the event.

Swimming and Diving Committee Report March 1, 2022 Page 2

IV. DATES & SITES:

- A. Girls' State February 8-11, 2023 at VMAC (4A/5A Diving Wed., 4A Swim Prelims Wed., 5A Swim Prelims Thur., 4A Swim Finals Thur., 3A Swim Prelims Fri., 5A Swim Finals Fri., 3A Diving Sat., 3A Swim Finals Sat.)
- B. Boys' State Thursday, Friday and Saturday May 11-13, 2023 at VMAC (5A Th/Fri and 4A Fri/Sat)

V. <u>QUALIFYING FORMAT</u>:

- A. All state entries must be submitted online at <u>www.MaxPreps.com</u>. All state qualifiers must be listed including your alternates for relays (up to 8).
- B. Only individuals who meet minimum standards during the regular season will be permitted to participate.
- C. No qualifying times or standards will be accepted from competition held after a school's participation in its league championship meet.
- D. No qualifying times or standards will be accepted from competition held outside of Colorado.
- E. Splits from relays may <u>not</u> be used as qualifying times. <u>EXCEPTION</u>: The lead off swimmer in the 400 and 200 freestyle relays may qualify in the <u>100 freestyle and 50 freestyle</u> respectively provided automatic timing is used or two hand-held watches verify the performance. If automatic timing is used in the meet and is operative and valid in the race, hand-held times may not be substituted.
- F. Once entries are submitted online, an individual psych/entry list will be sent to Head Coaches, who will have 24 hours to review and make changes.

G. ENTER ONLY SWIMMERS WHO WILL BE COMPETING IN THAT EVENT

Note: Coaches - It is ultimately your responsibility to check and verify that a diver's state score and <u>DD</u> are listed and marked on your meet sheets.

In order to qualify under the 6-dive standard, the diver must meet the qualifying standard two times during the season.

In order to qualify under the 11-dive standard, the diver must meet the qualifying standard only once during the season.

Note: The diving DD (Degree of Difficulty) refers only to the OPTIONAL dives. (The sum of the 5 optional dives in a 6-dive meet or the sum of the 6 optional dives in an 11-dive meet.)

Note: The field will be cut to 24 divers after 5 rounds and to 20 divers after 8 rounds. **Note:** All divers competing in the state meet must have a dive list that satisfies the optional dives DD standard based on their classification on their diving score sheet at the state meet. Swimming and Diving Committee Report March 1, 2022

- Page 3
- H. Entry Limits Individual Swimming Events: A school may enter as many competitors per individual event as have qualified. However, a school may not advance more than four swimmers to the finals or consolation finals. If more than four swimmers from one school qualify for the finals or consolation finals, only the top four swimmers from that school may advance. In addition, if a school has four (4) swimmers advancing in an event, that school may NOT have any alternates designated for that event. If a school has three (3) swimmers advance in an event, that school may not have more than one alternate designated.
- I. Entry Limits Relays: A school may enter no more than one relay team per relay event. Schools qualify a relay team, not the four individuals (i.e., the four swimmers who established the qualifying time need not be the swimmers who compete). Relay entries must list a minimum of four names and a maximum of eight names. Only those listed are eligible to swim in the state meet. A swimmer is considered entered in a relay only if she competes in the event at the state meet.
- J. Entry Limits Diving: A school may enter as many divers in the diving event as have qualified. However, a school may not advance more than four divers beyond the first cut. If more than four divers from one school qualify beyond a cut, only the top four divers from that school may advance. In addition, if a school has four (4) divers advancing, that school may NOT have any alternates designated. If a school has three (3) divers advance, that school may not have more than one alternate designated.
- K. A competitor must have competed in a minimum of six meets during the current swim season for their school, INCLUDING THE LEAGUE/CONFERENCE VARSITY/A MEET, in order to compete at the state meet. Swimmers who meet this requirement do not necessarily have to swim in the League/Conference "Varsity/A" meet.
- L. A waiver form may be completed to allow student athletes the opportunity to participate in the State Meet when they have not met the minimum 6-Meet requirement.

VI. <u>NOTES</u>:

- A. State Championships are a top 20 finals.
 20 places will be scored at the State Meet.
 Individual: 24-21-20-19-18-17-16-15-14-13-11-9-8-7-6-5-4-3-2-1
 Relays: 48-42-40-38-36-34-32-30-28-26-22-18-16-14-12-10-8-6-4-2
- B. Swimmers who have restricted eligibility due to transferring cannot swim Exhibition heats while restricted.
- C. Cooperative Programs (CO-OPS) A co-op may be formed if two or more schools apply to CHSAA for a co-op and are approved. For results management, co-ops must use the "host school" team code in order to upload to Max Preps.

Page 4

VII. <u>PARTICIPATING SCHOOLS</u>:

<u>3A Girls' Swimming School – (1-1160; 47 schools)</u>

SA GILIS SWITTIN	15 30110		
Frederick (FRED)	1181	Eaton (EATO)	573
Mitchell (MITC)	1174	Englewood (ENGL)	554
Discovery Canyon (DISC)	1158	Aspen (ASPE)	554
Denver North (DENN)	1150	Moffat County (MOFC)	549
Green Mountain (GREN)	1124	Valley (VALL)	547
Pueblo County (PUCO)	1109	St. Mary's Academy (STMA)	534
Evergreen (EVER)	1096	Wellington	500
Thompson Valley (THOM)	1085	Timnath	500
Pueblo Centennial (PUEC)	994	Pagosa Springs (PASO)	490
Northfield (NORF)	990	Kent Denver (KENT)	481
Pueblo East (PUEE)	986	Manitou Springs (MANI)	474
Glenwood Springs (GLEN)	961	La Junta (LAJU)	427
Summit (SUMM)	952	Colorado Academy (CACD)	412
Pueblo South (PUES)	943	Gunnison (GUNN)	394
Kennedy	926	Salida (SALD)	368
Abraham Lincoln (ABRA)	896	Liberty Common (LBCO)	354
Conifer (CONI)	873	Estes Park (ESTS)	350
Sierra (SIER)	848	Resurrection Christian	303
Pueblo Central (PUCE)	800	St. Mary's (STMR)	258
Berthoud (BERT)	690	Fountain Valley (FTNV)	240
Woodland Park (WOOD)	685	Platte Canyon (PTCN)	240
Holy Family (HLFA)	676	Holyoke (HOLY)	172
D'Evelyn (DEVE)	631	Sargent (SARG)	104
Delta (DELT)	601		

4A Girls' Swimming Schools – (1161 – 1690; 42 schools)

Westminster* (WSTM)	2406	Ponderosa (POND)	1440
Northglenn* (NORT)	2064	Air Academy (AIRA)	1398
Aurora Central* (AURO)	2007	Pueblo West (PUEW)	1394
Adams City* (ADAM)	1721	Coronado (CORO)	1385
Highlands Ranch (HIRN)	1680	Windsor (WIND)	1377
Greeley West (GRWE)	1666	Golden (GOLD)	1372
Monarch (MONA)	1664	Silver Creek (SILV)	1349
Liberty (LBCS)	1656	Montrose (MONR)	1321
Denver South (DENS)	1636	Standley Lake (STAN)	1318
Pine Creek (PINE)	1631	Pomona (POMO)	1317
Palmer (PALM)	1622	Cheyenne Mountain (CHYM)	1286
Rampart (RAMP)	1620	Widefield (WIDE)	1255
Loveland (LOVE)	1595	Longmont (LONG)	1252
Broomfield (BROO)	1559	Littleton (LITT)	1242
Bear Creek (BEAR)	1514	Thomas Jefferson (THOJ)	1235
Gateway (GATE)	1479	Durango (DURA)	1227
Erie (ERIE)	1467	George Washington (GEOR)	1188
Skyline (SKYL)	1465	Wheat Ridge (WHEA)	1179
Centaurus (CNTU)	1453	Niwot (NIWO)	1177
Grand Junction (GRAJ)	1452	Mountain View (MTVW)	1165
Dakota Ridge (DAKO)	1447	Mullen^ (MULL)	882

5A Girls' Swimming Schools – (1691 & up; 38 schools)

Cherry Creek (CHEC)	3806	Horizon (HORI)	2059
Eaglecrest (EAGL)	3063	Lakewood (LAKE)	2046
Grandview (GRDV)	2947	ThunderRidge (THUN)	2042
Cherokee Trail (CHET)	2818	Rocky Mountain (ROCK)	2024
Denver East (DENE)	2556	Doherty (DOHE)	1992
Legacy (LEGA)	2445	Mountain Range (MTNR)	1889
Mountain Vista (MTVS)	2381	Fort Collins (FTCO)	1856
Overland (OVER)	2379	Ralston Valley (RALS)	1843
Lewis-Palmer (LEWP)	2350	Chatfield (CHAT)	1842
Rock Canyon (ROCC)	2310	Fountain-Fort Carson (FTNC)	1829
Rangeview (RNGV)	2253	Poudre (POUD)	1827
Legend (LEGE)	2215	Brighton (BRGH)	1816
Chaparral (CHAP)	2193	Douglas County (DOUG)	1808
Smoky Hill (SMOK)	2160	Arvada West (ARVW)	1801
Arapahoe (ARAP)	2157	Fruita Monument (FRUI)	1796
Boulder (BOUL)	2153	Columbine (COLU)	1745
Fairview (FAIR)	2131	Heritage (HERI)	1691
Fossil Ridge (FOSS)	2118	Regis Jesuit [^] (REGG)	1456
Hinkley (HINK)	2079	Valor Christian [^] (VALO)	1188

4A Boys' Swimming Schools (1 – 1594; 46 schools)

Westminster* (WSTM)	2406	Widefield (WIDE)	1255	Pueblo Centennial (PUEC)	994
Adams City* (ADAM)	1721	Longmont (LONG)	1252	Northfield (NORF)	990
Denver South* (DENS)	1636	Littleton (LITT)	1242	Pueblo East (PUEE)	986
Palmer* (PALM)	1622	Thomas Jefferson (THOJ)	1235	Glenwood Springs (GLEN)	961
Broomfield (BROO)	1559	George Washington (GEOR)	1188	Pueblo South (PUES)	943
Bear Creek (BEAR)	1514	Wheat Ridge (WHEA)	1179	Mullen (MULL)	882
Air Academy (AIRA)	1398	Mitchell (MITC)	1174	Sierra (SIER)	848
Coronado (CORO)	1385	Mountain View (MTVW)	1165	Pueblo Central (PUCE)	800
Windsor (WIND)	1377	Discovery Canyon (DISC)	1158	D'Evelyn (DEVE)	631
Golden (GOLD)	1372	Denver North (DENN)	1150	Moffat County (MOFC)	549
Silver Creek (SILV)	1349	Green Mountain (GREN)	1124	Valley (VALL)	547
Montrose (MONR)	1321	Pueblo County (PUCO)	1109	Wellington	500
Standley Lake (STAN)	1318	Evergreen (EVER)	1096	Timnath	500
Pomona (POMO)	1317	Thompson Valley (THOMO)	1085	Liberty Common (LBCO)	354
Cheyenne Mountain (CHYM)	1286	Harrison	1075	Estes Park (ESTS)	350
				Fountain Valley (FTNV)	240

5A Boys' Swimming Schools - (1595 & up; 39 schools)

Ponderosa (POND)	5417	Hinkley (HINK)	2079	Douglas County (DOUG)	1808
Cherry Creek (CHEC)	3806	Horizon (HORI)	2059	Arvada West (ARVW)	1801
Grandview (GRDV)	2947	Lakewood (LAKE)	2046	Fruita Monument (FRUI)	1796
Cherokee Trail (CHET)	2818	Rocky Mountain (ROCK)	2024	Columbine (COLU)	1745
Denver East (DENE)	2556	Doherty (DOHE)	1992	Heritage (HERI)	1691
Legacy (LEGA)	2445	Mountain Range (MTNR)	1889	Highlands Ranch (HIRN)	1680
Overland (OVER)	2379	Fort Collins (FTCO)	1856	Greeley West (GRWE)	1666
Lewis-Palmer (LEWP)	2350	Ralston Valley (RALS)	1843	Monarch (MONA)	1664
Smoky Hill (SMOK)	2160	Chatfield (CHAT)	1842	Liberty (LBCS)	1656
Arapahoe (ARAP)	2157	Regis Jesuit (REGB)	1830	Pine Creek (PINE)	1631
Boulder (BOUL)	2153	Fountain-Fort Carson (FTNC)	1829	Rampart (RAMP)	1620
Fairview (FAIR)	2131	Poudre (POUD)	1827	Loveland (LOVE)	1595
Fossil Ridge (FOSS)	2118	Brighton (BRGH)	1816	Valor Christian [^] (VALO)	1188

VIII. <u>COMMITTEE MEMBERS:</u>

Scott Cohen, Smoky Hill, Chair; Anne Rice, Thomas Jefferson; Katie Keel, Aspen; Sarah Monk, Loveland; Kylie Russell, Adams 12 Five Star District; Ron Sukle, Discovery Canyon; Angela Powell, Holyoke; Neil Anderson, Monarch.

CHSAA LEGISLATIVE COUNCIL COMMITTEE REPORT December 6, 2021

TENNIS

Kris Roberts, Cheyenne Mountain High School

CR 28

Chair

I. MAJOR CHANGES FROM LAST YEAR'S REPORT:

- A. Created a dual team championships format separate from the individual state championship.
- B. Reviewed and revised the regional team placements for all classifications.

II. <u>RATIONALE</u>:

- A. To celebrate a true team champion much like the college format.
- B. Annual review

III. FINANCIAL IMPACT:

- A. Potential for additional travel costs for schools traveling to compete during the team championship.
- B. Minimal tried to keep geography at the forefront of our alignment decisions.

IV. <u>NOTES:</u>

- A. UTR (Universal Tennis Ratings) will be utilized as a seeding criteria starting the 2022-2023 school year. Schools are strongly encouraged to ensure that their team and players have activated a free UTR account.
- B. CHSAA Sportsmanship Expectations must be read prior to each dual match and at the start of all tournament.
- C. A player must play at their position a minimum of 6 times prior to playing in Regionals or the Dual State Championships.
- D. If a player cannot play for 3 consecutive matches, the line-up must be shifted up on the 4^{th} match.
- E. Regional host schools are strongly recommended to identify a Regional Tournament Director that is well versed and experienced in CHSAA regional tennis rules in order to provide a well-run tournament. Fees may be charged to schools during Regionals for officials', courts, and director costs (if applicable).
- F. A coach may coach a player any time during the match so long as the coach is off the court, and the coaching does not interfere with play. Coaches cannot interfere with play during the point. The purpose of coaching is to offer advice to the player and coaches shall not in any way distract or annoy the opposing player or surrounding players/teams. If a coach in any way interferes with play or distracts an opposing player at any time, the coach shall receive a direct warning from the Referee or Official and the point shall be replayed (when USTA officials are not around, the opposing coach or tournament director may request a replay). For any subsequent violation, the coach's player, on the court where the violation occurred, shall be assessed a point penalty (by the offended coach or the tournament director). Penalties for coaching are not treated as part of the USTA Point Penalty System,

and they do not accumulate. Coaching is only permitted by the head coach and any registered and or contracted coaches through their respective school. No parents may coach at any time during the match unless they are coaches under contract with their school. Coaching is only permitted outside the fence perimeter. On an empty adjacent court, coaches may stand at the doubles sideline on the same side as their own player.

- G. <u>Regional Scheduling Format</u> mandates that 1st round playbacks be completed the first day, and outlines the schedule for matches to be played on the finals day.
- H. The CHSAA Lineup Evaluation Committee Protocol:
 - a. A formal complaint about the same high school team must be made by two separate athletic directors to the CHSAA office.
 - b. The CHSAA will then send a letter to the school in question alerting them to this complaint, and the CHSAA will request documentation from challenge matches.
 - c. A committee of three members (from the CHSAA Tennis Committee) will go out within a short timeframe to evaluate the player(s) in question during a match.
 - d. If the committee feels that blatant stacking is happening, the school must correct their lineup for the next match and the rest of the season, or the head coach will go on Restriction with the CHSAA and that position cannot participate in regionals or qualify for state.
- I. Girls' regional tennis hosts should avoid scheduling on highly participated IB testing days, when possible.
- J. In order to maintain a fair and consistent tryout process, schools may only begin formal challenge matches for team line-ups beginning on the first formal practice dates. Players may be encouraged to practice in the off season, but any individual match results may only be used as a guide. Per the ethics rule, official challenge matches must still occur and be formally documented during the tryout process.
- K. Unacceptable formats for challenge matches include: tiebreakers, groundstroke games, and flipping a coin. Coaches must create a fair and equitable tryout process for all participants.
- L. 5A When scheduling matches, the committee highly recommends not waiting until the last day of league play due to potential weather rescheduling. Please build a buffer into your schedule.
- M. NEW: Regional Tournaments may not start earlier than Thursday during Regional tournament week, due to the team championship semis being played the Tuesday of this same week.

V. <u>DATES INDIVIDUAL CHAMPIONSHIPS + TEAM CHAMPIONSHIP</u>:

Rules of Thumb: Boys Individual – Thursday, Friday, and Saturday of Week 15 Boys Team – Tuesday of Week 16 Girls Individual – Thursday, Friday, and Saturday of Week 45 Girls Team – Tuesday of Week 46

SPRING 2022

GIRLS 5A League play completed by Thursday, April 28

5A League results submitted to the CHSAA by Friday, April 29 (9 am) Regionals completed played May 4-6 (Wednesday – Saturday) State Championships – May 12-14

FALL 2022

BOYS Team championship brackets announced September 23 *No results after this date will be considered for the team championship 5A League play completed by Thursday, September 29 5A League results submitted to the CHSAA by Friday, September 30 (9 am) Individuals Regionals played October 6-8 (Thursday – Saturday) Individual State - October 13-15 Team State Championships – Tuesday, October 18

SPRING 2023

GIRLS Team championship brackets announced April 21
*No results after this date will be considered for the team championship
5A League play completed by Thursday, April 27
5A League results submitted to the CHSAA by Friday, April 28 (9 am)
Individuals Regionals played May 4-6 (Thursday – Saturday)
Individual State – May 11-13
Team State Championships – Tuesday, May 16

VI. QUALIFYING FORMAT:

Т

CLASS 3A GIRLS' 2022 REGIONALS

(October 1, 2018 enrollments 1-1064)

Region 1	Region 2	Region 3	Region 4
*Colorado Academy (413)	*Holy Family (691)	*D'Evelyn (607)	*Eaton (557)
Abraham Lincoln (949)	Prospect Ridge (410)	Arvada (817)	Ft. Morgan (908)
Lutheran (595)	Justice (89)	Conifer (856)	Northridge (1137)
Denver West (768)	Skyview (321)	Englewood (519)	Severance (660)
John F. Kennedy (952)	Northfield (824)	Jefferson (410)	Sterling (519)
St. Mary's Academy (542)		Alameda Int'l (775)	University (605)
	1	1	1
Region 5	Region 6	Region 7	Region 8
*Dawson School (254)	*St. Mary's HS (258)	*Pueblo South (1063)	*Delta (587)
Berthoud (677)	Colo Spgs Christian (279)	Pueblo Central (743)	Aspen (566)
Brush (447)	Colorado Springs School (99)	Pueblo County (1042)	Basalt (490)
Ft. Lupton (662)	Sierra (875)	La Junta (377)	Cedaredge (268)
Peak to Peak (563)	Vanguard (289)	Harrison (1049)	Glenwood Springs (988)
	Fountain Valley (239)	Salida (378)	Montezuma-Cortez (647)
			North Fork (336)
			Steamboat Springs (830)
			Vail Mountain (155)

*= Designates Host school or school that designates regional site.

Т

- Indicates placed down

+ Indicated play up

CLASS 4A GIRLS' 2022 REGIONALS (October 1, 2018 enrollments 1065-1679)

*= Designates Host school or school that designates regional site / + indicates play-up

Region 1	Region 2	Region 3	Region 4
*Discovery Canyon (1149)	*+Kent Denver (484)	*+Mullen (884)	*Loveland (1629)
Air Academy (1356)	Aurora Central (1716)	Bear Creek (1530)	Frederick (1076)
Falcon (1275)	Denver South (1578)	Denver North (1051)	-Greeley Central (1406)
Palmer Ridge (1146)	George Washington (1163)	Golden (1329)	Greeley West (1567)
Pine Creek (1623)	Thomas Jefferson (1153)	Evergreen (1075)	Mead (1124)
Ponderosa (1388)	Gateway (1520)	Wheat Ridge (1186)	Mountain View (1203)
	Vista Peak (1383)	Green Mountain (1103)	Severance (660)
	Littleton (1254)	Dakota Ridge (1460)	Windsor (1588)
		Pomona (1339)	Thompson Valley (1087)
Region 5	Region 6	Region 7	Region 8
*Niwot (1170)	*Cheyenne Mtn. (1291)	*Pueblo East (1008)	*Grand Junction (1552)
Centaurus (292)	Coronado (1297)	Canon City (1042)	Durango (1187)
Erie (1341)	Falcon (1275)	Pueblo Centennial (1069)	GJ Central (1588)
Longmont (1293)	Lewis-Palmer (1146)	Pueblo West (1408)	Montrose (1302)
Thornton (1701)	Liberty (1596)	Mesa Ridge (1286)	
Silver Creek (1406)	Mitchell (1236)	Widefield (1342)	
Skyline (1429)	Palmer (1560)		
Standley Lake (1345)	Rampart (1641)		
	Sand Creek (1197)		

- indicates placed down

+ Indicates play up

CLASS 5A GIRLS' SPRING 2022 REGIONALS (October 1, 2018 enrollments 1680-up)

Regional placement will be determined by league finish. League representatives must report their final league standings by 9:00 am on Friday, April 29, 2022

+ indicates play-up

5A GIRLS' LEAGUES:

Centennial (7)	Continental (10)	Front Range (11)	Jeffco (6)
Arapahoe (2251)	Castle View (2187)	Boulder (2086)	Arvada West (1784)
Cherry Creek (3728)	Chaparral (2259)	Broomfield (1559)	Chatfield (1806)
Cherokee Trail (2844)	Douglas County (1863)	Fairview (2174)	Columbine (1703)
Eaglecrest (3046)	Heritage (1692)	Fort Collins (1838)	Lakewood (2077)
Grandview (2986)	Highlands Ranch (1688)	Fossil Ridge (2041)	Ralston Valley (1819)
Overland (2418)	Legend (2211)	Horizon (2008)	+Valor Christian (1180)
Smoky Hill (2020)	Mountain Vista (2332)	Legacy (2410)	
	Regis Jesuit (1466)	Monarch (1706)	
	Rock Canyon (2266)	Mountain Range (1989)	
	ThunderRidge (2030)	Poudre (1802)	
		Rocky Mountain (2014)	
Pikes Peak (2)	Denver (2)	East Metro (5)	Southwestern (1)
Doherty (2001)	Denver East (2603)	Adams City (1976)	Fruita Monument (1827)
Fountain Ft. Carson (1790)	FNE Warriors (2840)	Hinkley (2138)	
		Northglenn (2064)	
		Prairie View (1905)	
		Rangeview (2207)	

+ indicates play-up

5A REGIONAL SEEDING HOST CRITERIA

- 1. Only two teams from each league will be eligible to host.
- 2. Host **leagues** will then be selected based on geography, previous year's state finish (2019 due to COVID), and previous year's number of state qualifiers.

5A 2022 GIRLS REGIONALS:

*= Designates host school or school that designates regional site for girls' teams

Region 1	Region 2	Region 3	Region 4
C1	FR1	D1	FR2
FR4	J3	CO5	C3
CO8	CO6	FR6	C07
EM2	FR10	EM3	FR7
J5	C5	D2	EM4
C6	CO11	C7	JG
Region 5	Region 6	Region 7	Region 8
C01	J2	J1	CO2
C2	CO3	FR3	SW1
CSM1	FR5	CO4	C4
FR8	CSM2	EM1	FR9
CO10	J4	CO9	EM5
	FR11		
			· ·
C=Centennial	CSM=C.S. Metro	FR=Front Range	EM=East Metro
CO=Continental	D=Denver	J=Jefferson County	SW=Southwestern

CLASS 4A BOYS' 2022-2024 REGIONALS (October 1, 2019 enrollments 1-1,329)

*= Designates Host school or school that designates regional site

Region 1	Region 2	Region 3	Region 4
*Colorado Ac. (412)	*Kent Denver (481)	*Mullen (882)	-*Greeley Central (1532)
Evergreen (1096)	Prospect Ridge Academy (404)	D'Evelyn (631)	George Washington (1188)
Arvada (768)	Alameda (692)	Conifer (873)	University (601)
Denver North (1150)	-Dakota Ridge (1447)	Northfield (990)	Northridge (1157)
Littleton (1242)	Green Mountain (1124)	Standley Lake (1318)	Severance (720)
Lewis Palmer (1132)	Thomas Jefferson (1235)	Wheat Ridge (1179)	Thompson Valley (1085)
Discovery Canyon (1158)	- Golden (1372)	-Rangeview (2253)	Timnath (500)
			Wellington (500)
Region 5	Region 6	Region 7	Region 8
*Niwot (1177)	*Cheyenne Mtn. (1286)	*Pueblo County (1109)	*-Grand Junction (1452)
Dawson (234)	Peak to Peak (591)	-Denver South (1636)	Palmer Ridge (1218)
Frederick (1181)	Colorado Springs School (91)	Canon City (1012)	Vail Christian (139)
Longmont (1252)	Mitchell (1174)	Pueblo Centennial (994)	Aspen (554)
-Skyline (1465)	-Palmer (1622)	Pueblo Central (800)	Basalt (501)
Riverdale Ridge (1185)	Sand Creek (1133)	Pueblo East (986)	Durango (1227)
Mountain View (1165)	Vanguard (271)	Pueblo South (943)	-GJ Central (1639)
	Widefield (1255)	Fountain Valley (240)	Steamboat Springs (839)
	Mesa Ridge (1325)	-Coronado (1385)	

- Indicates placed down

+ Indicated play up

CLASS 5A BOYS' FALL 2022-2024 LEAGUES & REGIONALS (October 1, 2019 enrollments 1,330-up)

Regional placement will be determined by league finish. League representatives must report their final league

standings by 9:00 am on Friday, September 30, 2022

+ indicates play-up

<u>Centennial (7)</u>	Continental (11)	Front Range (13)	Jeffco (7)
Arapahoe (2157)	Castle View (2183)	Boulder (2153)	Arvada West (1801)
Cherokee Trail (2818)	Chaparral (2193)	Broomfield (1559)	Bear Creek (1514)
Cherry Creek (3806)	Douglas County (1808)	Erie (1467)	Chatfield (1842)
Eaglecrest (3063	Heritage (1691)	Fairview (2131)	Columbine (1745)
Grandview (2947)	Highlands Ranch (1680)	Fort Collins (1856)	Lakewood (2046)
Overland (2379)	Legend (2215)	Fossil Ridge (2118)	Ralston Valley (1843)
Smoky Hill (2160)	Mountain Vista (2381)	Horizon (2059)	+Valor Christian (1188)
	Ponderosa (1440)	Legacy (2445)	
	Regis Jesuit (1830)	Loveland (1595)	
	Rock Canyon (2310)	Monarch (1664)	
	ThunderRidge (2042)	Mountain Range (1889)	<u>Pikes Peak (1)</u>
		Poudre (1827)	Air Academy
		Rocky Mountain (2024)	
<u>CSML (5)</u>	Denver (4)	<u>NCAC (4)</u>	Southwestern (1)
Doherty (1992)	Denver East (2556)	Centaurus (1453)	Fruita Monument (1796)
Ftn. Fort Carson (1829)	Hinkley (2079)	Greeley West (1666)	
Liberty (1656)	Northglenn (2064)	Silver Creek (1349)	South Central (1)
Pine Creek (1631)	Vista PEAK (1407)	Windsor (1377)	Pueblo West (1394)
Rampart (1620)			

+ indicates play-up

5A BOYS REGIONAL SEEDING HOST CRITERIA

- 1. Only two teams from each league will be eligible to host.
- 2. Host **leagues** will then be selected based on geography, previous year's state finish, and previous year's number of state qualifiers.

Region 1	Region 2	Region 3	Region 4
C1	J1	FR1	CO1
J4	C2	CO3	PP1
CO4	FR6	C3	FR7
NCAC2	SC1	CSML3	C5
FR9	D2	FR10	FR11
CO9	JG	C6	J7
FR12	CO11	J8	NCAC4
Region 5	Region 6	Region 7	Region 8
D1	J2	FR2	CO2
FR5	FR4	J3	FR3
CO5	CO6	C4	CSML1
NCAC1	SW1	CO7	FR8
J5	NCAC3	CSML2	CO8
CSML4	CO10	D3	FR13
C7		CSML5	
C=Centennial	PP=Pikes Peak	FR=Front Range	CSML=C Springs Metro
CO=Continental	D=Denver	J=Jefferson County	SW=Southwestern
NCAC=NCAC	SC=South Central		

II. INFORMATIONAL ITEMS

A. The Tennis Committee will meet Friday, September 24 (boys) and Friday, April 21 (girls) to create the team bracket. They will also meet the Monday before the individual state tournament to bracket each of the seven positions. No outside coaches are allowed to attend.

The individual bracket creation process is as follows:

- 1. All 16 individuals/teams will be considered for placement on the draw.
- 2. The top four individuals/teams will be placed.
- 3. The remaining regional winners (#1's) will be randomly drawn for places on the draw.
- 4. The committee shall consider the following factors (in no particular order of importance): strength of league, overall record, strength of competition, head-to-head competition, UTR, and common opponents.
- 5. The regional finishers (#2's) will then be randomly drawn for matches against a regional winner.
- 6. All regional winners will be paired against a regional finisher.
- 7. No two teams or individuals from the same region will play each other during the first round of the state championship.

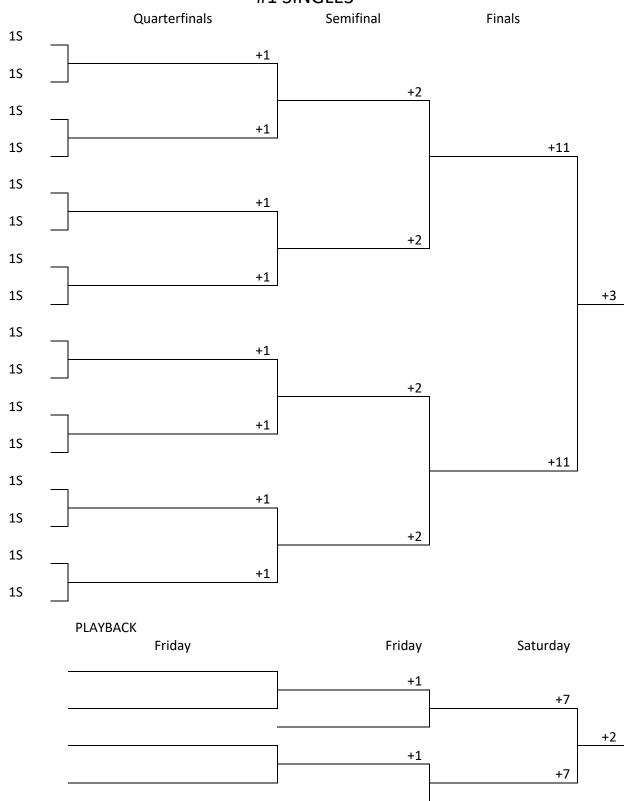
The team dual team championship bracket creation process:

- 1. Teams will be true seeded on the bracket (1-16)
- 2. The committee shall consider the following factors (in no particular order of importance): strength of league, overall record, strength of competition, head-to-head competition, UTR, and common opponents.
- B. The 2023-2024 3A-5A girls regional pairings will be released following the completion of the 2022 girls state championships.

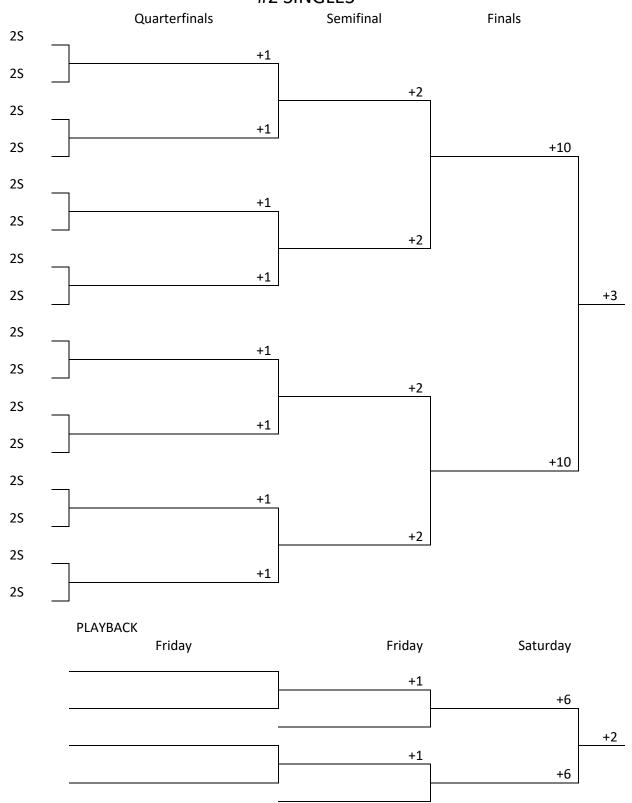
IX. <u>COMMITTEE MEMBERS:</u>

Kris Roberts, Cheyenne Mountain, Chair; Jon Hill, Colorado Academy; Hank Hooper, Mullen; Chad Tsuda, Fairview; Delia Haefeli, Northridge; John Andrew, DPS; Erika James, Englewood; Ryan Wehrman, University; Woody Oliver, D'Evelyn, Jim Flanigan, Mountain Visa.

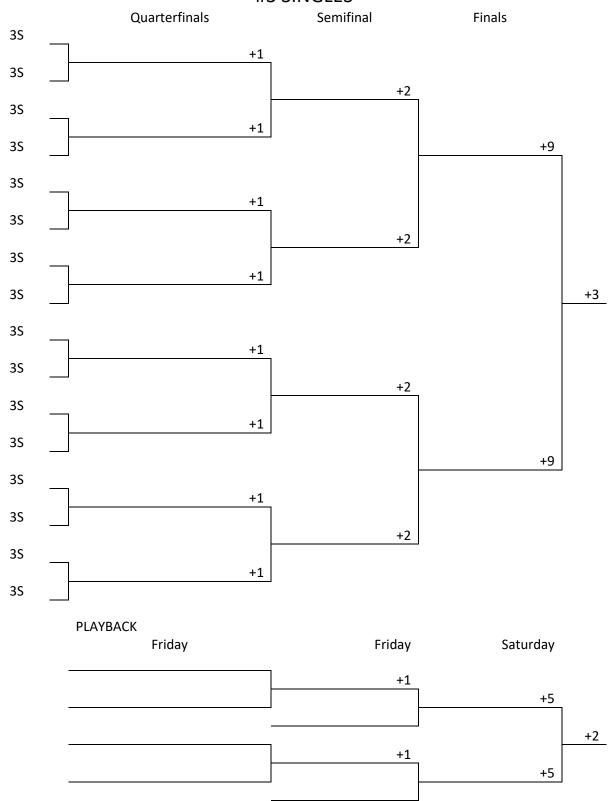
NOTE: The brackets below will only be used for the Spring 2022 season. They will not be used moving forward.



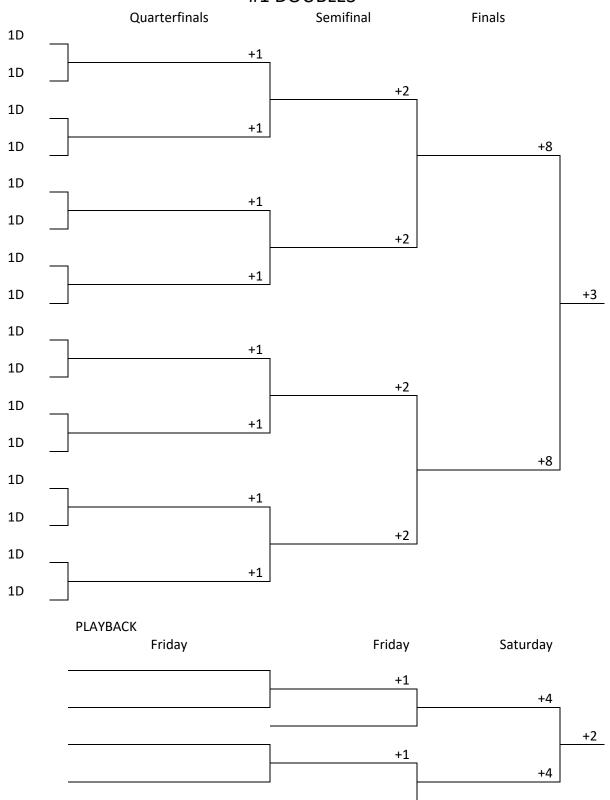
These brackets will only be used for the spring 2022 season $\ensuremath{\#1}$ SINGLES



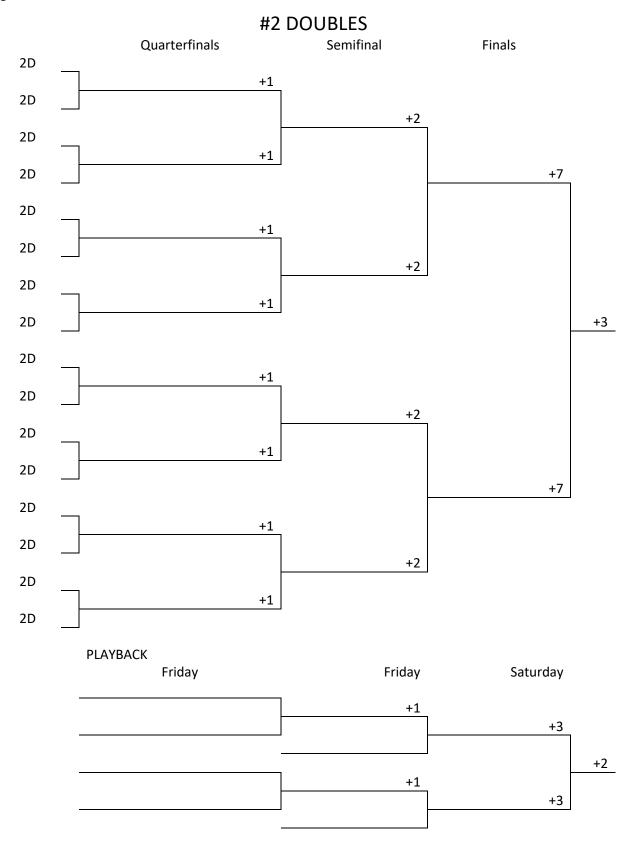
These brackets will only be used for the spring 2022 season $\ensuremath{\#2}$ SINGLES



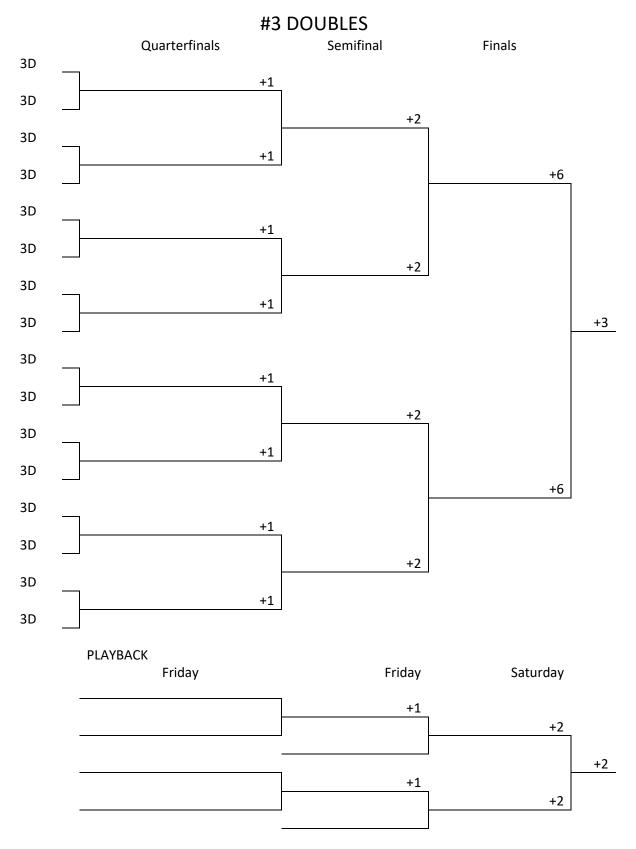
THESE BRACKETS WILL ONLY BE USED FOR THE SPRING 2022 SEASON #3 SINGLES



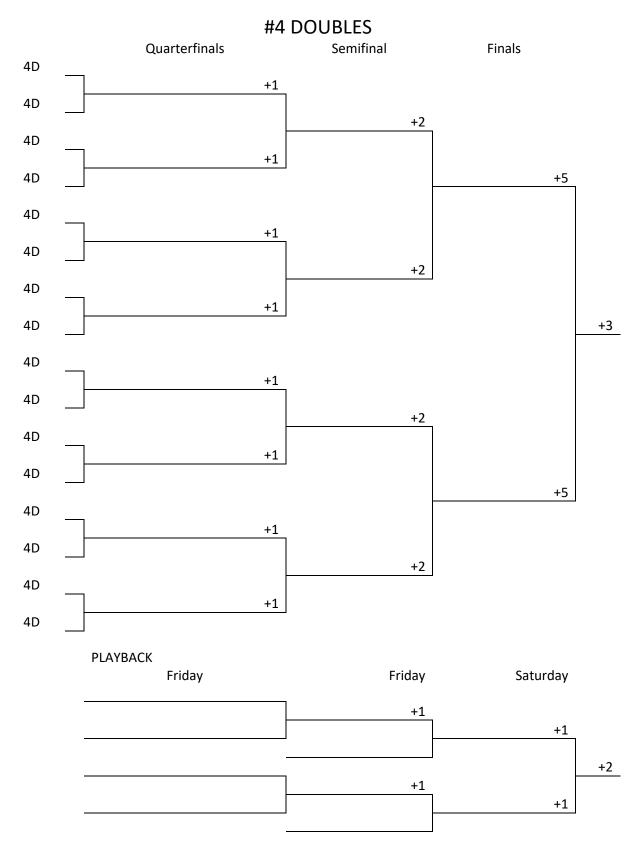
These brackets will only be used for the spring 2022 season $\ensuremath{\#1}$ DOUBLES



PLAYERS MUST WAIT UNTIL SEMIS ARE CONCLUDED TO DETERMINE PLAYBACK ENTRIES



PLAYERS MUST WAIT UNTIL SEMIS ARE CONCLUDED TO DETERMINE PLAYBACK ENTRIES



PLAYERS MUST WAIT UNTIL SEMIS ARE CONCLUDED TO DETERMINE PLAYBACK ENTRIES

CHSAA LEGISLATIVE COUNCIL COMMITTEE REPORT October 1, 2021

TRACK & FIELD

Christina Miner, Palmer High School Chair

CR 29

I. MAJOR CHANGES FROM LAST REPORT:

A. No major changes

II. <u>RATIONALE</u>:

A. No major changes

III. FINANCIAL:

A. No major changes

IV. DATES:

- 2022: State Championship May 19-21
- 2023: State Championship May 18-20
- 2024: State Championship May 16-18

V. QUALIFYING FORMAT ALL CLASSES (1A-5A):

- A. Athletes ranked each week of the season by electronic results submitted to MaxPreps.
- B. All regular season meets for ranking consideration must have electronic timing, certified officials (please reference the officials fees for the breakdown), wind gauges and the meet identified on the CHSAA Track & Field qualifying list.
- C. MaxPreps will rank verified results and rank athletes according to their classification, gender, event and performance.
- D. Declaration procedures/timelines of athletes advancing to state will be communicated in the State Bulletin.
- E. 1A will advance the "Top 9" athletes in all lane seeded events with additional athletes per performance advancing in non-lane events.
- F. 2A-5A will advance the "Top 18" in each event.

2023 CLASS 1A TRACK & FIELD SCHOOLS (1-93) 67

Aguilar 24 **Evangelical Christian** 78 North Park 42 Akron 87 Flagler 38 Norwood 58 46 Fleming Antonito 56 Nucla 70 Arickaree 33 Genoa-Hugo 50 Otis 54 Bethune 40 Granada 49 Pawnee 13 Hanover Branson Peetz 32 30 61 80 Pikes Peak Christian 49 Briggsdale 55 Haxtun Caliche 88 Heritage Christian 84 Plainview 16 Centennial 29 Prairie 58 60 **Hi-Plains** 41 Cheraw 62 Holly 93 Primero **Cheyenne Wells** 45 Idalia 53 Ridge View Academy 🗸 216 72 Colorado Deaf & Blind 86 Kim 19 | Sangre de Cristo 60 | Shining Mountain Waldorf Cotopaxi 74 Kiowa 61 Creede 32 Kit Carson 33 Sierra Grande 64 Cripple Creek-Victor 69 Simla 87 La Veta 90 57 De Beque 39 Lake City Community 19 South Baca Deer Trail 55 Liberty (Joes) 15 Springfield 60 Denver Academy 🗸 48 191 Lone Star 41 Stratton 28 McClave 56 Walsh Denver Academy of Torah 24 55 Dove Creek 73 Merino 91 Weldon Valley 58 Eads 49 Miami-Yoder 88 Wiley Woodlin Edison 45 Moffat 42 21 Elbert 90

Placed Down - 🗸

2023 CLASS 2A TRACK & FIELD SCHOOLS (94-293)

69

Banning Lewis 🗸	295	Hayden	109	Rye	216
Buena Vista 🗸	299	Highland	285	Sanford ↑	84
Burlington	203	Hoehne	117	Sargent	104
Byers	157	Holyoke	172	Sedgwick County	116
Calhan	153	Ignacio	220	Soroco	104
Caprock Academy	160	John Mall	145	South Park	126
Cedaredge	276	Lake County	293	St. Mary's	258
Center	133	Las Animas	138	Strasburg 🗸	309
Clear Creek	216	Limon	128	Swallows Charter	149
Colorado Springs Christian	258	Lotus School For Excellence	219	Swink	94
Crested Butte	243	Lyons	202	Telluride	270
Crowley County	120	Mancos	138	The Vanguard	271
Custer County	105	Meeker	197	Thomas MacLaren	237
Dayspring Christian 个	88	Monte Vista	270	Timnath 🕹	500
Del Norte	129	Nederland	131	Trinidad	240
Denver Christian	172	Olathe	283	Twin Peaks Charter	123
Dolores	163	Ouray ↑	52	Vail Christian	139
Dolores Huerta Prep	223	Peyton	235	Vanguard Classical	102
Ellicott 🗸	306	Plateau Valley	101	Wellington 🕹	500
Fowler	112	Platte Canyon	240	West Grand	138
Gilpin County	133	Poudre Community Academy	239	Wiggins	191
Golden View Classical	142	Rangely	125	Wray	199
Grand Valley 🦊	351	Rocky Ford	212	Yuma	251

Placed Down - 🕹

Placed Up - ↑

Request Up - ↑

2023 CLASS 3A TRACK & FIELD SCHOOLS

(294-799)

Abraham Lincoln 🕹	896	Florence	338	Pagosa Springs	490
Alamosa	598	Fort Lupton	682	Peak to Peak	591
Arrupe Jesuit	439	Frontier Academy	407	Pinnacle Charter	541
Arvada	768	Gunnison	394	Platte Valley	336
Aspen	554	Harrison 🗸	1075	Prospect Ridge Academy	404
Atlas Prep	457	Holy Family	676	Resurrection Christian	303
Basalt	501	James Irwin	441	Rifle	773
Bayfield	372	Jefferson	420	Roaring Fork	385
Bennett	360	Jefferson Academy	414	Salida	368
Berthoud	690	Kennedy 🦊	926	Sheridan	348
Bishop Machebeuf	333	Kent Denver	481	SkyView Academy	328
Brush	411	La Junta	427	Stargate	425
Centauri	301	Lamar	436	STEM Highlands Ranch	585
Coal Ridge	563	Liberty Common	354	Sterling	464
Delta	601	Manitou Springs	474	Strive Prep - SMART	484
Denver West	771	Manual	294	The Classical Academy	596
Eaton	573	Middle Park	426	University	601
Elizabeth	655	Moffat County	549	Valley	547
Englewood	554	Montezuma-Cortez	623	Weld Central	695
Estes Park	350	Northridge 🗸	1157	Woodland Park	685
Faith Christian	344	North Fork	298		

Placed Down - 🕹

Placed Up - ↑

Request Up - ↑

2023 CLASS 4A TRACK & FIELD SCHOOLS (800-1398)

66

Adams City 🕹	1721	Grand Junction 🗸	1452	Pueblo Central	800
Alameda 个	692	Grand Junction Central 🕹	1639	Pueblo County	1109
Aurora Central 🕹	2007	Greeley Central 🕹	1532	Pueblo East	986
Battle Mountain	955	Greeley West 🗸	1666	Pueblo South	943
Bear Creek 🕹	1514	Green Mountain	1124	Pueblo West	1394
Canon City	1012	Lewis-Palmer	1132	Riverdale Ridge	1185
Cheyenne Mountain	1286	Littleton	1242	Roosevelt	1061
Conifer	873	Longmont	1252	Sand Creek	1133
Coronado	1385	Lutheran 个	598	Severance 个	720
Denver North	1150	Mead	1147	Sierra	848
D'Evelyn 个	631	Mesa Ridge	1325	Silver Creek	1349
Discovery Canyon	1158	Mitchell	1174	Skyline 🗸	1465
Durango	1227	Montbello	1100	Skyview	939
Eagle Valley	944	Montrose	1321	Standley Lake	1318
Evergreen	1096	Mountain View	1165	Steamboat Springs	839
Falcon	1240	Mullen	882	Summit	952
Fort Morgan	938	Niwot	1177	Thomas Jefferson	1235
Frederick	1181	Northfield	990	Thompson Valley	1085
Gateway 🗸	1479	Palisade	1087	Thornton 🗸	1608
George Washington	1188	Palmer 🗸	1622	Wheat Ridge	1179
Glenwood Springs	961	Palmer Ridge	1218	Widefield	1255
Golden	1372	Pueblo Centennial	994	Windsor	1377

Placed Down - 🕹

Placed Up - ↑

Request Up - ↑

2023 CLASS 5A TRACK & FIELD SCHOOLS

(1398-up) 58

Air Academy	1398	Fairview	2131	Overland	2379
Arapahoe	2157	Fort Collins	1856	Pine Creek	1631
Arvada West	1801	Fossil Ridge	2118	Pomona 个	1317
Boulder	2153	Fountain-Fort Carson	1829	Ponderosa	1440
Brighton	1816	Fruita Monument	1796	Poudre	1827
Broomfield	1559	Grandview	2947	Prairie View	1771
Castle View	2183	Heritage	1691	Ralston Valley	1843
Centaurus	1453	Highlands Ranch	1680	Rampart	1620
Chaparral	2193	Hinkley	2079	Rangeview	2253
Chatfield	1842	Horizon	2059	Regis Jesuit - Boys	1830
Cherokee Trail	2818	Lakewood	2046	Regis Jesuit - Girls	1456
Cherry Creek	3806	Legacy	2445	Rock Canyon	2310
Columbine	1745	Legend	2215	Rocky Mountain	2024
Dakota Ridge	1447	Liberty	1656	Smoky Hill	2160
Denver East	2556	Loveland	1595	ThunderRidge	2042
Denver South	1636	Monarch	1664	Valor Christian 个	1188
Doherty	1992	Mountain Range	1889	Vista PEAK	1407
Douglas County	1808	Mountain Vista	2381	Vista Ridge	1603
Eaglecrest	3063	Northglenn	2064	Westminster	2406
Erie	1467				

Placed Up - ↑

Request Up - ↑

VI. INFORMATIONAL ITEMS:

- Committee will gather additional information on the potential for a future proposal to increase wind allowance for state qualifying times only.
- Committee members will gather information for a potential proposal to eliminate the girls 800m medley relay.

VII. <u>COMMITTEE MEMBERS</u>:

Christina Miner (Chair), Palmer (2024); Brian Mitchem, North Fork (2022); Austin Wertz, Lamar (2022); Michael DeWall, Berthoud (2022); Connie O'Donnell, Pagosa Springs (2022); Sammi Chadwick, Cheyenne Wells (2022); Wes Smock, Grandview (2023); Randy Mayes, Liberty Common (2023); Don Myers, Woodlin (2023); Scott Manchester, Liberty (2023); Marko Hahn, Salida (2024); Wayne Vaden, Northfield (2024)

CHSAA LEGISLATIVE COUNCIL COMMITTEE REPORT November 30, 2021

UNIFIED BOWLING

Chris Enzminger, Littleton

Chair

CR 30

I. MAJOR CHANGES:

A. Move from 3 games to 5 games at regionals and the state championship. We will still be using the Bakers format.

II. <u>RATIONALE</u>:

A. To allow more competition time.

III. FINANCIAL IMPACT:

A. May have additional cost for the 2 additional games.

IV. INFORMATIONAL ITEMS:

A. Regionals should be completed in the same format as the state competition.

V. <u>COMMITTEE MEMBERS</u>:

Chris Enzminger (Chair) – Littleton, Aaron Bravo – Pueblo SD 60, Greg Critchett – Cherry Creek, Cami Jensen – Northfield, Shannon Oakley – Strasburg, Mike Green– Skyline, John Andrew – DPS, Amber Vanzant – Mead, Chaka Sutton – Special Olympic Advisory Member

VI. 2022 UNIFIED BOWLING SCHOOLS

REGION 1	REGION 2	REGION 3	REGION 4
Harrison	Brighton	Aurora Central	Erie
Pagosa Springs	Greeley Central	Chatfield	Frederick*
Pueblo Centennial	Greeley West*	Cherry Creek	Longmont
Pueblo Central	Northridge	Eaglecrest	Mead
Pueblo County	Strasburg	Legend	Niwot
Pueblo East	Windsor	Littleton	Silver Creek
Pueblo South		Rangeview	Skyline
Pueblo West		Strive Prep – SMART*	
Salida*		Strive Prep – RISE	
Sierra			

*This list of schools is tentative, and may change based on school declarations/participation *The deadline for schools to declare that they have a unified bowling program for the 2022 season is September 12

CHSAA LEGISLATIVE COUNCIL COMMITTEE REPORT November 16, 2021

VOLLEYBALL

Matt Heckel, Dakota Ridge

CR 31

I. MAJOR CHANGES FROM LAST YEAR'S REPORT:

- A. League must have a minimum of five (5) teams in order to earn an automatic berth to Regionals.
- B. Align the seeding criteria for regionals with the new CHSAA Board Policy: 50% CHSAA RPI and 50% MaxPreps Rankings (*aka CHSAA Selection & Seeding Index*).
- C. Altered the boys' volleyball bracket from an 8-team Olympic Crossover to an 8-team Double Elimination with the final game as the championship game (no "if needed match").
- D. Increased the number of qualifiers for regionals in boys only from 16 to 24.

II. RATIONALE FOR MAJOR CHANGES:

- A. To allow for equity in automatic league berths.
- B. To align with the CHSAA Board Policy and alleviate confusion between selection and seeding criteria.
- C. The 8-team Olympic Bracket is confusing and not a realistic format.
- D. With the growth of the sport, additional qualifiers are needed.

III. FINANCIAL IMPACT:

- A. None
- B. None

IV. DATES:

RULE OF THUMB CRITERIA FOR GIRLS STATE CHAMPIONSHIP DATES: Thursday, Friday and Saturday of Week 19

GIRLS 2022:

First practice	August 8
First scrimmage	August 13
First contest	August 18
Regular Season completed.	October 29
Regionals completed by	November 5
StateNo	vember 10-12

RULE OF THUMB CRITERIA FOR BOYS STATE CHAMPIONSHIP DATES: Thursday, Friday and Saturday of Week 45

BOYS 2023: First practice February 27 Volleyball Committee Report November 16, 2021

Page 2

First scrimmage	March 4
First contest	March 9
Regular Season compltTu	esday, May 2
Regionals completed by	May 6
State	May 11-13

V. QUALIFYING FORMAT:

REGIONAL TIE BREAKER METHOD (for CHSAA Playoff Competition)

**In the case of a tie, the Tournament Director must call the CHSAA Volleyball Administrator *BEFORE the tie breaker in order to verify*. All involved teams must sign off verifying they are in agreement that the tie was broken accurately using the following method.

Match record determines the seed for advancement (i.e. match record 3-0, 2-1, 1-2).

- 1. Always use head-to-head whenever two teams are tied.
- 2. **REGIONALS:** If there is a three-way tie for only one qualifying spot, determine set percentage among TIED teams (eliminate non-tied teams). The two lowest set percentage teams will play one set to 25 points (no cap). The winner will then immediately play the highest set percentage team to determine the top seed/qualifying spot in question. If two teams are tied with the highest set percentage, use head-to-head to break the tie. THERE MUST BE TWO, ONE-SET PLAYOFFS.

a. If tie isn't broken, then same procedure will be followed taking point differential among TIED teams (eliminate non-tied teams).

b. If the tie isn't broken, then the same procedure will be followed taking the set percentage among ALL teams.

c. If tie isn't broken, then a **coin flip** will occur. All three teams will flip at the same time. You must flip until one team flips differently than the other two (i.e. 2 heads and 1 tails). The "odd" team out (tails in this case) will be set aside and the other two will play the first set to 25. The loser will be #3; the winner will then play the "odd" team out one set to 25 to determine #1 and #2.

				W	L	Won	Set Percentage	Point D	Diff (if nee	eded)	RESULT
	TEAM 1	TEAM 2	TEAM 3	Mat	tches	Sets (T	otal sets won / total	Team	points	scored	
							sets played)		minus	total	
									points a	against	
		25-13	14-25								Set aside
TEAM 1		25-20	26-24	1	1	4	4/7 = 57%	NA			
		25-21	17-25								
			20-15								
	13-25		25-21								Play
TEAM 2	20-25		25-19	1	1	2	3/6 = 50%	NA			Team 2
	17-25		25-23								1 set 25
	25-14	18-25									Play
TEAM 3	24-26	22-25		1	1	2	3/7 = 43%	NA			Team 1
	25-17	9-25		_	_	_					1 set 25
	25-21										1 301 23

(1A-5A GIRLS REGIONALS) THREE-WAY TIE FOR STATE QUALIFIER SPOT

Three-way tie for one state qualifier requires two, one-set playoffs to 25 points Team 1 (highest set percentage) – Set Aside

Team 2 & Team 3 must play one-set playoffs to 25 points; Team who wins will then play Team 1 (one-set playoff to 25 points) for the state berth

FOR USE BY SITE DIRECTORS ONLY

In the case of a 3-way tie for 1st place in regional tournaments, the site director is required to call CHSAA before the tie breaker begins in order to verify accuracy for final standings. Tournament standing will be final after 1 pm on the Monday following the tournament. For regionals, there will be a 15-minute break and then the 15-minute warm-up will begin.

BOYS & GIRLS REGIONALS (ALL CLASSES)

- A. All Girls' Regionals have three teams a total of three matches will be played. All regional winners will automatically earn a berth to the state championship.
 B. All Boys' Regionals have 2 teams a total of one match will be played. All regional winners will automatically earn a berth to the state championship.
- 2. The highest seed in each regional will host.
- 3. The order of regional play (girls only) will be as follows: 1 v. 3; 2 v. 3; 1 v. 2.
- 4. Matches will be 3 out of 5 sets to 25 points, with deciding set to 15 points using rally scoring (no cap) used for regional play. (Girls Only) Matches that do not impact the State Qualifier (1st) will be the best 2 out of 3 sets (3rd set to 25 no cap). *This will only happen if Team 3 beats Team 1 and Team 2 in the first two matches.
- 5. There must be a minimum of 30 minutes scheduled in-between matches in order to accommodate for adequate rest (15 minutes) for the team that is playing back to back (Girls Only).
- 6. The 15-minute warm-up is required. It is the responsibility of the home site's management to oversee warm-up time.
 - 5 minutes Both teams on their side of the court.
 - 5 minutes Visiting team both sides of the court (including serving).
 - 5 minutes Home team both sides of the court.
- 7. (Girls Only) The tie-breaker procedure must be utilized. The hot line number must be used whenever there is a tie to verify tie-breaker accuracy for final standings. **Ties during regional play will be limited to 3-teams tied for 1st. There must be two, one-set playoffs to 25 (no cap).*
- 8. AWARDS One state qualifier plaque will be awarded to the regional winner advancing to state.
- 9. OFFICIALS Officials will be selected by the regional directors/tournament committee. Line judge fees would be part of the tournament expenses.

1A-5A Girls & Boys Regionals

With three teams in each regional, only one court is necessary. Those schools hosting regionals should have adequate seating capacity. Standards without cables attached to floor should be used for safety reasons.

- 1. (*GIRLS ONLY Boys, skip to number 2 below*) All league champions (as long as there is a minimum of 5 teams in a league) will automatically earn a berth to regionals
- 2. <u>Girls</u>: The remaining teams (up to 24: 1A and up to 36: 2A-5A) will be selected straight off of the *CHSAA Selection & Seeding Index (50% CHSAA RPI & 50% MaxPreps Rankings)* published at the end of the regular season.

Boys: All 24 teams will be selected straight off of the CHSAA Selection & Seeding Index (50% CHSAA RPI & 50% MaxPreps Rankings) published at the end of the regular season.

- 3. (GIRLS & BOYS) Teams will also be seeded based off the same CHSAA Selection & Seeding Index.
 - 1. Once on the bracket, teams can be moved one spot at a maximum based upon trying to alleviate league opponent matchups between the top 2 seeds in the region. Host teams will not be moved.
 - 2. When possible, geography will be considered for the number three seeds of each region. Teams may only be moved a maximum of four spots.
- 4. Teams seeded No. 1 through 8 (1A girls and boys) and No. 1 through 12 (2A-5A girls) will host regionals.
- 5. (GIRLS & BOYS) All regional winners will automatically advance to the state championships.

onis in negionals a boys	negionais		
REGION 1	REGION 2	REGION 3	REGION 4
#1 Seed	#2 Seed	#3 Seed	#4 Seed
#16 Seed	#15 Seed	#14 Seed	#13 Seed
#24 Seed	#23 Seed	#22 Seed	#21 Seed
REGION 5	REGION 6	REGION 7	REGION 8
#5 seed	#6 seed	#7 seed	#8 seed
#12 seed	#11 seed	#10 seed	#9 seed
#20 seed	#19 seed	#18 seed	#17 seed
Girls' 2A-5A Regionals			
REGION 1	REGION 2	REGION 3	REGION 4
#1 Seed	#2 Seed	#3 Seed	#4 Seed
#24 Seed	#23 Seed	#22 Seed	#21 Seed
#36 Seed	#35 Seed	#34 Seed	#33 Seed
REGION 5	REGION 6	REGION 7	REGION 8
#5 seed	#6 seed	#7 seed	#8 seed
#20 seed	#19 seed	#18 seed	#17 seed
#32 seed	#31 seed	#30 seed	#29 seed
REGION 9	REGION 10	REGION 11	REGION 12
#9 seed	#10 seed	#11 seed	#12 seed
#16 seed	#15 seed	#14 seed	#13 seed
#28seed	#27 seed	#26 seed	#25 seed

Girls' 1A Regionals & Boys Regionals

GIRLS CLASS 1A (1-93) 76 Schools

<u>5280 (10)</u>		Arkansas Valley (5)		1A Black Forest (9)		Fisher's Peak (3)	
Belleview Christian	53	Kim/Branson	30	Colorado D&B	86	Aguilar	24
Beth Eden	63			Edison	45	La Veta	69
D. Academy of Torah	28	South Baca (Pritchett)	57	Elbert	90	Manzanola	55
Denver Jewish Day	62	Springfield	60	Evangelical Christian	78	Primero	41
Denver Waldorf	68	Walsh	24	Hanover	61		
Flatirons Academy	73	Wiley	58	Kiowa	60		
Front Range Baptist	52			Miami-Yoder	88		
Mile High Academy	66			Pikes Peak Christian	49		
Rocky Mtn Lutheran	57			Simla	90		
Shining Mtn Waldorf	61						
Foothills (1)*		High Diains (9)		Lower Diatta (4) *		Mila High (2)*	
Loveland Classical	92	High Plains (8) Cheraw	62	Lower Platte (4) * Akron	87	<u>Mile High (2)*</u> Denver Academy #	191
	92				-	,	
		Cheyenne Wells	45	Caliche	88	Longmont Christian	61
		Eads	49	Haxtun	80		
		Granada	49	Merino	91		
		Kit Carson	33				_
		McClave	56				
		Plainview	16				
North Central (6)		1A/2A San Juan (4)*		Sante Fe (1) *		1A So. Peaks (6)	
Briggsdale	55	Dove Creek	73	Holly	93	Antonito	46
Fleming	56	Norwood	58	Tiony	55	Centennial	60
Peetz	32	Nucla	70			Creede	32
Prairie	58	Ouray	52			Mountain Valley	36
Weldon Valley	55					Sangre de Cristo	72
						Sierra Grande	64
Union Pacific (4)*		West Central (2)*		1A/2A W. Slope (3)*		<u>YWKC (6)</u>	
Deer Trail	55	Cotopaxi	74	Caprock Academy #	160	Arick/Woodlin	33
Flagler	38	Cripple Creek-Victor	87	DeBeque	39	Bethune	40
Genoa-Hugo	50			North Park	42	Hi-Plains	29
Stratton	48					Idalia	53
						Lone Star	41
						Otis	54

*Teams in mixed classification leagues must win their league outright in order to earn an automatic berth to regionals. # Placed down

		-	77	Schools			
2A Black Forest (5)		Confluence (2)*		Foothills (5)*		Frontier (2)*	
Calhan	153	Addenbrooke	179	Golden View Classical	142	Lake County	293
CO Springs School ^	91	Lotus School	219	Nederland	131	Platte Canyon	242
Dolores Huerta	223			Poudre Community Acad	239		
Fountain Valley	240			Twin Peaks Charter	123		
Peyton	235			Vanguard Classical	102		
Lower Platte (5)*		<u>Metro (2) *</u>		Mile High (10)*		Tri-Peaks (4) *	
Holyoke	172	Bishop Machebeuf #	333	Clear Creek	216	Atlas Prep #	457
Sedgwick County	116	Manual	294	Dawson School	234	Banning Lewis	295
Wiggins	191			Dayspring Christian ^	88	Ellicott #	306
Wray	199			Denver Christian	172	St. Mary's	258
Yuma	251			Front Range Christian	135		
				Gilpin County	133		
				Heritage Christian ^	84		
				Highland	285		
				Lyons	202		
				Union Colony Prep	193		
1A/2A San Juan (5)*		<u>Santa Fe (9) *</u>		2A So. Peaks (8)		1A/2A W. Slope (11)*	
Dolores	163	Crowley County	120	Buena Vista	299	Cedaredge	276
Ignacio	220	Fowler	112	Center	133	Grand Valley #	351
Mancos	138	Hoehne	117	Crested Butte	243	Hayden	109
Ridgway	107	John Mall	145	Del Norte	129	Meeker	197
Telluride	270	Las Animas	138	Monte Vista	270	Olathe	283
		Rocky Ford	212	Sanford ^	84	Plateau Valley	101
		Rye	216	Sargent	104	Rangely	125
		Swallows Charter	149	Trinidad	240	Soroco	104
		Swink	94			Vail Christian	139
						Vail Mountain	158
Union Pacific (4)*		West Central (2) *				West Grand	138
Burlington	203	Custer County	105				
Byers	157	South Park	126				
Limon	128						
Strasburg #	309						

GIRLS CLASS 2A (94-299) 77 Schools

*Teams in mixed classification leagues must win their league outright in order to earn an automatic berth to regionals.

**Teams who are independent will qualify solely based upon RPI

(# Placed down / * Placed up / ^ Requested to play up)

GIRLS CLASS 3A (300-629) 68 Schools

Confluence (8)*		Denver Prep (1)*		Frontier (12)*		Intermountain (5)*	
Aurora West	589	Kennedy #	926	Arrupe Jesuit	439	Alamosa #	598
DSST-Byers	585			Arvada #	768	Bayfield	372
DSST-College View	556			Bennett	360	Centauri	301
DSST-Conservatory	539	Foothills (1)*		Bruce Randolph	360	Montezuma-Cortez	623
DSST-GVR	529	Windsor Charter	302	DSST-Montview	577	Pagosa Springs	490
STEM Highlands Ranch	484			Englewood	554		
STRIVE-Smart	423			Fort Lupton #	682		
William Smith	372			Jefferson	420	Longs Peak (1)*	
				KIPP Collegiate	489	Northridge #	1157
				Middle Park	426		
				Pinnacle Charter	541		
				Sheridan	348		
<u>Metropolitan (11)</u>		Patriot (12)		<u>Tri-Peaks (8)*</u>		<u>3A W. Slope (9)</u>	
Academy, The	465	Brush	411	CS Christian ^	258	Aspen	554
Colorado Academy	412	Eaton	573	Florence	338	Basalt	501
Eagle Ridge Academy	522	Estes Park	350	James Irwin	441	Coal Ridge	563
Faith Christian	344	Frontier Academy	407	La Junta	427	Delta	601
Jefferson Academy	414	Liberty Common	354	Lamar	436	Gunnison	394
Kent Denver	481	Platte Valley	336	Manitou Springs	474	Moffat County	549
Peak to Peak	591	Res. Christian	303	Salida	368	North Fork	306
Prospect Ridge	404	Sterling	464	Vanguard *	271	Rifle #	773
SkyView Academy	328	Timnath	500			Roaring Fork	385
St. Mary's Academy	534	University	601				
Stargate School	425	Valley	547				
		Wellington	500				

*Teams in mixed classification leagues must win their league outright in order to earn an automatic berth to regionals. (# Placed down / * Placed up / ^ Requested to play up)

GIRLS CLASS 4A (630-1374) 75 Schools

Centennial (1)*		Colorado (5)		CS Metro No. (6)		CS Metro So. (6)*	
Mullen	882	Aurora Central #	2007	Classical Academy ^	596	Canon City	1012
		Adams City #	1721	Elizabeth	655	Coronado #	1385
		Gateway #	1479	Falcon	1240	Harrison	1075
		Skyview	939	Mitchell	1174	Mesa Ridge	1325
		Thornton #	1608	Sand Creek	1133	Palmer #	1622
				Sierra	848	Widefield	1255
Denver Prep (7)*		<u>4A Jeffco (10)</u>		Longs Peak (9)*		<u>NCAA (8)*</u>	
Abraham Lincoln	896	Alameda	692	Fort Morgan	938	Centaurus #	1453
Denver North	1150	Conifer	873	Frederick	1181	Greeley Central #	1532
Denver West	771	D'Evelyn	631	Mountain View	1165	Greeley West #	1666
G. Washington	1188	Evergreen	1096	Niwot	1177	Holy Family	676
Northfield	990	Golden	1372	Riverdale Ridge	1185	Longmont	1252
Regis Groff	1056	Green Mountain	1124	Roosevelt	1061	Mead	1147
Thomas Jefferson	1235	Littleton	1242	Severance	720	Silver Creek	1349
		Pomona	1317	Skyline #	1465	Windsor #	1377
		Standley Lake	1318	Thompson Valley	1085		
		Wheat Ridge	1179				
Patriot (2)*		Pikes Peak (5)*		South Central (5)*		Southwestern (4)*	
Berthoud	690	Cheyenne Mtn.	1286	Pueblo Centennial	994	Central GJ #	1639
Weld Central	695	Discovery Canyon	1158	Pueblo Central	800	Durango	1227
Weld Celitial	095	Lewis-Palmer	1132	Pueblo County	1109	Grand Junction #	1452
		Lutheran ^	598	Pueblo East	986	Montrose	1321
		Palmer Ridge	1218	Pueblo South	943	MONTOSE	1321
			1210		545		
Tri-Peaks (1) *		4A W. Slope (6)					
Woodland Park	685	Battle Mountain	955				
		Eagle Valley	944				
		Glenwood Springs	961				
		Palisade	1087		ł		
		Steamboat Springs	839				
		Summit	952		1		

*Teams in mixed classification leagues must win their league outright in order to earn an automatic berth to regionals. (# Placed down / * Placed up / ^ Requested to play up)

GIRLS CLASS 5A (1375-up) 58 Schools

Centennial (7)*		Continental (11)		<u>CSML (6)</u>		Denver Prep (7)*	
Arapahoe	2157	Castle View	2183	Doherty	1992	Denver East	2556
Cherokee Trail	2818	Chaparral	2193	Fountain-Ft. Carson	1829	Denver South	1636
Cherry Creek	3806	Douglas County	1808	Liberty	1656	Far Northeast	2946
Eaglecrest	3063	Heritage	1691	Pine Creek	1631	Hinkley	2079
Grandview	2947	Highlands Ranch	1680	Rampart	1620	Rangeview	2253
Overland	2379	Legend	2215	Vista Ridge	1603	Vista Peak	1407
Smoky Hill	2160	Mountain Vista	2381			Westminster	2406
		Ponderosa	1440				
		Regis Jesuit	1456				
		Rock Canyon	2310				
		ThunderRidge	2042				
Front Range (16)		<u>5A Jeffco (8)</u>		Pikes Peak (1)*		South Central (1)*	
Boulder	2153	Arvada West	1801	Air Academy	1398	Pueblo West	1394
Brighton	1816	Bear Creek	1514				
Broomfield	1559	Chatfield	1842			Southwestern (1)*	
Erie	1467	Columbine	1745			Fruita Monument	1796
Fairview	2131	Dakota Ridge	1447				
Fort Collins	1856	Lakewood	2046				
Fossil Ridge	2118	Ralston Valley	1843				
Horizon	2059	Valor Christian ^	1180				
Legacy	2445						
Loveland	1595						
Monarch	1664						
Mountain Range	1889						
Northglenn	2064						
Poudre	1827						
Prairie View	1771						
Rocky Mountain	2024						

*Teams in mixed classification leagues must win their league outright in order to earn an automatic berth to regionals. (# Placed down / * Placed up / ^ Requested to play up)

BOYS' CLASS 5A 53 Schools

Addenbrooke	142	James Irwin	404
Aurora West	395	KIPP Denver Collegiate	489
Bear Creek	1530	Legend	2211
Cherokee Trail	2844	Littleton Public Schools	5,090
Cherry Creek	3728	Lotus School of Ex	358
Cheyenne Mtn	1291	Mesa Ridge	1286
CO Springs School	99	Mountain View	1203
Coronado	1297	Mountain Vista	2332
CS Christian	279	Niwot	1177
D'Evelyn	607	Overland	2379
Denver Waldorf	69	Peak to Peak	593
Discovery Canyon	1149	Poudre School District	8,124
Doherty	1992	Pueblo South	1063
Douglas County	1863	Regis Jesuit	1466
DSST-Byers	399	Regis-Groff	845
DSST-College View	513	Rock Canyon	2266
DSST-Conservatory	551	Severance	720
Eaglecrest	3046	Stargate School	396
Eagle Ridge Academy	522	Thornton	1701
Faith Christian	352	ThunderRidge	2030
Ft. Lupton	662	Vail Christian	139
Ftn-Ft. Carson	1790	Valor Christian	1180
Gateway	1479	Vanguard	289
Grandview	2986	Vista Peak	1407
Greeley Central	1406	Windsor Charter	302
Highlands Ranch	1688	Westminster	2396
Hinkley	2138		

GIRLS & BOYS STATE TOURNAMENT TEAMS

- 1. 1A Girls Classification: Eight (8) regional winners will advance to state plus four (4) Wildcard teams. Wildcard teams will be selected after the completion of the regional tournaments. Teams will be selected based off of the CHSAA Selection & Seeding Index published the Monday after Regionals. Teams must have participated in regionals in order to be considered as a "wildcard team" to the state championship. Based off of the rankings, the wildcard teams will be the next four highest ranked teams that made it to regionals but did not win. Wildcard teams will be announced with the state pairings on the Monday before state. Wildcard teams will be seeded by the CHSAA Selection & Seeding Index published the Monday before Regionals.
- 2. 2A-5A Girls Classifications: Twelve (12) regional winners will advance to state.
- **3.** Boys Volleyball: Eight (8) regional winners will advance to state.

STATE VOLLEYBALL TOURNAMENT FORMAT

- 1. Double elimination bracket until the semifinals. Single elimination through the semis and finals.
- 2. Based on the state seeding criteria, 12 (Girls)/ 8 (Boys) teams will be seeded into the bracket. The top 4 teams will have a first round bye (girls only). Competition will begin on Thursday.
- 3. All matches will be three out of five sets to 25 points (no cap) with the deciding set to 15 points (no cap).
- 4. Court classification will be rotated each year (girls only).
- 5. A first and second place trophy will be awarded.

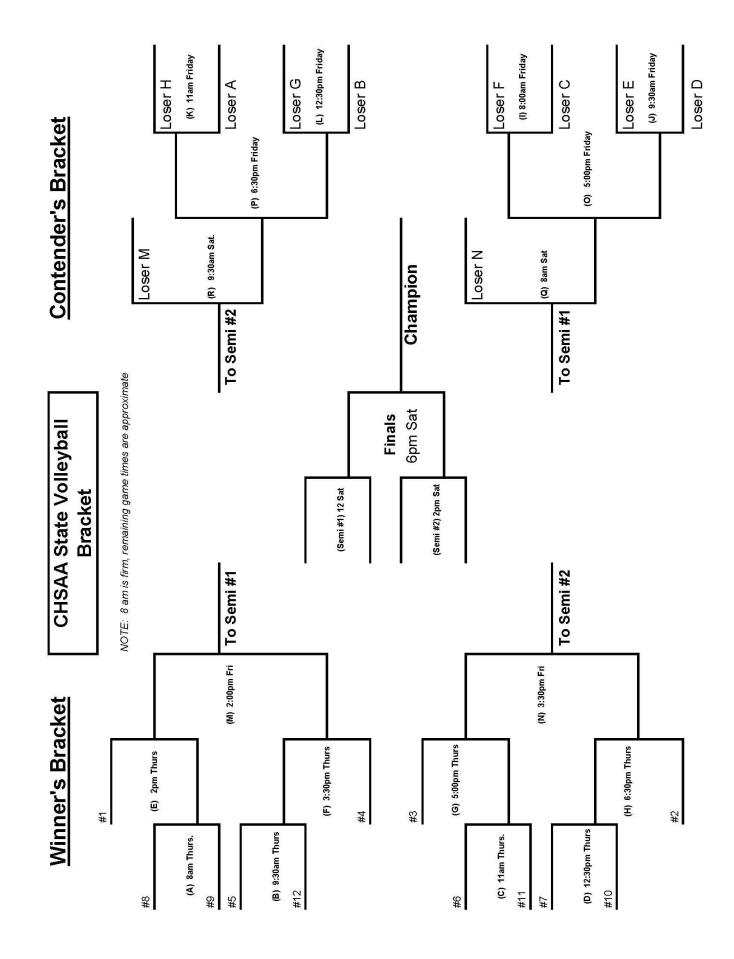
State Seeding/Pairing Criteria

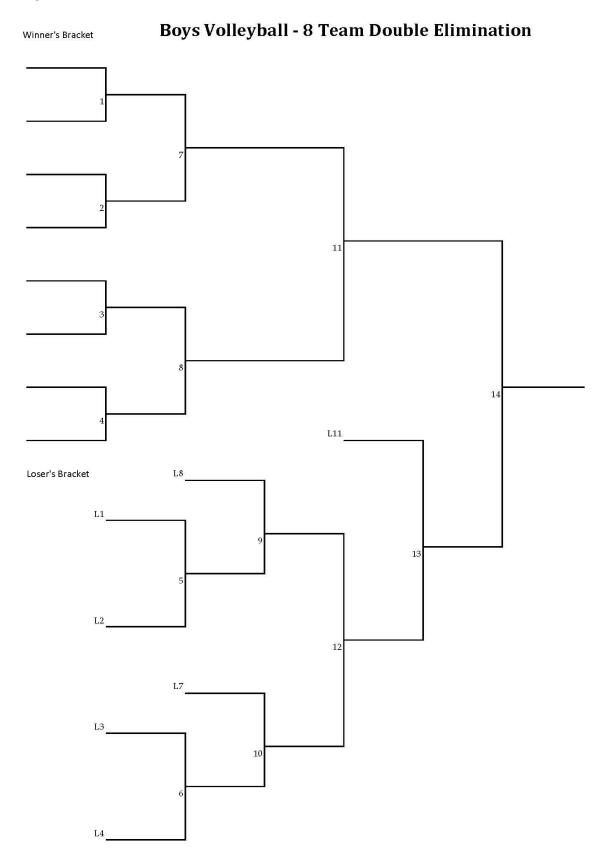
The CHSAA Selection & Seeding Index published the Monday *prior to* Regionals will be the only seeding consideration for State.

<u>GIRLS STATE SCHEDULE</u> (5-5 Warm-up for each match)

<u>Thursday</u>	Friday
8:00 Match A	8:00 Match I
9:30 Match B	9:30 Match J
11:00 Match C	11:00 Match K
12:30 Match D	12:30 Match L
2:00 Match E	2:00 Match M
3:30 Match F	3:30 Match N
5:00 Match G	5:00 Match O
6:30 Match H	6:30 Match P

Saturday 8:00 Match Q 9:30 Match R 12:00 Semi-Final #1 2:00 Semi-Final #2 6:00 Finals





BOYS STATE SCHEDULE (5-5-5- Warm-up for each match)

*times and order of matches TBD based upon location

<u>Thursday</u>	Friday	<u>Saturday</u>
Match 1	Match 7	Match 12
Match 2	Match 8	Match 11
Match 3	Match 9	Match 13
Match 4	Match 10	Finals
Match 5		

Match 6

VI. INFORMATIONAL ITEMS:

- A. All athletic directors are responsible for ensuring that their schedules are up to date and correct in MaxPreps prior to the deadline.
- B. In the event that two teams have the same *CHSAA Selection & Seeding Index ranking* in the final standings, the following tiebreakers shall be used (in order) to determine who makes it into Regionals:
 - 1. Head-to-head competition
 - 2. Who has the highest MaxPreps ranking
 - 3. Who has the highest CHSAA RPI ranking
 - 4. Coin flip
- C. It is strongly recommended that coaches be clear on the number of matches their team will play in a given tournament. This information must be included in the tournament contract and all volleyball tournaments must be sanctioned by the CHSAA office.
- D. It is strongly recommended that 2 out of 3 sets be played at all sub-varsity levels to enhance time management constraints. Further recommendations to shorten nights include:
 - Scheduling 2, 3 or 4-eam round robins on Saturdays when possible to lessen time for weeknight matches.
 - Monitoring warm-up time between matches.
 - Flipping coins before the first sub-varsity match for all matches that will be played that evening/day.
 - Use of multiple nets and/or gymnasiums where available.
- E.Regionals must be played Friday or Saturday. When mutual agreement cannot be reached for the Regionals Volleyball tournament, and travel distance for any team is 150 miles or greater, then the Regional tournament will be played on Saturday. A Friday Regional tournament will only be considered a reasonable option if travel distance is under 150 miles for all teams involved.
 - a. NEW: CHSAA, CVOA, and host schools will prioritize schools traveling great distances when assigning officials. Best practice to accommodate our limited

officials is for leagues to work together to split regional dates between Friday and Saturday.

- F. It is recommended that site directors & regional tournaments build in a minimum 30-minute rest period for teams having played back-to-back matches prior to a subsequent match.
- G. Line judges will use flags at the State Tournament. Regional site directors should use flags.
- H. In the case of inclement weather, the tournament director, in conjunction with the CHSAA office may obtain permission to not play matches that appear to have no bearing on the result.
- I. The official game ball of the CHSAA is the Wilson K1 Gold Red/White/Navy color
- J. State Association Adoption of NF Playing Rules:
 - 1. 1-2, note 2 Modification of match format is permitted for other than dual varsity matches.
 - 2. 9-1-2 Modification of benches. Teams will not change bench during play unless there is a distinct advantage/disadvantage on one side.

VII. COMMITTEE MEMBERS:

Matt Heckel, Dakota Ridge, Chairperson; Tanya Bond, Eaglecrest; Jenny Smock, Caliche; Marcie Ham, Bayfield; Cole Larsen, Sanford; Troy Baker, Buena Vista; Paul Cain, District 51; Joe DeAngelis, Hoehne; Rod Graham, De Beque; Lauren Anderson, Mountain View.

CHSAA LEGISLATIVE COUNCIL COMMITTEE REPORT FORM 2021-2022

WRESTLING COMMITTEE

Chair: Travis Stinar

CR <u>32</u> Report No.

I. MAJOR CHANGES FROM LAST YEAR'S REPORT:

- A. Girls Wrestling moves to four regions
- B. Move to 14 updated NFHS weight classes in boys and girls
 - a. Boys weights will now be:
 - i. <u>106 lbs., 113 lbs., 120 lbs., 126 lbs., 132 lbs. 138 lbs., 144 lbs., 150 lbs., 157 lbs., 165 lbs., 175 lbs., 190 lbs., 215 lbs., 285 lbs.</u>
 - b. Girls weights will now be:
 - i. <u>100 lbs., 105 lbs., 110 lbs., 115 lbs., 120 lbs., 125 lbs., 130 lbs., 135 lbs., 140 lbs., 145 lbs., 155 lbs., 170 lbs., 190 lbs., 235 lbs.</u>
- C. Adjust State Seeding Criteria
 - a. State seeding criteria for boys and girls will now be:
 - i. Returning State Points (3 year cumulative)
 - ii. Regional Champions
 - iii. Winning %
 - iv. Total Number of Wins
 - v. Head to Head
 - Head to head will be done after seeds are set 1-16 following the regional model of starting at the top, one seed movement at a time. Coaches will have to manually enter head to head information once the seeding is done as is done at regionals.
- D. Committee would like to see season competition days changed to 12 days of tournaments and 10 days of duals.

II. <u>RATIONALE:</u>

- A. With additional weight classes, there are enough teams/wrestlers to warrant the additional regional.
- B. NFHS mandated selection one of three weight class options by July 2023. No harm in making the selection early as allowed per NFHS. Creates equity between boys and girls wrestling with regards to number of weight classes.
- C. Provides for a truer seeding of the state bracket. The data is readily available to seed 1-16 on the bracket instead of relying solely on regional champions' returning points and/or winning percentage to build the bracket.
- D. There is an open weekend in the season currently with the 10/10 set up. If teams wish to attend two day tournaments each weekend of the season, this would allow for that to happen.

III. FINANCIAL IMPACT:

- A. More officials needed, one more facility needed to host, and potential travel costs.
- B. None other than 4 additional girls may attend tournaments.
- C. None.
- D. Potential for move travel if teams elect to attend tournaments each weekend.

IV. INFORMATIONAL ITEMS:

- A. Feasibility studies concerning financial obligations to continue to host state in the current format and at Ball Arena needs to be conducted and discussed at length.
- B. 4A and 5A regionals must have a west slope host onces every other cycle.
- C. Need for more teams to purchase female singlets. Compliance with NFHS uniform regulations on the female side remains problematic.

V. QUALIFYING FORMAT AND LEAGUE ASSIGNMENT BY CLASS

Girls

Metro		South		North		West	
Pomona	21	Vista Ridge	19.5	Chatfield	17	Discovery Canyon	16
Soroco	12.5	Poudre	14	Eaglecrest	16	Loveland	16
Calhan	11	Ft Lupton	11	Doherty	10.5	Alamosa	10
Far Northeast	8	Mesa Ridge	9	Bennett	9.5	Junction	10
Arapahoe *		Coronado *		Broomfield *		Battle Mtn *	
Arvada		FFC		Brush		Bayfield	
Aurora Central		La Junta		Legacy		Dolores	
Denver East		Lamar		Mead		Durango	
Denver North		Lewis Palmer		Northridge		Golden	
Denver South		Manitou Springs		Platte Valley		Gunnison	
Douglas County		Palmer Ridge		Riverdale Ridge		Ignacio	
Evergreen		Pueblo		Severance		Middle Park	
Jefferson		Sierra		Skyview		North Fork	
Mountain Vista		Stratton		Vista Peak		Olathe	
Overland		Widefield		Westminster		Steamboat	
Regis		Woodland Park		Yuma		West Grand	

2A

Region 1		Region 2		Region 3		Region 4	
Wray	53	Meeker	43.5	Rocky Ford	31	Cedaredge	30.5
Dolores Huerta	23	Mancos	22	Fowler	24	Centauri	29
Buena Vista	22	Hayden	18	Crowley County	20	Wiggins	19.5
Byers	14.5	North Fork	14	Center *	14.5	Highland	15.5
Akron *		Dolores		Colo D&B		Baca County	
Burlington		Dove Creek		Custer County		Calhan *	
Clear Creek		Hayden *		Del Norte		County Line	
Dayspring Christian		Ignacio		Hanover		Ellicott	
Gilpin County		North Park		Holly		Golden View Classical	
Holyoke		Norwood		John Mall		Kiowa	
Limon		Nucla		Lotus		La Veta	
Loveland Classical		Olathe		Monte Vista		Las Animas	
Lyons		Platte Canyon		Mountain Valley		Miami-Yoder	
Merino		Rangely		Sanford		Peyton	
Sedgwick/Fleming		Soroco		Sargent		Rye	
Stratton		West Grand		Sierra/Centennial		Simla	
Yuma				Trinidad		Swink	

3A

North		West		Metro		South	
Eaton	29.5	Gunnison	27.5	Severance	25.5	Brush	24.5
Valley	20	Alamosa	21.5	Fort Lupton	21.5	Mullen	23.5
Holy Family	19.5	Moffat County	18	Strasburg	15.5	Jefferson	15
Berthoud	12	La Junta	12.5	University	13	Platte Valley	13
Conifer *		Basalt *		Abraham Lincoln *		Classical Academy *	
Englewood		Bayfield		Alameda		CO Springs Christian	
Estes Park		Coal Ridge		Arvada		Florence	
Middle Park		Cortez		Bennett		James Irwin	
Res. Christian		Delta		Denver West		Lamar	
Sheridan		Grand Valley		Elizabeth		Lutheran	
Skyview		Pagosa Springs		Faith Christian		Manitou Springs	
Sterling		Rifle		Fort Morgan		Pueblo Central	
Weld Central		Salida		JF Kennedy		Sierra	
		Steamboat Springs		Summit		Woodland Park	

4A

South		Metro		West		North	
Pueblo East	45	Mesa Ridge	40	Pueblo County	26.5	Windsor	23.5
Riverdale Ridge	17	Erie	18.5	Roosevelt	19.5	Thompson Valley	22
Mead	16.5	Palisade	16.5	Montrose	15	Skyline	13.5
Broomfield	11.5	Palmer Ridge	12	Falcon	13	Lewis Palmer	13.5
Air Academy *		Aurora Central *		Battle Mountain		Frederick *	
Canon City		Bear Creek		Durango *		Greeley Central	
Cheyenne Mtn		Denver North		Eagle Valley		Greeley West	
Coronado		Denver South		Glenwood Springs		Longmont	
Discovery Canyon		Evergreen		Golden		Loveland	
Harrison		Gateway		Pueblo Centennial		Mountain View	
Liberty		George Washington		Pueblo South		Niwot	
Mitchell		Littleton		Pueblo West		Northridge	
Palmer		Standley Lake		Vista Ridge		Silver Creek	
Sand Creek		Thomas Jefferson		Wheat Ridge		Westminster	
Widefield		Vista Peak					

Region 1		Region 2		Region 3		Region 4	
Ponderosa	56	Pomona	51.5	Adams City	30.5	Brighton	28.5
Chaparral	19.5	Fruita Monument	22	Monarch	23.5	Pine Creek*	26.5
Poudre	19.5	GJ Central	15.5	Regis Jesuit	14.5	Prairie View	13.5
Ralston Valley	10.5	Lakewood*	12	Grandview	12	Eaglecrest	13
Columbine	10	Cherokee Trail	9.5	Northglenn	8.5	Fountain-Ft Carson	8
Rocky Mountain	6.5	Mountain Vista	6.5	Legend	6.5	ThunderRidge	8
Valor*	6.5	Grand Junction	5.5	Boulder*	5	Chatfield	5
Fairview	4	Douglas County	4	Arvada West	4	Legacy	4.5
Castle View	3.5	Cherry Creek	3.5	Fort Collins	3.5	Fossil Ridge	3.5
Arapahoe	2.5	Smoky Hill	3	Mountain Range	3	Rock Canyon	3.5
Denver East	2.5	Centaurus	2	Rampart	2	Overland	1.5
Heritage	0.5	Thornton	1	Horizon	1	Doherty	1
Highlands Ranch	0.5	Rangeview	0.5	Far Notheast	0	Hinkley	0

VI. <u>COMMITTEE MEMBERS</u>:

Travis Stinar, Platte Valley, Chair (2023-1st term) Lamont Adair, Eaglecrest (2022) Susan Gerhart, Skyview (2022) Jon Hoerl, Durango (2023) Matt Brown, Wray (2023) Blue Anderson, Air Academy (2023) Pat DeCamillis, Silver Creek (2023) Jeff Buck, Cherokee Trail (2024) Sandra George, Chatfield (2024) Tom LaFramboise, Eagle Valley (2024) Rick Jacoby, Bennett (2024) CJ Cannell, Cedaredge (2024)

5A